

JOB NO.: TCS00864/16

CEDD SERVICE CONTRACT NO. NTE/07/2016
ENVIRONMENTAL TEAM FOR DEVELOPMENT OF
ANDERSON ROAD QUARRY SITE – SITE FORMATION
AND ASSOCIATED INFRASTRUCTURE WORKS

MONTHLY ENVIRONMENTAL MONITORING AND AUDIT REPORT (OCTOBER 2021)

PREPARED FOR
CIVIL ENGINEERING AND DEVELOPMENT DEPARTMENT
(CEDD)

Date Reference No. Prepared By Certified By

16 November 2021 TCS00864/16/600/R0506v1

Nicola Hon (Environmental Consultant) Tam Tak Wing (Environmental Team Leader)

Version	Date	Remarks
1	16 November 2021	First Submission



Civil Engineering and Development Department

Your reference:

East Development Office

8/F, South Tower, West Kowloon Government Offices

Our reference: HKCEDD10/50/107659

11 Hoi Ting Road

Date:

17 November 2021

Yau Ma Tei

Kowloon

Attention: Mr Lam Sai Wing, Sam

BY POST

Dear Sirs

Agreement No.: NTE 08/2016

Independent Environmental Checker for Development of Anderson Road Quarry Site

- Site Formation and Associated Infrastructure Works

Monthly Environmental Monitoring and Audit Report (October 2021)

We refer to the email of 16 November 2021 from Action-United Environmental Services and Consulting attaching a Monthly Environmental Monitoring and Audit Report (October 2021) for the captioned project.

We have no further comment and hereby verify the captioned report.

Should you have any queries, please do not hesitate to contact the undersigned or our Mr Frankie Yuen on 2618 2831.

Yours faithfully

ANEWR CONSULTING LIMITED

James Choi

Independent Environmental Checker

CPSJ/LCCR/YCFF/lsmt

cc CEDD – Mr Ryan Chi (email: rcychi@cedd.gov.hk)

CEDD - Mr Ken Wong (email: heilongwong@cedd.gov.hk)

AECOM - Mr Tommy Li (email: c1-srec2@arqaecom.com)

AECOM - Mr Bill C P Hon (email: c2-srec3@arqaecom.com)

AECOM - Mr Brad C W Chan (email: c3-srec4@arqaecom.com)

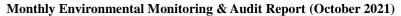
AUES - Mr T W Tam (email: twtam@fordbusiness.com)

ANewR Consulting Limited

Unit 517, 5/F, Tower A, Regent Centre 63 Wo Yi Hop Road, Kwai Chung, Hong Kong Tel: (852) 2618 2831 Fax: (852) 3007 8648

Email: info@anewr.com Web: www.anewr.com







EXECUTIVE SUMMARY

- ES01 Action-United Environmental Services & Consulting (AUES) has been awarded the Civil Engineering and Development Department (CEDD) Service Contract No. NTE/07/2016 Environmental Team for Development of Anderson Road Quarry Site Site Formation and Associated Infrastructure Works (hereinafter called "the Service Contract") on 15 December 2016. The commencement date of the Service Contract is from December 2016 and the Contract Period is 70 months.
- ES02 The Services under the Service Contract is to provide environmental monitoring and audit (EM&A) services for the Works Contracts pursuant to the requirement of Environmental Team (ET) under the EM&A manual to ensure that the environmental performance of the Works Contracts comply with the requirement specified in the EM&A Manual and EIA Report of Development of Anderson Road Quarry and other relevant statutory requirements.
- ES03 To facilitate the project management and implementation, the Service Contract has been divided to three CEDD contracts including Contract NE/2016/01 (Contract 1), Contract NE/2016/05 (Contract 2) and Contract NE/2017/03 (Contract 3). As advised by the Resident Engineer (RE), the commencement date of Contract 1 was 21 December 2016 and the major construction works has been commenced on 12 April 2017. The commencement date of Contract 2 was 31 March 2017 and the major construction activities have been commenced on 2 May 2017. Furthermore, Contract 3 was commenced on 31 May 2018 and the major construction activities works was commenced in November 2018. The EM&A programme under the Project was commenced on 12 April 2017 pursuant to the requirement under the EM&A manual. In addition, variation order for extend service scope to E5, E6, E7 and C10 under Contract ED/2019/02 (Contract 5) was issued by AECOM. The commencement date of Contract 5 was on 30 March 2021. Moreover, variation order for extend service under Contract ED/2020/02 (Contract 4) was issued by AECOM. The commencement date of Contract 4 was on 27 September 2021.
- ES04 This is the 55th monthly EM&A report presenting the monitoring results and inspection findings for the period from 1 to 31 October 2021 (hereinafter 'the Reporting Period').

ENVIRONMENTAL MONITORING AND AUDIT ACTIVITIES

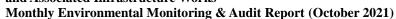
ES05 Environmental monitoring activities under the EM&A programme in the Reporting Period are summarized in the following table.

Environmental	Environmental Monitoring	Reporting Period		
Aspect	Parameters / Inspection	Number of Active Monitoring Locations	Total Occasions	
Air Ouglity	1-hour TSP	6	90	
Air Quality	24-hour TSP	4	24	
Construction Noise	$\begin{array}{ccc} L_{eq(30min)} & Daytime & for & Contract \\ NE/2016/01 & & \end{array}$	7	28	
Construction Noise	L _{eq(30min)} Daytime for Contract NE/2017/03	3	12	

BREACH OF ACTION AND LIMIT (A/L) LEVELS

ES06 No exceedance of air quality was recorded in the Reporting Period. For construction noise monitoring, no Limit Level exceedance was recorded and no noise complaint (which triggered Action Level) was received in the reporting period. The environmental exceedance, NOE issued and investigation of exceedance are summarized in the following table.

Envisonmental	Monitoring	Action	I imit	Event & Action			
Environmental Aspect		Action Level	Lovel		Investigation	Corrective Actions	
A in Ovolity	1-hour TSP	0	0	0	NA	NA	
Air Quality	24-hour TSP	0	0	0	NA	NA	





Envisanmental	Monitoring	Action	I imit	Event & Action			
Environmental Aspect	Monitoring Parameters	Action Level	Limit	NOE Issued	Investigation	Corrective Actions	
Construction Noise	L _{eq(30min)} Daytime	0	0	0	NA	NA	

ENVIRONMENTAL COMPLAINT

ES07 In the reporting period, no environmental complaint was received.

NOTIFICATION OF SUMMONS AND SUCCESSFUL PROSECUTIONS

ES08 No environmental summons or successful prosecutions for the Project were recorded in the Reporting Period.

REPORTING CHANGE

ES09 There is no reporting change in the Reporting Period.

SITE INSPECTION

- ES10 In this Reporting Period, joint site inspections to evaluate the site environmental performance for *Contract 1* were carried out by the RE, ET and Contractor on 7, 12, 19 and 26 October 2021 in which IEC joined the site inspection with SSEMC on 7 October 2021. No non-compliance was noted during the site inspection.
- ES11 In this Reporting Period, joint site inspections to evaluate the site environmental performance for *Contract 2* were carried out by the RE, ET and Contractor on 6, 12, 20 and 27 October 2021 in which IEC joined the site inspection on 20 October 2021. No non-compliance was noted during the site inspection.
- ES12 In this Reporting Period, joint site inspections to evaluate the site environmental performance for *Contract 3* were carried out by the RE, ET and Contractor on 15, 22 and 29 October 2021 in which IEC joined the site inspection with SSEMC on 15 October 2021. No non-compliance was noted during the site inspection.
- ES13 In this Reporting Period, joint site inspections to evaluate the site environmental performance for *Contract 4* were carried out by the RE, ET and Contractor on 6, 15, 20 and 27 October 2021 in which IEC joined the site inspection with SSEMC on 27 October 2021. No non-compliance was noted during the site inspection.
- ES14 In this Reporting Period, joint site inspections to evaluate the site environmental performance for *Contract 5* were carried out by the RE, ET and Contractor on 7, 15, 21 and 25 October 2021 in which IEC joined the site inspection with SSEMC on 25 October 2021. No non-compliance was noted during the site inspection.

FUTURE KEY ISSUES

- ES15 During dry season, the Contractors should fully implement air quality mitigation measures to reduce construction dust emission as far as practicable. Furthermore, since construction site is highly visible to the resident at nearby estates, noise mitigation measures such as using of quiet plants should be implemented in accordance with the EM&A requirement.
- ES16 Since construction site is highly visible to the resident at nearby estates, the Contractors should pay special attention on potential environmental impact generated by the site activities and adhere implement adequate air quality and noise mitigation measures as far as practicable to reduce the impact to the public.

CEDD Contract No. NTE/07/2016

 $\label{lem:condition} \textbf{Environmental Team for Development of Anderson Road Quarry Site-Site Formation and Associated Infrastructure Works}$



Monthly Environmental Monitoring & Audit Report (October 2021)

- ES17 Construction noise is one of the key environmental issues during construction work of the Project. Noise mitigation measures such as using quiet plants and noise barriers shall be implemented where practicable according to the EM&A manual.
- ES18 In addition, the Contractors should ensure all effluent discharge shall be fulfilled the Technical Memorandum of Effluent Discharged into Drainage and Sewerage Systems, inland and Coastal Waters criteria or relevant discharge license requirement.



Table of Contents

1.	INTRODUCTION	1
	1.1 PROJECT BACKGROUND 1.2 REPORT STRUCTURE	1 1
2.	PROJECT ORGANIZATION AND CONSTRUCTION PROGRESS	3
	2.1 CONSTRUCTION CONTRACT PACKAGING	3
	2.2 PROJECT ORGANIZATION	4
	2.3 CONSTRUCTION PROGRESS	4
3.	SUMMARY OF IMPACT MONITORING REQUIREMENTS	12
	3.1 General	12
	3.2 MONITORING PARAMETERS	12
	3.3 MONITORING LOCATIONS	12
	3.4 MONITORING FREQUENCY AND PERIOD	14
	3.5 MONITORING EQUIPMENT	15
	3.6 MONITORING METHODOLOGY	15
	3.7 DERIVATION OF ACTION/LIMIT (A/L) LEVELS	17
	3.8 DATA MANAGEMENT AND DATA QA/QC CONTROL	18
4.	AIR QUALITY MONITORING	20
	4.1 GENERAL	20
	4.2 RESULTS OF AIR QUALITY MONITORING	20
5.	CONSTRUCTION NOISE MONITORING	22
	5.1 GENERAL	22
	5.2 Noise Monitoring Results in Reporting Month	22
6.	WASTE MANAGEMENT	24
	6.1 GENERAL WASTE MANAGEMENT	24
	6.2 RECORDS OF WASTE QUANTITIES	24
7.	SITE INSPECTION	26
	7.1 REQUIREMENTS	26
	7.2 FINDINGS / DEFICIENCIES DURING THE REPORTING MONTH	26
8.	ENVIRONMENTAL COMPLAINT AND NON-COMPLIANCE	29
	8.1 Environmental Complaint, Summons and Prosecution	29
9.	IMPLEMENTATION STATUS OF MITIGATION MEASURES	31
	9.1 GENERAL REQUIREMENTS	31
	9.2 TENTATIVE CONSTRUCTION ACTIVITIES IN THE COMING MONTH	31
	9.3 KEY ISSUES FOR THE COMING MONTH	34
10.	CONCLUSIONS AND RECOMMENDATIONS	35
	10.1 CONCLUSIONS	35
	10.2 RECOMMENDATIONS	35





LIST OF TABLES

TABLE 2-1	STATUS OF ENVIRONMENTAL LICENSES AND PERMITS OF THE CONTRACT 1
TABLE 2-2	STATUS OF ENVIRONMENTAL LICENSES AND PERMITS OF THE CONTRACT 2
TABLE 2-3	STATUS OF ENVIRONMENTAL LICENSES AND PERMITS OF THE CONTRACT 3
TABLE 2-4	STATUS OF ENVIRONMENTAL LICENSES AND PERMITS OF THE CONTRACT 4
TABLE 2-5	STATUS OF ENVIRONMENTAL LICENSES AND PERMITS OF THE CONTRACT 5
TABLE 3-1	SUMMARY OF EM&A REQUIREMENTS
TABLE 3-2	IMPACT MONITORING STATIONS - AIR QUALITY
TABLE 3-3	IMPACT MONITORING STATIONS - CONSTRUCTION NOISE
TABLE 3-4	ADDITIONAL IMPACT MONITORING STATIONS – CONSTRUCTION NOISE
TABLE 3-5	AIR QUALITY MONITORING EQUIPMENT
TABLE 3-6	CONSTRUCTION NOISE MONITORING EQUIPMENT
TABLE 3-7	ACTION AND LIMIT LEVELS FOR AIR QUALITY MONITORING
TABLE 3-8	ACTION AND LIMIT LEVELS FOR CONSTRUCTION NOISE
TABLE 4-1	SUMMARY OF 24-HOUR AND 1-HOUR TSP MONITORING RESULTS (AMS-1)
TABLE 4-2	SUMMARY OF 24-HOUR AND 1-HOUR TSP MONITORING RESULTS (AMS-2)
TABLE 4-3	SUMMARY OF 24-HOUR AND 1-HOUR TSP MONITORING RESULTS (AMS-3)
TABLE 4-4	SUMMARY OF 24-HOUR AND 1-HOUR TSP MONITORING RESULTS (AMS-5)
TABLE 4-5	SUMMARY OF 24-HOUR AND 1-HOUR TSP MONITORING RESULTS (AMS-6)
TABLE 4-6	SUMMARY OF 24-HOUR AND 1-HOUR TSP MONITORING RESULTS (AMS-7)
TABLE 5-1	SUMMARY OF CONSTRUCTION NOISE MONITORING RESULTS
TABLE 5-1a	SUMMARY OF CONSTRUCTION NOISE MONITORING RESULTS
TABLE 5-2	SUMMARY OF CONSTRUCTION NOISE MONITORING RESULTS
TABLE 6-1	SUMMARY OF QUANTITIES OF INERT C&D MATERIALS
TABLE 6-2	SUMMARY OF QUANTITIES OF C&D WASTES
TABLE 7-1	SITE OBSERVATIONS OF CONTRACT 1
TABLE 7-2	SITE OBSERVATIONS OF CONTRACT 2
TABLE 7-3	SITE OBSERVATIONS OF CONTRACT 3
TABLE 7-4	SITE OBSERVATIONS OF CONTRACT 4
TABLE 7-5	SITE OBSERVATIONS OF CONTRACT 5
TABLE 8-1	STATISTICAL SUMMARY OF ENVIRONMENTAL COMPLAINTS
TABLE 8-2	STATISTICAL SUMMARY OF ENVIRONMENTAL SUMMONS
TABLE 8-3	STATISTICAL SUMMARY OF ENVIRONMENTAL PROSECUTION
TABLE 9-1	ENVIRONMENTAL MITIGATION MEASURES

LIST OF APPENDICES

APPENDIX A	LAYOUT PLAN OF THE PROJECT
APPENDIX B	PROJECT ORGANIZATION STRUCTURE
APPENDIX C	THREE-MONTHS ROLLING CONSTRUCTION PROGRAMME
APPENDIX D	MONITORING LOCATIONS FOR IMPACT MONITORING
APPENDIX E	CALIBRATION CERTIFICATE OF MONITORING EQUIPMENT AND HOKLAS-ACCREDITATION CERTIFICATE OF THE TESTING LABORATORY
APPENDIX F	EVENT AND ACTION PLAN
APPENDIX G	IMPACT MONITORING SCHEDULE
APPENDIX H	DATABASE OF MONITORING RESULT
APPENDIX I	GRAPHICAL PLOTS FOR MONITORING RESULT

CEDD Contract No. NTE/07/2016

$\label{lem:condition} \textbf{Environmental Team for Development of Anderson Road Quarry Site-Site Formation and Associated Infrastructure Works}$



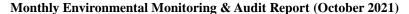
Monthly Environmental Monitoring & Audit Report (October 2021)

APPENDIX J	METEOROLOGICAL DAT	Ά
APPENDIX K	WASTE FLOW TABLE	
_		_

APPENDIX L IMPLEMENTATION SCHEDULE FOR ENVIRONMENTAL MITIGATION MEASURES

APPENDIX M COMPLAINT LOG

APPENDIX N IMPLEMENTATION STATUS FOR WATER QUALITY MITIGATION MEASURES





INTRODUCTION

1.1 PROJECT BACKGROUND

- 1.1.1 Action-United Environmental Services & Consulting (hereinafter referred as "AUES") has been awarded the CEDD Service Contract No. NTE/07/2016 Environmental Team for Development of Anderson Road Quarry Site Site Formation and Associated Infrastructure Works (hereinafter called "the Service Contract") on 15 December 2016. The commencement date of the Service Contract was December 2016 and the Contract Period is 70 months.
- 1.1.2 The Services under the Service Contract is to provide environmental monitoring and audit (EM&A) services for the Works Contracts pursuant to the requirement of Environmental Team (ET) under the EM&A manual to ensure that the environmental performance of the Works Contracts comply with the requirement specified in the EM&A Manual and Environmental Impact Assessment (EIA) Report of Development of Anderson Road Quarry and other relevant statutory requirements.
- 1.1.3 Development of Anderson Road Quarry is to provide land and the associated infrastructures for the proposed land used at the existing Anderson Road Quarry Site at the North-eastern of East Kowloon according to the final Recommended Outline Development Plan (hereinafter named as the Project Works).
- 1.1.4 To facilitate the project management and implementation, the Service Contract has been divided to three CEDD contracts including Contract NE/2016/01 (Contract 1), Contract NE/2016/05 (Contract 2) and Contract NE/2017/03 (Contract 3). As advised by the Resident Engineer (RE), the commencement date of Contract 1 was 21 December 2016 and the major construction works has been commenced on 12 April 2017. The commencement date of Contract 2 was 31 March 2017 and the major construction activities have been commenced on 2 May 2017. Furthermore, Contract 3 was commenced on 31 May 2018 and the major construction activities works was commenced in November 2018. The EM&A programme under the Project was commenced on 12 April 2017 pursuant to the requirement under the EM&A manual. In addition, variation order for extend service scope to E5, E6, E7 and C10 under Contract ED/2019/02 (Contract 5) was issued by AECOM. The commencement date of Contract 5 was on 30 March 2021. Moreover, variation order for extend service under Contract ED/2020/02 (Contract 4) was issued by AECOM. The commencement date of Contract 4 was on 27 September 2021.
- 1.1.5 According to the Approved EM&A Manual, air quality and noise monitoring are required to be monitored during the construction phase of the Project. As part of the EM&A program, baseline monitoring is required to determine the ambient environmental conditions. Baseline monitoring including air quality and noise conducted between *January* and *April 2019* at all designated monitoring locations were before construction work commencement. Furthermore, the Baseline Monitoring Report which verified by the Independent Environmental Checker (hereinafter referred as "the IEC") has been submitted to Environmental Protection Department (EPD) on *9 May 2017* for endorsement.
- 1.1.6 This is the 55th monthly EM&A report presenting the monitoring results and inspection findings for the period from 1 to 31 October 2021 (hereinafter referred as "Reporting Period").

1.2 1.2 REPORT STRUCTURE

1.2.1 The monthly EM&A Report is structured into the following sections:-

Section 1 Introduction

Section 2 Project Organization and Construction Progress

Section 3 Summary of Impact Monitoring Requirements

Section 4 Air Quality Monitoring

Section 5 Construction Noise Monitoring

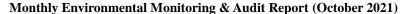
CEDD Contract No. NTE/07/2016

 $\label{lem:condition} \textbf{Environmental Team for Development of Anderson Road Quarry Site-Site Formation and Associated Infrastructure Works}$



Monthly Environmental Monitoring & Audit Report (October 2021)

Section 6	Waste Management
Section 7	Site Inspections
Section 8	Environmental Complaints and Non-Compliance
Section 9	Implementation Status of Mitigation Measures
Section 10	Conclusions and Recommendations





2. PROJECT ORGANIZATION AND CONSTRUCTION PROGRESS

2.1 CONSTRUCTION CONTRACT PACKAGING

2.1.1 To facilitate the project management and implementation, the Project was divided by 5 works contracts as described in following. The details of each contract are summarized below and the delineation of each contract is shown in *Appendix A*.

Contract 1 (Contract No. NE/2016/01)

- 2.1.2 Commencement date of Contract 1 was in late December 2016 and the major scope of work of Contract 1 is listed below:
 - Formation of about 40 hectares (ha) of land platforms at the ARQ site and the associated geotechnical works;
 - Road works including construction of approximately 3-kilometer long vehicular roads, footpaths, cycle tracks, an approximately 130-meter long underpass at the southern end an a public transport terminus at the northern end at the ARQ site;
 - Provision of and improvement to water supply, drainage and sewerage systems as well as landscaping works; and
 - Construction of proposed subway structures and lift tower structures of pedestrian connectivity facilities.

Contract 2 (Contract No. NE/2016/05)

- 2.1.3 Commencement date of Contract 2 was 31 March 2017 and the major Scope of Work of the Contract 2 is listed below:
 - (i) Construction of the following pedestrian connectivity facilities with covered elevated walkways, covered at grad walkways, escalators, life towers with associate staircase and lifts:-
 - (a) Linking Hiu Kwong street with Hiu Ming Street (E1)
 - (b) Linking the proposed "Footbridge Link at Sau Ming Road" with Hiu Ming Street (E2, C1 and E3)
 - (c) Linking the proposed bus-to-bus interchange at Tseung Kwan O Tunnel Toll Plaza with Lin Tak Road (E12)
 - (ii) Construction of bus-to-bus interchange (BBI) at Tseung Kwan O Tunnel Toll Plaza;
 - (iii) Associated landscape works;
 - (iv) Construction of green routes connecting to Jordan Valley Park and Choi Wing Road; and
 - (v) Slope improvement works in the vicinity of Po Lam Road South and other associated works.

Contract 3 (Contract No. NE/2017/03)

- 2.1.4 The commencement date of Contract 3 is on 31 May 2018 and the major Scope of Work of the Contract 3 is listed below:
 - (i) Site formation and road works in the following sections:-
 - (a) at junction of Clear Water Bay Road (CWBR) and On Sau Road constructed under the Development at Anderson Road (DAR) project including the provision of U-turn facility and noise mitigation measures (RIW1);
 - (b) at New Clear Water Bay Road (NCWBR) near Shun Lee Tsuen Road including the road widening works at NCWBR, modification of existing subway structure and provision of noise mitigation measures (RIW2); and
 - (c) at the junction of Lin Tak Road and Sau Mau Ping Road, construction of flyover above Tseung Kwan O Road, provision of loading and unloading bays along Lin Tak Road and noise mitigation measures (RIW3).
 - (ii) construction of the following pedestrian connectivity facilities with covered elevated walkways, escalators and lift towers with associated staircases and lifts:-



AUES

- Monthly Environmental Monitoring & Audit Report (October 2021)
 - (a) linking Anderson Road Quarry site with the DAR Site (except the works covered under Contract 1) (System A and System B);
 - (b) linking Hiu Ming Street with Hiu Yuk Path (E8); and
 - (c) linking the proposed bus-bus interchange at Tseung Kwan O Tunnel Toll Plaza with Sau Mau Ping Road (E11).
 - (iii) Associated landscape works.

Contract 4 (Contract No. ED/2020/02)

- 2.1.5 The commencement date of Contract 4 is on 27 September 2021 and the major Scope of Work of the Contract 4 is listed below:
 - Construction of hard landscaping and other ancillary works (e.g. paver footpath, planter walls, benches, lighting etc.);
 - Construction of soft landscaping works;
 - Lighting, irrigation, electrical and mechanical engineering works within the landscaping area;
 - Construction of landscape deck; and
 - Electrical and mechanical works for underground water treatment facilities and pumping system for Regional Open Space and Artificial Flood Attenuation Lake.

Contract 5 (Contract No. ED/2019/02)

- 2.1.6 The commencement date of Contract 5 is on 30 March 2021 and the major Scope of Work of the Contract 5 is listed below:
 - Construction of two-way escalator link between Sau Mau Ping Road and the existing footbridge to Po Tat Estate;
 - Construction of two-way escalator link between Sau Mau Ping South Estate and the existing footbridge to Sau Mau Ping Road;
 - Construction of footbridge, 3m, clear width, with and about 20m high lift tower between Hiu Kwong Street and the podium of Sau Ming House, Sau Mau Ping Estate;
 - Construction of footbridge, 3m clear width, with an about 40m high lift tower between Sau Mau Ping Road and the podium of Po Tat Estate; and
 - Ancillary works including associated civil, geotechnical, structural, electrical and mechanical engineering and landscaping works.

2.2 PROJECT ORGANIZATION

2.2.1 The project organization and contact details for Contracts 1, 2, 3, 4 and 5 are shown in *Appendix B*.

2.3 CONSTRUCTION PROGRESS

2.3.1 The 3-month rolling construction programme for Contracts 1, 2, 3, 4 and 5 are shown in *Appendix C*. The major construction activities conducted in the Reporting Period are summarized in below.

Contract 1 (NE/2016/01)

East Portal Area:

- RWA1C Bay 2 & 3 base slab completed and rebar fixing for stem wall in progress.
- Buttress wall (left and right) construction works completed.
- Construction of RWA1B Retaining Wall completed
- Rock cut slope A1
- Installation of the cross-ducting pipes complete
- Laying the 2nd road base bitumen complete.



- Bay 4 RWA1c drilling vertical dowel bar completed and L-shaped dowel bar for RWA1c Type 1 buttress wall total 21nos complete.
- Re-bar fixing for structure wall of Pillar Box and Kiosk in progress

West Portal Area:

- Buttress wall (left) from 178.5mPD to 186.5mPD complete.
- Buttress wall (right) from 170 to 178mPD in progress at Slope A3 near West Portal.
- Slope A3, Construction of 200mPD, 186mPd and 178mPD berm in progress.

<u>Underpass Tunnel:</u>

- Tunnel Concrete Lining construction works (Total 25 Bays) included B1 with West portal structure and Bay 25 with East Portal structure, and progress upto Bay 24 (124m), Bay 25 and East Portal structure (excluding headwall) completed west portal structure completed and construction of headwall completed, construction of headwall at East Portal completed.
- Excavation for Box Culvert BC3 completed and structure works completed.
- Erection and installation of the VE Panel sub-frame in progress and 90% complete.
- Construction of mass concrete wall in underpass completed 260m/260m.
- Painting the 1st ,2nd & 3rd layer on lining structure completed.
- Installation of the profile barrier inside underpass (LHS and RHS) completed 260m/260m.
- Rock excavation of Manhole A4 and 900mm stormwater drainage pipe completed at East Portal and construction of manhole A4 with backdrop completed and laying of 900mm pipe completed.
- Excavation works for manhole R618 to R623 completed and installation of manholes R618 to R623 completed.
- Laying of 300mm thick drainage layer,225mm thick subbase and geotextile complete.
- Laying road base bituminous insider underpass complete

Po Lam Road

- Excavation work in progress to install ducting pipes and draw pits and installation of k1 kerb in progress
- Removal the existing concrete pavement completed for installation of ducting crossing pipes.
- Reinstatement of the concrete carriageway at Po Lam road in progress.
- Re-build the modification catch pit at Po Lam road and Slope A1 complete.
- 900sc excavation work completed
- Structure works for traffic sign board footing DS01 and polar mount footing complete.
- Installation of the beam barrier at Po Lam Road Layby in progress
- Installation of 1 of 3 no of lighting complete at Po Lam Road
- Stage 2 TTA at Po Lam Road implemented
- Installation of 3nos manholes and gully complete

Water Reservoir:

- The water tightness test for Salt Water Reservoir complete and passed and Fresh Water Reservoir water tightness test complete and pass, defect rectification works completed.
- Rock excavation work to formation level outside water reservoir completed and soil excavation work (to formation level) completed. Rock excavation for drainage works completed. Manhole construction and Drainage Pipe laying are completed, Backfilling works completed. The excavation works of VC chambers (Watermain) and additional dia.600mm drainage pipe with manhole completed and construction of valve chamber in progress
- Rock trench excavation for watermain and utilities along WSD access road completed.
- Pipe laying along WSD access road in progress, 70% complete.



 Concreting of pipe plinths for downpipe from reservoir to PTT in progress. Mild steel bends of downpipes installation completed. Concreting of combined staircase/bend blocks completed.

Water Pumping Station, Retaining Wall RWA13 and RWA14:

- Backfill retaining wall RWA13 and RWA14 Bay 9-14 complete.
- Rock excavation for Watermain works completed. The chambers (VC8, VC9, EFM & DN450 valve) construction works pipe laying complete.
- Metal Works and ABWF Work are completed. E&M Works at Water Pumping Station in progress.
- Mapping works and excavation of A13 Slope completed. Mass concrete fill works (VO/238) complete.
- Pipe laying of watermain behind retaining wall RWA13 was completed.
- Excavation work of drawpit and ducting in progress.

Artificial Flood Attenuation Lake:

- East side and west side of concrete lining at Lake bottom complete. Remaining part (near Bay 50-51) in progress.
- Laying granular bed at remaining parts (center) of Lake bottom complete.
- To continue laying HDPE membrane at center of Lake bottom.
- Retaining wall base slab complete and stem wall 51 out of 52 complete, the construction of remaining stem wall in progress.
- Whole Treatment Plant construction complete.
- Drainage work at hill side complete. To continue the remaining part (outside slot chamber).
- The footing with guidepost of floating bridge, retaining wall & all landing are complete.

Pedestrian Connectivity System B (PC System B):

- PC System B structure complete, South Tower structure Rock fill completed.
- 1050mm dia. pipe from M/H S311 to S312 installation completed.
- Internal ABWF works in System B in progress

Construction of Internal Road L1:

- Road breaking and drainage works for road L1 west in progress.
- Drainage works for road L1 east cycle track in progress.
- Watermain construction in progress, 70 % complete. Rock breaking for watermain at L1 west in progress.
- Road L1 west lower level and middle level drainage construction in progress lower drainage complete middle drainage 70%, upper level 10% and gully pipe rock breaking in progress.
- Road L1 east lower level and middle level drainage construction in progress lower drainage completed 100% middle drainage 90%, upper level and gully pipe rock breaking in progress.
- Construction of Infiltration Planter in Progress, and 70% completed.
- Kerb laying, asphalt paving in progress.
- Formation of footpath and cycle track in progress.

PTT:

- Completed backfilling to sub-base level for concrete pavement works at Row A B, B C, C D, D E.
- Steel work erection for PTT cover structure in progress (90% complete).
- PMMA Panel Installation work in progress (80% complete).
- Drainage work at Row A-B (100% complete) Row B-C (100% complete), C-D (100% complete), D-E (100 % complete), Downpipe catchpit pipe laying and construction (100% complete).
- Concrete pavement construction in progress. (25% complete)



Noise Barrier in progress

MEP Works:

- Submission of designs and materials related to MEP works to continue.
- E&M installation works at PTT to continue.
- E&M installation works at Underground Stormwater Retention Tank to continue.
- E&M installation works at Pedestrian Connectivity System B to continue.
- Lighting installation works at Pedestrian Connectivity System B completed.
- Sump Pump installation works at Pedestrian Connectivity System B completed.
- E&M installation works at Underpass to continue.
- Cable & Lighting Supporting Frame installation works at Underpass completed.
- E&M installation works at Fresh Water Pumping station to continue.
- Road lighting fitting installation at Underpass complete.
- Road lighting fitting installation at Public Transport Terminus complete.
- E&M installation works at pillar box (System B) to continue.

Existing Anderson Road:

- Excluding the pipe trough portion, 92% of the watermain was laid.
- Temporary slope protection works for pipe trough excavation completed.
- Concreting of bay1-2 base slab of pipe trough completed. Rebar fixing of base slab and wall in progress.
- Trial pits at watermain connection point were excavated to identify existing water pipes. Arrangement of water connection pending for WSD confirmation.

Contract 2 (NE/2016/05)

- Temporary Traffic Arrangement (TTA)
- Soil Nail Construction
- Mass Concrete construction
- Formwork and Falsework installation and dismantling
- Escalator Installation and lifting Tower Construction
- Rebar fixing

Contract 3 (NE/2017/03)

Works in Road Improvement Works 1 (RIW1)

- Construct RC works & backfilling at Type 2 are in-progress.
- Pre-drill & install pipe-pile wall at Type 3 for piling construction are in-progress.
- Preparation works of drainage diversion at Type 4 is in-progress.
- Backfilling works at Type 6 to 8 is in-progress.
- Mini-pile works at FE1-PC1b is in-progress.
- Excavate trial pit works at CT5 is in-progress.
- Road works at Slip Road 2 is in-progress.
- Drainage works at KS27 also is in-progress.

Works in Road Improvement Works 2 (RIW2)

- Cut slope works and erect working platform for soil nail of RWC3 at Slope C3 were in-progress.
- Formwork and falsework construction for RC construction at 3c in-progress.
- Install pipe-pile wall at SE2 is in-progress.
- Excavate for expose utilities and utilities protection / diversion are in-progress.
- Demolition of piling platform and preparation for CT4 ELS in-progress.
- TTA arrangement for the upcoming stage at SE2 in-progress.

Works in Road Improvement Works 3 (RIW3)

• Excavate trial pits at Sau Mui Ping Road / Lin Tak Road for watermain alignment



- confirmation in-progress.
- Concreting and backfilling works at RWD1 Bay 1 10.
- ELS works at RWD1 Bay 11 14 is in-progress.
- Rock excavate at Slope D1 lower portion is in-progress.
- Road works and backfilling works at Slope D2 are in-progress.
- Rock excavation using drill & split method, drainage works and road works at Slope D3 / Lin Tak Road are in-progress.

Pedestrian Connectivity Facility E8 (PC-E8)

- Testing to 14 nos. of escalators are in-progress.
- E&M works and ABWF works are in-progress.
- Erect roof's penal on top of steel frame are completed.

Pedestrian Connectivity Facility E11 (PC-E11)

- ABWF works and E&M works at LT2 & ST2 and in-progress.
- RC construction works at LT1 & ST1 in-progress.
- RC construction works, ABWF work and E&M works inside the footbridge steel frame are in-progress.

Pedestrian Connectivity Facility A (PC-SYA)

- RC works at SyA-LT1, LT2 & ST1 are in-progress.
- Erect steel works inside RC structure is in-progress.

Pedestrian Connectivity Facility B (PC-SYB)

- RC works at SyB-LT1 & ST1 is in-progress.
- Mini pile works at PC4 & PC6 are in-progress.
- RC works for pier SyB-P2 in-progress.

<u>Tseung Kwan O Bus-Bus Interchange New Public Toilet (BBI-Toilet)</u>

• The completed toilet was handed over to Food and Environmental Hygiene Department on 30 September 2020; Additional works under an instruction is in-progress.

Contract 4 (ED/2020/02)

- Initial Survey
- Tree Survey
- Removal of disused drains and sprinkle system at Portion 10
- GI work (CE)
- Erection of Chain link Fence
- Construction of foundation and substructure of site office
- Excavation work for Site Drainage at Portion 8 & 12

Contract 5 (ED/2019/02)

Portion 1

Excavate Trial Pit for DN600 Main

Portion 2

Welding shear studs for H-piles

Portion 3

- Erected temporary bus shelter
- Felling of Additional Tree
- Pre-drilling works

Portion 4

Remove Top Soil to expose rock surface at E10.



2.3.3 Summary of the relevant permits, licenses, and/or notifications on environmental protection for the Project of contracts 1, 2, 3, 4 and 5 are presented in Tables 2-1, 2-2, 2-3, 2-4 and 2-5.

Status of Environmental Licenses and Permits of the Contract 1 **Table 2-1**

		License/Permit Status				
Item	Description	Permit no./ account	Valid Pe	Valid Period		
		no./ Ref. no.	From	То	Status	
1	Form NA – Notification pursuant to Air pollution Control (Construction Dust) Regulation	EPD ref. no. 411762	NA	NA	valid	
	Form NB – Notification pursuant to Air pollution Control (Construction Dust) Regulation	EPD ref. no. 412730	NA	NA	valid	
2	Chemical Waste Producer Registration	Registration no. WPN 5213-292-C4115-01	15 Feb 17	End of project	valid	
3	Water Pollution Control Ordinance – Discharge License	WT00028050-2017	29 May 17	31 May 22	valid	
4	Waste Disposal Regulation – Billing Account for Disposal of Construction Waste	Account no. 7026925	20 Jan 17	End of project	valid	
5	Construction Noise Permit	GW-RE0686-21	26 Jul 21	25 Jan 22	valid	
		GW-RE0690-21	26 Jul 2021	25 Oct 21	Expired on 25 Oct 2021	

Table 2-2 Status of Environmental Licenses and Permits of the Contract 2

	License/Permit Status				
Item	Description	Permit no./ account	Valid Period		Status
		no./ Ref. no.	From	To	Status
1	Notification pursuant to Air pollution Control (Construction Dust)	EPD ref. no. 312173	NA	NA	valid
	Regulation				
2	Chemical Waste Producer Registration	Registration no. WPN 5213-294-K2890-08	7 Jul 17	End of Project	Valid
3	Water Pollution Control Ordinance – Discharge	WT00028685-2017	02 Aug 17	31 Aug 22	Valid
	License	WT00028686-2017	02 Aug 17	31 Aug 22	Valid
		WT00028687-2017	02 Aug 17	31 Aug 22	Valid
4	Waste Disposal Regulation – Billing Account for Disposal of Construction Waste	Account no.7027548	12 Apr 17	End of project	Valid

Table 2-3 Status of Environmental Licenses and Permits of the Contract 3

		Licer	nse/Permit Sta	tus	
Item	Description	Permit no./ account	Valid	Period	Status
	-	no./ Ref. no.	From	То	
1	Form NA – Notification pursuant to Air Pollution Control (Construction Dust) Regulation	EPD ref. no. 434186	31-May-18	NA	Valid
2	Chemical Waste Producer Registration	For Area R1W3 (E11) Registration no. WPN: 5213-294-C4239-04	6-Aug-18	End of Project	Valid
		For Area System A Registration no. WPN: 5213-293-C4239-05	6-Aug-18	End of Project	Valid
		For Area System B Registration no. WPN 5213-294-C4239-03	6-Aug-18	End of Project	Valid
		For Area E8 Registration no. WPN 5213-292-C4239-06	6-Aug-18	End of Project	Valid
3	Water Pollution Control Ordinance	For Area R1W3 (E11) WT00032742-2018	18-Jan-19	31-Jan-24	Valid
	DischargeLicense	For Area System A WT00033223-2019	31-Jan-19	31-Jan-24	Valid
		For Area System B WT00033229-2019	24-Jun-19	30-Jun-24	Valid
		For Area E8 WT00033224-2019	21-Mar-19	31-Mar-24	Valid
4	Waste Disposal Regulation – Billing Account for Disposal of Construction Waste	Account no.7031075	20 Jun 2018	End of project	Valid

Table 2-4 Status of Environmental Licenses and Permits of the Contract 4

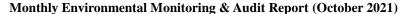
		License/Permit Status			
Item	Description	Permit no./ account	Valid	Valid Period	
		no./ Ref. no.	From	То	
1	Form NA -	EPD ref. no. 470496	19 August	NA	Valid
	Notification		2021		
	pursuant to Air				
	Pollution Control				
	(Construction Dust)				
	Regulation				
2	Waste Disposal	Account no. 7041336	6	NA	Valid
	Regulation –		September		
	Billing Account for		2021		
	Disposal of				
	Construction Waste				
3	Chemical Waste	Registration no.	14	End of	
	Producer	WPN 5213-296-C1206-12	September	project	Valid
	Registration		21		
4	Water Pollution	Working in Progress			



Item		Description		License/Permit Status			
				Permit no./ account	Valid 1	Period	Status
				no./ Ref. no.	From	То	
ĺ		Control	Ordinance				
		_	Discharge				
		License					

Table 2-5 Status of Environmental Licenses and Permits of the Contract 5

		License/Permit Status			
Item	Description	Permit no./ account	Valid	Valid Period	
		no./ Ref. no.	From	То	
1	Form NA -	EPD ref. no. 466364	NA	NA	Valid
	Notification				
	pursuant to Air				
	Pollution Control				
	(Construction Dust)				
	Regulation				
2	Chemical Waste	Registration no.		End of	
	Producer	WPN 5298-293-W3611-01	12 May 21	project	Valid
	Registration				
3	Water Pollution				
	Control Ordinance	Working in Progress			
	Discharge	Working in Frogress			
	License				
4	Waste Disposal				
	Regulation –				
	Billing Account for	Working in Progress			
	Disposal of				
	Construction Waste				





3. SUMMARY OF IMPACT MONITORING REQUIREMENTS

3.1 GENERAL

- 3.1.1 The Environmental Monitoring and Audit requirements are set out in the Approved EM&A manual. Environmental issues such as air quality, construction noise and water quality were identified as the key issues during the construction phase of the Project.
- 3.1.2 A summary of construction phase EM&A requirements are presented in the sub-sections below.

3.2 MONITORING PARAMETERS

THE EM&A PROGRAM OF CONSTRUCTION PHASE MONITORING SHALL COVER THE FOLLOWING ENVIRONMENTAL ISSUES:

- Air quality; and
- Construction noise
- 3.2.1 A summary of the monitoring parameters is presented in *Table 3-1*.

Table 3-1 Summary of EM&A Requirements

Environmental Issue	Parameters
Air Quality	1-hour TSP by Real-Time Portable Dust Meter; and
Air Quality	• 24-hour TSP by High Volume Air Sampler
Niciaa	• Leq(30min) in normal working days (Monday to Saturday) 07:00-19:00 except public holiday
Noise	• Supplementary information for data auditing, statistical results such as L ₁₀ and L ₉₀ shall also be obtained for reference.

3.3 MONITORING LOCATIONS

3.3.1 According to the EM&A Manual Section 4.6, seven (7) most representative and affected air sensitive receivers (ASR) were selected as air monitoring stations (AQM). During site visit at the subject site before the baseline monitoring, it was noted that some planned ASRs identified in the EM&A Manual are still under construction/ has not yet constructed and there were no suitable location to set up the high volume sampler to carry out the baseline 24-hour TSP monitoring. Therefore, a proposed change for the baseline monitoring programme was submitted and agreed by EPD before the baseline monitoring. The impact air quality monitoring locations are listed in *Table 3-2* and illustrated in *Appendix D*.

Table 3-2 Impact Monitoring Stations – Air Quality

ID	ASR ID in EIA	Location in the EM&A Manual	Identified Location during Site Visit	Status
AMS-1	ACYC-01	Chi Yum Ching	Ground of Chi Yum Ching	Replaced by
		She	facing the project site	AMS-1a
AMS-1a (*)	ACYC-01	Tan Shan	Ground of Tan Shan Village	Active
		Village No. 5 - 6	No. 5 - 6 facing the project site	
AMS-2 (#)	DARB-13	Block 8, Site B	Ground of Fung Tai House of	Active
			On Tai Estate	
AMS-3 (:)	DARC-16	Planned Clinic	Ground of Planned Clinic and	Active
		and Community	Community Centre facing	
		Centre, Site C2	Anderson Road (Ancillary	
			Facilities Building)	
AMS-4	DARC-26	Planned School,	Ground of Planned School	Not yet
		Site C2 Note 1	facing Anderson Road	commenced
AMS-5	DARE-06	Block 5, DAR	Main roof of Oi Tat House of	Active
		Site E	On Tat Estate facing the	



ID	ASR ID in EIA	Location in the EM&A Manual	Identified Location during Site Visit	Status
			project site	
AMS-6	DARE-17	Block 9, Site E	Main roof of Hau Tat House of	Active
			On Tat Estate facing the	
			project site	
AMS-7	AMYT-04	Ma Yau Tong	Balcony at 2 nd floor of Village	Active
		Village	House Anderson Road No. 1	
			facing the project site	

Note 1: The ASR is under construction.

- (#) AMS-2 was activated on 26 November 2018 since Fung Tai House became an air sensitive receiver. 1-hour TSP monitoring was commenced on 26 November 2018 while installation of HVS for 24-hour TSP was pending approval from Housing Authority.
- (*) 24-hour TSP monitoring at AMS1 was abandoned since May 2019 due to lack of power supply and the landlord was unreachable. The alternation location of AMS1a was activated on 15 June 2019 for 1-hour and 24-hour TSP monitoring. The proposal was agreed by EPD on 9 Aug 2019.
- (:) AMS-3 was effective on 3 December 2019.

Construction Noise

3.3.2 According to the EM&A Manual Section 5.5, three (3) most representative and affected noise sensitive receivers (NSR) were selected as monitoring stations. As recommended by the RE and agreed by IEC, one (1) additional noise monitoring location is proposed to add in Oi Tat House of On Tat Estate (hereafter "NMS-4") to oversee the possible noise impact pose to the resident in On Tat Estate, which is an existing NSR close to the major works activities. Moreover, review of impact monitoring location was proposed to IEC in view of the current site condition and it was agreed by all parties. The details of noise monitoring location are listed in *Table* 3-3 and illustrated in *Appendix D*.

Table 3-3 Impact Monitoring Stations – Construction Noise

ID	NSR ID in EIA	Location	Status
NMS-1	Site C2 -	Ground of planned school at DAR facing	Not yet
	School 05 Note 1	the project site	commenced
NMS-2	Site E – School	Rooftop of S.K.H. St. John's Tsang Shiu	Active
(@)		Tim Primary School, where 1m from the	
		exterior of the building facing the project	
		site	
NMS-3(:	Site C2 – R102-	Ground of Ancillary Facilities Building	Active
)		facing the project site	
NMS-4*	Oi Tat House	1m from the exterior of ground floor	Suspended
		façade of Oi Tat House of On Tat Estate	
		facing the project site	
NMS-4a	Oi Tat House	Rooftop of Oi Tat House where 1m from	Active
#		the exterior of Oi Tat House facing the	
		project site	
NMS-5#	Hau Tat House	22/F, refuge floor of Hau Tat House where	Active
		1m from the exterior of Hau Tat House	
		facing the project site.	
NMS-6~	Yung Tai	Rooftop of Yung Tai House where 1m	Active
	House of On	from the exterior of the building facing	
	Tai Estate	the project site)	
NMS-7~	Chi Tai House	Rooftop of Chi Tai House where 1m from	Active
	of On Tai	the exterior of the building facing the	
	Estate	project site	



ID	NSR ID in EIA	Location	Status
NMS-8^		1m from the exterior of the building façade and facing the construction site	Active

Note 1: Construction of the NSR is not yet commenced.

- (*) Additional noise monitoring location was recommended by RE and agreed by IEC. It was temporary suspended and the monitoring location is relocated to NMS4a with effective on 15 Nov 2017.
- (@) NMS-2 was effective on 15 November 2019.
- (:) NMS-3 was effective on 3 December 2019
- (#) Review of noise monitoring locations was proposed by ET and NMS-5 was effective on 15 November 2017.
- (~) Review of noise monitoring locations was proposed by ET and NMS-6 and NMS-7 were effective on 28 Feb 2018.
- (^) Review of noise monitoring locations was proposed by ET and NMS-8 was effective on 18 April 2018. Noise monitoring at NMS-8 was started on 3 May 2018 upon commencement of construction at relevant section.

Addition Construction Noise Monitoring Location

3.3.3 A Work Instruction was issued from AECOM to AUES in November 2018 for installing three additional noise monitoring stations under Contract 3. According to the Work Instruction, one noise monitoring station was proposed to install at System A Area and two station monitoring points were proposed to install at E8 Area. The noise monitoring locations are shown in *Table 3-4* below and illustrated in *Appendix D*.

Table 3-4 Additional Impact Monitoring Stations – Construction Noise

ID	Location	Description
CN1	Holm Glad College	Ground floor of Holm Glad College, where 1m from the exterior of the building facing E8
CN2	Leung Shek Chee College	Ground floor of Leung Shek Chee College, where 1m from the exterior of the building facing E8
CN3	Oi Tat House of On Tat Estate	Ground floor of Oi Tat House of On Tat Estate, where 1m from the exterior of the building facing System A

3.4 MONITORING FREQUENCY AND PERIOD

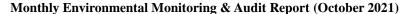
3.4.1 The requirements of impact monitoring in the approved *EM&A Manual* and presented as follows.

Air Quality Monitoring

- 3.4.2 Frequency of impact air quality monitoring is as follows:
 - 1-hour TSP 3 times every six days during course of works throughout the construction period
 - 24-hour TSP Once every 6 days during course of works throughout the construction period

Noise Monitoring

- 3.4.3 Noise monitoring will be to conduct at the all available designated monitoring stations. The monitoring frequency shall depend on the scale of the construction activities. The following is an initial guide on the regular monitoring frequency for each station on a weekly basis when noise generating activities are underway:
 - one set of Leq_(30min) measurements between 07:00 and 19:00 hours on normal weekdays





3.5 MONITORING EQUIPMENT

Air Quality Monitoring

3.5.1 The 24-hour and 1-hour TSP levels shall be measured by following the standard high volume sampling method as set out in the *Title 40 of the Code of Federal Regulations, Chapter 1 (Part 50)*, Appendix *B*. If the ET proposes to use a direct reading dust meter to measure 1-hour TSP levels, it shall submit sufficient information to the IEC to prove that the instrument is capable of achieving a comparable results to the HVS. The instrument should be calibrated regularly, and the 1-hour sampling shall be determined on yearly basis by the HVS to check the validity and accuracy of the results measured by direct reading method. The filter paper of 24-hour TSP measurement shall be determined by HOKLAS accredited laboratory.

3.5.2 All equipment to be used for air quality monitoring is listed in *Table 3-5*.

Table 3-5 Air Quality Monitoring Equipment

	Equipment	Model
24-hour TSP	High Volume Air Sampler	TISCH High Volume Air Sampler, HVS Model TE-5170
	Calibration Kit	TISCH Model TE-5025A
1- hour TSP	Portable Dust Meter	Sibata LD-3B Laser Dust Monitor

Noise Monitoring

3.5.3 Sound level meter in compliance with the International Electrotechnical Commission Publications 651: 1979 (Type 1) and 804: 1985 (Type 1) specifications shall be used for carrying out the noise monitoring. The sound level meter shall be checked using an acoustic calibrator. The wind speed shall be checked with a portable wind speed meter capable of measuring the wind speed in ms⁴.

3.5.4 Noise equipment as perform for construction phase monitoring is listed in *Table 3-6*.

Table 3-6 Construction Noise Monitoring Equipment

Equipment	Model
Integrating Sound Level Meter	Rion NL-31
Calibrator	Rion NC-75
Portable Wind Speed Indicator	Anemometer AZ Instrument 8908

3.6 MONITORING METHODOLOGY

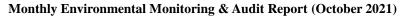
1-hour TSP

- 3.6.1 The 1-hour TSP monitor was a brand named "Sibata LD-3 Laser Dust monitor Particle Mass Profiler & Counter" which is a portable, battery-operated laser photometer. The 1-hour TSP meter provides a real time 1-hour TSP measurement based on 90° light scattering. The 1-hour TSP monitor consists of the following:
 - (a.) A pump to draw sample aerosol through the optic chamber where TSP is measured;
 - (b.) A sheath air system to isolate the aerosol in the chamber to keep the optics clean for maximum reliability; and
 - (c.) A built-in data logger compatible with Windows based program to facilitate data collection, analysis and reporting.
- 3.6.2 The 1-hour TSP meter to be used will be within the valid period, calibrated by the manufacturer prior to purchasing. Zero response of the instrument will be checked before and after each monitoring event.



24-hour TSP

- 3.6.3 The equipment used for 24-hour TSP measurement is Thermo Andersen Model GS2310 TSP high volume air sampling system, which complied with *EPA Code of Federal Regulation, Appendix B to Part 50*. The High Volume Air Sampler (HVS) consists of the following:
 - (a.) An anodized aluminum shelter;
 - (b.) A 8"x10" stainless steel filter holder;
 - (c.) A blower motor assembly;
 - (d.) A continuous flow/pressure recorder;
 - (e.) A motor speed-voltage control/elapsed time indicator;
 - (f.) A 7-day mechanical timer, and
 - (g.) A power supply of 220v/50 Hz
- 3.6.4 For HVS for 24-hour TSP monitoring, the HVS is mounted in a metallic cage with a top for protection and also it is sat on the existing ground or the roof of building. The flow rate of the HVS between 0.6m³/min and 1.7m³/min will be properly set in accordance with the manufacturer's instruction to within the range recommended in *EPA Code of Federal Regulation, Appendix B to Part 50*. Glass Fiber Filter 8" x 10" of TE-653 will be used for 24-Hour TSP monitoring and would be supplied by laboratory. The general procedures of sampling are described as below:-
 - A horizontal platform with appropriate support to secure the samples against gusty wind should be provided;
 - No two samplers should be placed less than 2 meters apart;
 - The distance between the sampler and an obstacle, such as building, must be at least twice the height that the obstacle protrudes above the sample;
 - A minimum of 2 meters of separation from any supporting structure, measured horizontally is required;
 - Before placing any filter media at the HVS, the power supply will be checked to ensure the sampler work properly;
 - The filter paper will be set to align on the screen of HVS to ensure that the gasket formed an air tight seal on the outer edges of the filter. Then filter holder frame will be tightened to the filter hold with swing bolts. The holding pressure should be sufficient to avoid air leakage at the edge;
 - The mechanical timer will be set for a sampling period of 24 hours (00:00 mid-night to 00:00 mid-night next day). Information will be recorded on the field data sheet, which would be included the sampling data, starting time, the weather condition at current and the filter paper ID with the initial weight;
 - After sampling, the filter paper will be collected and transfer from the filter holder of the HVS to a sealed envelope and sent to a local HOKLAS accredited laboratory for quantifying.
- 3.6.5 All the sampled 24-hour TSP filters will be kept in normal air conditioned room conditions, i.e. 70% HR (Relative Humidity) and 25°C, for six months prior to disposal.
- 3.6.6 The HVS used for 24-hour TSP monitoring will be calibrated before the commencement for sampling, and after in two months interval for 1 point checking of maintenance and six months interval for five points calibrate in accordance with the manufacturer's instruction using the NIST-certified standard calibrator (Tisch Calibration Kit Model TE-5025A) to establish a relationship between the follow recorder meter reading in cfm (cubic feet per minute) and the standard flow rate, Qstd, in m³/min. Motor brushes of HVS will be regularly replaced of about five hundred hours per time. The calibration certificates of all monitoring equipment used for the impact monitoring program in the Reporting Period and the HOKLAS accredited certificate of laboratory are attached in *Appendix E*.





Noise Monitoring

- 3.6.7 As referred to in the Technical Memorandum (TM) issued under the NCO, sound level meters in compliance with the International Electrotechnical Commission Publications 651: 1979 (Type 1) and 804:1985 (Type 1) specifications shall be used for carrying out the noise monitoring. Immediately prior to and following each noise measurement the accuracy of the sound level meter shall be checked using an acoustic calibrator generating a known sound pressure level at a known frequency. Measurements may be accepted as valid only if the calibration levels from before and after the noise measurement agree to within 1.0 dB.
- 3.6.8 All noise measurements will be performed with the meter set to FAST response and on the A-weighted equivalent continuous sound pressure level (Leq). Leq_(30 min) in six consecutive Leq_(5 min) measurements will be used as the monitoring parameter for the time period between 07:00-19:00 hours on weekdays throughout the construction period.
- 3.6.9 The sound level meter will be mounted on a tripod at a height of 1.2 m and placed at the assessment point and oriented such that the microphone is pointed to the site with the microphone facing perpendicular to the line of sight. The windshield will be fitted for all measurements. Where a measurement is to be carried out at a building, the assessment point would normally be at a position 1 m from the exterior of the building façade. Where a measurement is to be made for noise being received at a place other than a building, the assessment point would be at a position 1.2 m above the ground in a free-field situation, i.e. at least 3.5 m away from reflective surfaces such as adjacent buildings or walls.
- 3.6.10 Immediately prior to and following each noise measurement the accuracy of the sound level meter will be checked using an acoustic calibrator generating a known sound pressure level at a known frequency. Measurements will be accepted as valid only if the calibration level from before and after the noise measurement agrees to within 1.0 dB.
- 3.6.11 Noise measurements will not be made in fog, rain, wind with a steady speed exceeding 5m/s or wind with gusts exceeding 10m/s. The wind speed will be checked with a portable wind speed meter capable of measuring the wind speed in m/s.
- 3.6.12 The sound level meter and calibrator are calibrated and certified by a laboratory accredited under HOKLAS or any other international accreditation scheme at yearly basis. The calibration certificates of all monitoring equipment used for the impact monitoring program in the Reporting Period is attached in *Appendix E*.

Meteorological Information

3.6.13 The meteorological information including wind direction, wind speed, humidity, rainfall, air pressure and temperature etc. during baseline monitoring is extracted from the closest Hong Kong Observatory Station. To obtain the most appropriate meteorological information where available, the data of temperature is extracted from the Kwun Tong Observatory Station; the data of wind speed and wind direction are extracted from Kai Tak Observatory Station and the data of humidity is extracted from King's Park Station.

3.7 DERIVATION OF ACTION/LIMIT (A/L) LEVELS

3.7.1 The baseline results form the basis for determining the environmental acceptance criteria for the impact monitoring. According to the approved Environmental Monitoring and Audit Manual, the air quality, construction noise were set up, namely Action and Limit levels are listed in *Tables 3-7 and 3-8*.

Table 3-7 Action and Limit Levels for Air Quality Monitoring

Manitarina Station	Action Level (μg /m³)		Limit Level (μg/m³)	
Monitoring Station	1-hour TSP	24-hour TSP	1-hour TSP	24-hour TSP
AMS-1	313	154	500	260



AMS-1a(*)	313	154	500	260
AMS-2	319	165	500	260
AMS-3	319	165	500	260
AMS-4	315	165	500	260
AMS-5	299	166	500	260
AMS-6	303	168	500	260
AMS-7	307	156	500	260

^{(*) 24-}hour TSP monitoring at AMS1 was abandoned since May 2019 due to lack of power supply and the landlord was unreachable. The alternation location of AMS1a was activated on 15 June 2019 for 1-hour and 24-hour TSP monitoring. The proposal was agreed by EPD on 9 Aug 2019.

Table 3-8 Action and Limit Levels for Construction Noise

Manitanina I agatian	Action Level	Limit Level in dB(A)		
Monitoring Location	Time Period: 0700-1900 hours on normal weekdays			
NMS-1		70 dB(A) ^{Note 1} / 65 dB(A) ^{Note 1}		
NMS-2(@)		70 db(A) *** / 03 db(A) ***		
NMS-3(:)		75 dB(A)		
NMS-4*		75 dB(A)		
NMS-4a#		75 dB(A)		
NMS-5#	When one or more documented	75 dB(A)		
NMS-6~	complaints are received	75 dB(A)		
NMS-7~		75 dB(A)		
NMS-8^		75 dB(A)		
CN1+		70 $dB(A)^{Note 1} / 65 dB(A)^{Note 1}$		
CN2+		70 $dB(A)^{Note 1} / 65 dB(A)^{Note 1}$		
CN3+		75 dB(A)		

- Note 1: Noise Limit Levels for school is 70dB(A) and should be reduced to 65dB(A) during examination period.
- Note: If works are to be carried out during restricted hours, the conditions stipulated in the construction noise permit issued by the Noise Control Authority have to be followed.
- Remark: (*) Additional noise monitoring location was recommended by RE and agreed by IEC. It was temporary suspended and the monitoring location is relocated to NMS4a with effective on 15 Nov 2017.
 - (@) NMS-2 was effective on 15 November 2019.
 - (:) NMS-3 was effective on 3 December 2019
 - (#) Review of noise monitoring locations was proposed by ET and NMS-5 was effective on 15 Nov 2017.
 - (~) Review of noise monitoring locations was proposed by ET and NMS-6 and NMS-7 were effective on 28 Feb 2018.
 - (^) Review of noise monitoring locations was proposed by ET and NMS-8 was effective on 18 April 2018. Noise monitoring at NMS-8 was started on 3 May 2018 upon commencement of construction at relevant section.
 - (+) Additional noise monitoring locations as instructed by AECOM which effective in Dec 18.
- 3.7.2 Should non-compliance of the environmental quality criteria occurs, remedial actions will be triggered according to the Event and Action Plan which presented in *Appendix F*.

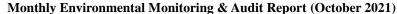
3.8 DATA MANAGEMENT AND DATA QA/QC CONTROL

3.8.1 All monitoring data will be handled by the ET's in-house data recording and management system. The monitoring data recorded in the equipment will be downloaded directly from the equipment at the end of each monitoring day. The downloaded monitoring data will input into a computerized database properly maintained by the ET. The laboratory results will be input directly into the computerized database and checked by personnel other than those who input the data.

CEDD Contract No. NTE/07/2016 Environmental Team for Development of Anderson Road Quarry Site – Site Formation and Associated Infrastructure Works Monthly Environmental Monitoring & Audit Report (October 2021)



3.8.2 For monitoring parameters that require laboratory analysis, the local laboratory shall follow the QA/QC requirements as set out under the HOKLAS scheme for the relevant laboratory tests.





4. AIR QUALITY MONITORING

4.1 GENERAL

- 4.2.1 In the Reporting Period, air quality monitoring was performed at the active designated monitoring locations AMS-1a, AMS-2, AMS-3, AMS-5, AMS-6 and AMS-7. Since installation of HVS for 24-hour TSP at AMS-2 and AMS-3 were pending approval from relevant departments, only 1-hour TSP monitoring was conducted at AMS-2 and AMS-3. No monitoring was conducted at AMS-4 since they are planned ASR which are still under construction/ not yet constructed.
- 4.2.2 The air quality monitoring schedule is presented in *Appendix G* and the monitoring results are summarized in the following sub-sections.

4.3 RESULTS OF AIR QUALITY MONITORING

4.3.1 In the Reporting Period, a total of *90* events of 1-hour TSP monitoring and *24* events of 24-hours TSP were carried out and the monitoring results are summarized in *Tables 4-1 to 4-5*. The detailed 24-hour TSP monitoring data are presented in *Appendix H* and the relevant graphical plots are shown in *Appendix I*.

Table 4-1 Summary of 24-hour and 1-hour TSP Monitoring Results (AMS-1a)

	24-hour	1-hour TSP (μg/m³)				
Date	TSP (μg/m³)	Date	Start Time	1 st reading	2 nd reading	3 rd reading
2-Oct-21	70	6-Oct-21	9:03	71	78	75
8-Oct-21	19	12-Oct-21	8:41	61	63	57
13-Oct-21	11	18-Oct-21	8:53	79	83	76
19-Oct-21	12	23-Oct-21	9:13	86	75	71
25-Oct-21	15	30-Oct-21	9:07	82	85	78
30-Oct-21	26					
Average	26	Average			75	
(Range)	(11 - 70)	(Rang	e)	(57 - 86)		

Table 4-2 Summary of 1-hour TSP Monitoring Results (AMS-2)

1-hour TSP (μg/m³)						
Date	Start Time	1 st reading	2 nd reading	3 rd reading		
6-Oct-21	9:31	86	84	83		
12-Oct-21	9:08	66	69	65		
18-Oct-21	9:19	85	91	88		
23-Oct-21	9:21	76	83	90		
30-Oct-21	9:32	87	85	89		
Ave	erage		82			
(Ra	ange)		(65 - 91)			

Table 4-3 Summary of 1-hour TSP Monitoring Results (AMS-3)

1-hour TSP (μg/m³)						
Date	Start Time	1 st reading	2 nd reading	3 rd reading		
6-Oct-21	9:43	77	83	78		
12-Oct-21	9:17	64	67	63		
18-Oct-21	9:28	82	89	85		
23-Oct-21	9:29	77	68	72		
30-Oct-21	9:46	83	86	81		
Ave	erage		77			
(Ra	ange)		(63 - 89)			

Table 4-4 Summary of 24-hour and 1-hour TSP Monitoring Results (AMS-5)

	24-hour	1-hour TSP (μ g/m ³)				
Date	TSP (μg/m³)	Date	Start Time	1st reading	2 nd reading	3 rd reading
2-Oct-21	53	6-Oct-21	14:32	89	94	99
8-Oct-21	20	12-Oct-21	13:56	68	72	69
13-Oct-21	18	18-Oct-21	14:01	89	92	95
19-Oct-21	14	23-Oct-21	13:01	76	71	78
25-Oct-21	38	30-Oct-21	14:14	94	98	103
30-Oct-21	26					
Average	28	Average 86				
(Range)	(14-53)	(Rang	e)	(68 - 103)		

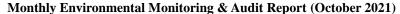
Table 4-5 Summary of 24-hour and 1-hour TSP Monitoring Results (AMS-6)

	24-hour	1-hour TSP (μg/m³)					1.		
Date	TSP (μg/m³)	Date	Start Time	1 st reading	2 nd reading	3 rd reading			
2-Oct-21	49	6-Oct-21	14:16	88	90	96			
8-Oct-21	35	12-Oct-21	13:43	71	75	78			
13-Oct-21	26	18-Oct-21	13:47	83	88	93			
19-Oct-21	21	23-Oct-21	13:12	77	71	65			
25-Oct-21	41	30-Oct-21	14:05	96	100	108			
30-Oct-21	43								
Average (Range)	36 (21 – 49)	Average 85 (Range) (65 – 108)							

Table 4-6 Summary of 24-hour and 1-hour TSP Monitoring Results (AMS-7)

	24-hour	1-hour TSP (μg/m³)				
Date	TSP (μg/m³)	Date	Start Time	1 st reading	2 nd reading	3 rd reading
2-Oct-21	41	6-Oct-21	13:50	85	91	95
8-Oct-21	34	12-Oct-21	13:18	65	69	75
13-Oct-21	42	18-Oct-21	13:24	86	90	98
19-Oct-21	20	23-Oct-21	13:24	84	78	71
25-Oct-21	20	30-Oct-21	13:40	91	97	102
30-Oct-21	63					
Average (Range)	36 (20 – 63)	Averaş (Rang			85 (65 – 102)	

- 4.3.2 As shown in *Tables 4-1 to 4-6*, all the 1-hour TSP and 24-hour TSP monitoring results in the Reporting Period were below the Action and Limit Levels. No Notification of Exceedance (NOE) was issued in this Reporting Period.
- 4.3.3 The meteorological data during the impact monitoring days are summarized in *Appendix J*.





5. CONSTRUCTION NOISE MONITORING

5.1 GENERAL

- 5.2.1 In the Reporting Period, noise monitoring was performed at designated monitoring locations NMS2 and NMS3 and the additional monitoring locations NMS4a, NMS5, NMS6, NMS7 and NMS8. No monitoring was conducted at the designated monitoring locations NMS1 since they are the planned NSR and still under the construction.
- 5.2.2 In addition, a Work Instruction was issued from AECOM to AUES in November 2018 for installing three additional noise monitoring stations, i.e., CN1, CN2 and CN3 for Contract 3. Impact noise monitoring was performed at the three additional noise monitoring locations since December 2018.
- 5.2.3 The noise monitoring schedule is presented in Appendix G and the monitoring results are summarized in the following sub-sections.

5.3 NOISE MONITORING RESULTS IN REPORTING MONTH

5.3.1 In the Reporting Period, a total of **28** events noise measurements were carried out at the designated locations under Contract 1. The noise monitoring results at the designated locations are summarized in *Tables 5-1*. The detailed noise monitoring data are presented in *Appendix H* and the relevant graphical plots are shown in *Appendix I*.

Table 5-1 Summary of Construction Noise Monitoring Results for Contract 1

	Construction Noise Level (L _{eq30min}), dB(A)						
Date	NMS2	NMS3	NMS4a	NMS5	NMS6	NMS7	
6-Oct-21	66	60	71	69	65	65	
12-Oct-21	63	63	67	72	64	66	
18-Oct-21	64	59	71	72	65	66	
29-Oct-21	67	66	70	70	70	68	
Limit Level	70 dB(A) / 65 dB(A) ^{Note 1}			75 dB(A)			

Note 1: Noise Limit Levels for school is 70dB(A) and should be reduced to 65dB(A) during examination period;

Table 5-1a Summary of Construction Noise Monitoring Results for Contract 1

Construction Noise Level (L _{eq30min}), dB(A)				
Date	NMS8			
7-Oct-21	61			
16-Oct-21	62			
20-Oct-21	65			
26-Oct-21	57			
Limit Level	75 dB(A)			

5.3.2 For the additional noise monitoring under Contract 3, a total of **12** events noise measurements were performed for the Contract. The noise monitoring results are summarized in *Tables 5-2*. The detailed noise monitoring data are presented in *Appendix H* and the relevant graphical plots are shown in *Appendix I*.

Table 5-2 Summary of Construction Noise Monitoring Results for Contract 3

Construction Noise Level (L _{eq30min}), dB(A)					
Date	CN1	CN2	CN3		
7-Oct-21	61	63	60		
16-Oct-21	63	64	64		
20-Oct-21	65	68	60		
26-Oct-21	69	58	60		
Limit Level	70 dB(A) / 65 dB(A) ^{Note 1}	70 dB(A) ^{Note 1} / 65	75 dB(A)		

CEDD Contract No. NTE/07/2016

 $\label{lem:condition} \textbf{Environmental Team for Development of Anderson Road Quarry Site-Site Formation and Associated Infrastructure Works}$



Monthly Environmental Monitoring & Audit Report (October 2021)

Construction Noise Level (Leq30min), dB(A)					
Date CN1 CN2 CN3					
		dB(A) ^{Note 1}			

Note 1: Noise Limit Levels for school is 70dB(A) and should be reduced to 65dB(A) during examination period.

5.3.3 As shown in *Tables 5-1 and 5-2*, no Limit Level exceedance was recorded in this Reporting Period. No noise complaint (which triggered Action level exceedance) was received under the Project.



6. WASTE MANAGEMENT

6.1 GENERAL WASTE MANAGEMENT

6.2.1 Waste management was carried out by an on-site Environmental Officer or an Environmental Supervisor from time to time.

6.3 RECORDS OF WASTE QUANTITIES

- 6.3.1 All types of waste arising from the construction work are classified into the following:
 - Construction & Demolition (C&D) Material;
 - Chemical Waste;
 - General Refuse; and
 - Excavated Soil.
- 6.3.2 The quantities of waste for disposal in this Reporting Period are summarized in *Tables 6-1* and 6-2 and the Monthly Summary Waste Flow Table is shown in *Appendix K*. Whenever possible, materials were reused on-site as far as practicable.

Table 6-1 Summary of Quantities of Inert C&D Materials

Type of	Contract 1		Contract 2		Contract 3		Contract 4		Contract 5	
Waste	Quantity	Disposal Location								
Total generated Inert C&D Materials ('000m³) (#)	16.740	-	0.03	-	1.244	-	0	-	0	1
Hard Rock and Large Broken Concrete ('000m³)	0	-	0	-	0	-	0	-	0	-
Reused in this Contract (Inert) ('000m³)	5.910	-	0	-	0.159	-	0	-	0	-
Reused in other Projects (Inert) ('000m³)	9.223	*	0	-	0	-	0	-	0	-
Disposal as Public Fill (Inert) ('000m³)	1.606	TKO 137	0.03	TKO 137	1.085	TKO 137	0	ı	0	-

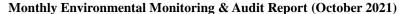
Remark (#): The total generated inert C&D materials will not take account for the hard rock and large broken concrete.

^(*) Approved alternative disposal ground.



Table 6-2 Summary of Quantities of C&D Wastes

Type of	Cont	ract 1	Cont	ract 2	Conti	ract 3	Conti	ract 4	ct 4 Contra	
Waste	Quantity	Disposal Location	Quantity	Disposal Location	Quantity	Disposal Location	Quantity	Disposal Location	Quantity	Disposal Location
Recycled Metal ('000kg)	0.007	-	0	ı	0.007	-	0	-	0	1
Recycled Paper / Cardboard Packing ('000kg)	0.018	-	0	-	0.452	-	0	-	0	-
Recycled Plastic ('000kg)	0	-	0	-	0.574	Licensed collector	0	-	0	-
Chemical Wastes ('000kg)	0	-	0	-	0	-	0	-	0	1
General Refuses ('000m³)	0.068	SENT	0.09	SENT	0.026	SENT	0.012	SENT	0.05	SENT





7. SITE INSPECTION

7.1 REQUIREMENTS

7.1.1 According to the approved EM&A Manual, the environmental site inspection shall be formulation by ET Leader. Weekly environmental site inspections should be carried out to confirm the environmental performance.

7.2 FINDINGS / DEFICIENCIES DURING THE REPORTING MONTH

Contract 1

7.2.1 In the Reporting Period, joint site inspections for Contract 1 to evaluate site environmental performance were carried out by the RE, ET and the Contractor on 7, 12, 19 and 26 October 2021 in which IEC joined the site inspection with SSEMC on 7 October 2021. No non-compliance was noted. The findings / deficiencies of *Contract 1* that observed during the weekly site inspection are listed in *Table 7-1*.

Table 7-1 Site Observations of Contract 1

Date	Findings / Deficiencies	Follow-Up Status
	Stagnant water cumulated inside the drip at PTT should be removed	Stagnant water was removed from drip tray at PTT.
	Stockpile of bag cement at East Portal should be covered with tarpaulin.	Cement bags at East Portal was removed.
7 October 2021	NRMM label should be displayed for NRMM using on-site. (Reservoir)	NRMM label was provided for NRMM at Reservoir.
	Drip tray should be provided for chemical storage on-site. (Reservoir)	Chemical waste at Reservoir was removed.
	• Water spraying frequency for the haul road should be increased during the windy season to reduce dust impact (General).	Dust suppression measures is provided to reduce dust impact.
12 October 2021	The Contractor was advised to provide NRMM label for generator at Artificial	NRMM label is provided for generator.
	 Lake. The Contractor was reminded to provide dust suppression measures. 	Reminder only
19 October 2021	No adverse environmental issue was observed during site inspection.	• NA
	The Contractor was reminded to provide dust suppression measures at Cavern.	Reminder only.
26 October 2021	No adverse environmental issue was observed during site inspection.	• NA
	• The Contractor was reminded to spray water regularly at exposed work area for dust suppression within site area.	Reminder only
	The Contractor was reminded to provide proper mitigation measure for retained tree at Po Lam Road	Reminder only

Contract 2

7.2.2 In the Reporting Period, joint site inspections for Contract 2 to evaluate site environmental performance were carried out by the RE, ET and the Contractor on 6, 12, 20 and 27 October 2021 in which IEC joined the site inspection with SSEMC on 20 October 2021. No non-compliance was noted. The findings / deficiencies of *Contract* 2 that observed during the



weekly site inspection are listed in Table 7-2.

Table 7-2 Site Observations of Contract 2

Date	Findings / Deficiencies	Follow-Up Status
6 October 2021	 The Contractor was advised to remove empty cement bags in RS1 The Contractor was reminded to maintain good housekeeping with site area. 	 Empty cement bags have removed from RS1. Reminder only
12 October 2021	 The Contractor was advised to remove soil and mud in U-channel at PC1. The Contractor was advised to provide NRMM label for generator at L Portion 2. The Contractor was reminded to maintain good housekeeping within site area. The Contractor was reminded to cover slopes at PC3 with tarpaulin sheet properly to prevent storm water runoff. 	 U-channel at PC1 has been cleaned. NRMM label is provided for generator at L Portion 2. Reminder only Reminder only
20 October 2021	 The Contractor was advised to clean cumulated water on drip tray at Hiu Ming Street. The Contractor was advised to remove or cover cement bags properly at RS1. The Contractor was reminded to clean stagnant water under scaffolding at Hiu Ming Street. 	 Cumulated water inside drip dray has removed. Cement bags at RS1 have removed. Reminder only.
27 October 2021	No adverse environmental issue was observed.	• NA

Contract 3

7.2.3 In the Reporting Period, joint site inspections for Contract 3 to evaluate site environmental performance were carried out by the RE, ET and the Contractor on 15, 22 and 29 October 2021 in which IEC joined the site inspection with SSEMC on 15 October 2021. No non-compliance was noted. The findings / deficiencies of *Contract 3* that observed during the weekly site inspection are listed in *Table 7-3*

Table 7-3 Site Observations of Contract 3

Date		Findings / Deficiencies	Follow-Up Status		
15 2021	October	No adverse environmental issue was observed	NAReminder only.		
		The Contractor was reminded to clean stagnant water regularly at System A.			
22 2021	October	• No adverse environmental issue was observed during site inspection.	• NA		
29 2021	October	Opened cement bags was observed at E11. The Contractor was advised to cover or remove it.	Cement bag was removed from E11.		
		The Contractor was advised to remove chemical container from E11.	Chemical container from E11 was removed.		
		The Contractor was advised to provide NRMM label for generator at E11.	NRMM label is provided go generator at E11.		
		The Contractor was reminded to provide dust suppression measures at E11 during	Reminder only		



Date	Findings / Deficiencies	Follow-Up Status		
	windy season.			

Contract 4

7.2.4 In the Reporting Period, joint site inspections for Contract 4 to evaluate site environmental performance were carried out by the RE, ET and the Contractor on 6, 15, 20 and 27 October 2021 in which IEC joined the site inspection with SSEMC on 27 October 2021. No non-compliance was noted. The findings / deficiencies of *Contract 4* that observed during the weekly site inspection are listed in *Table 7-4*

Table 7-4 Site Observations of Contract 4

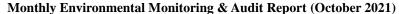
Date		Findings / Deficiencies	Follow-Up Status
6	October	No adverse environmental issue was observed	• NA
2021		during site inspection.	
15	October	• No adverse environmental issue was observed	• NA
2021		during site inspection.	
20	October	• No adverse environmental issue was observed	• NA
2021		during site inspection.	
27	October	No adverse environmental issue was observed	• NA
2021		during site inspection.	

Contract 5

7.2.5 In the Reporting Period, joint site inspections for Contract 5 to evaluate site environmental performance were carried out by the RE, ET and the Contractor on 7, 15, 21 and 25 October 2021 in which IEC joined the site inspection with SSEMC on 25 October 2021. No non-compliance was noted. The findings / deficiencies of *Contract 5* that observed during the weekly site inspection are listed in *Table 7-5*

Table 7-5 Site Observations of Contract 5

Date	Findings / Deficiencies	Follow-Up Status	
7 Octob 2021	 No adverse environmental issue was observed The Contractor was reminded to implement dust suppression measures at E6. 	NAReminder only	
15 Octob 2021	 No adverse environmental issue was observed The Contractor was reminded to dispose dead wood regularly at E10 and E5. The Contractor was reminded to maintain the U-channel. 	NAReminder onlyReminder only	
21 Octob 2021	• No adverse environmental issue was observed.	Reminder only	
25 Octob 2021	 No adverse environmental issue was observed. The Contractor was reminded to enhance house-keeping at E7. 	NAReminder only	





8. ENVIRONMENTAL COMPLAINT AND NON-COMPLIANCE

8.1 Environmental Complaint, Summons and Prosecution

8.1.1 In the Reporting Period, no environmental complaint was received for the project. Besides, no summons and prosecution under the EM&A Programme was lodged for the project. Investigation for the complaint received in the last Reporting Period was undertaken by ET and is presented in following sections.

Complaint received by ET on 29 September 2021 (last Reporting Period)

- 8.1.2 A complaint was received by 1823 regarding the construction works at Anderson Road Quarry. Site started before 7am, which generated construction noise and affecting the upper floor resident of On Tat Estate on 23 September 2021. As confirmed with the construction team of the Contractor of Contract 1, there were no works that have been carried out under Contract 1 before 7am in September 2021. However, there were other concurrent contracts on site and the contribution of noise may be related to others. The project team explained that in order to minimize the noise impact to the public, they generally arranged the noisy construction works under the Project to be carried out after 8am. In addition, the noise impact monitoring results carried out by the ET showed that there was no exceedance of construction noise in September 2021, which revealed that the construction noise was within acceptable level. Nevertheless, in order to eliminate the inconvenience caused to the nearby resident, CWSTVJV was advised to properly maintain the noise mitigation measures as far as practicable.
- 8.1.3 The complaint log and Investigation Reports issued in the Reporting Period are shown in *Appendix M*.
- 8.1.4 The statistical summary table of environmental complaint, summons and prosecution is presented in *Tables 8-1, 8-2* and *8-3*.

Table 8-1 Statistical Summary of Environmental Complaints

Domontin a Donie d	Contract	Environmental Complaint Statistics			
Reporting Period	no.	Frequency	Cumulative	Complaint Nature	
1 Apr 2017 – 30 Sep 2021	1	0	52	Dust, Noise and light nuisance	
21 Mar 2017 – 30 Sep 2021	2	0	10	Noise	
31 May 2018 – 30 Sep 2021	3	0	8	Waste Management, Noise, Water Quality	
27 Sep 2021- 30 Sep 2021	4	0	0	NA	
30 Mar 2021 – 30 Sep 2021	5	0	0	NA	
	1	0	52	NA	
	2	0	10	NA	
1 – 31 October 2021	3	0	8	NA	
	4	0	0	NA	
	5	0	0	NA	

 Table 8-2
 Statistical Summary of Environmental Summons

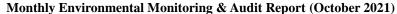
Donouting Donied	Contract	Environmental Summons Statistics			
Reporting Period	no.	Frequency	Cumulative	Summons Nature	
1 Apr 2017 – 30 Sep 2021	1	0	0	NA	
21 Mar 2017 – 30 Sep 2021	2	0	0	NA	
31 May 2018 – 30 Sep 2021	3	0	0	NA	
27 Sep 2021- 30 Sep 2021	4	0	0	NA	
30 Mar 2021 – 30 Sep 2021	5	0	0	NA	
1 – 31 October 2021	1	0	0	NA	



Depositing Devied	Contract	Enviro	Environmental Summons Statistics			
Reporting Period	no.	Frequency	Cumulative	Summons Nature		
	2	0	0	NA		
	3	0	0	NA		
	4	0	0	NA		
	5	0	0	NA		

 Table 8-3
 Statistical Summary of Environmental Prosecution

Domontina Domina	Contract	Environ	Environmental Prosecution Statistics		
Reporting Period	no.	Frequency	Cumulative	Prosecution Nature	
1 Apr 2017 – 30 Sep 2021	1	0	0	NA	
21 Mar 2017 – 30 Sep 2021	2	0	0	NA	
31 May 2018 – 30 Sep 2021	3	0	0	NA	
27 Sep 2021- 30 Sep 2021	4	0	0	NA	
30 Mar 2021 – 30 Sep 2021	5	0	0	NA	
	1	0	0	NA	
	2	0	0	NA	
1 – 31 October 2021	3	0	0	NA	
	4	0	0	NA	
	5	0	0	NA	





9. IMPLEMENTATION STATUS OF MITIGATION MEASURES

9.1 GENERAL REQUIREMENTS

- 9.1.1 The environmental mitigation measures that recommended in the Implementation Schedule for Environmental Mitigation Measures (ISEMM) in the approved EM&A Manual covered the issues of dust, noise, water and waste and they are summarized presented in *Appendix L*.
- 9.1.2 All contracts under the Project shall be implementing the required environmental mitigation measures according to the approved EM&A Manual as subject to the site condition. Environmental mitigation measures generally implemented in this Reporting Period are summarized in *Table 9-1*.

Table 9-1 Environmental Mitigation Measures

Issues	Environmental Mitigation Measures
Water Quality	 Wastewater to be treated by filtration system; such as, silt curtain or sedimentation tank before discharge. Replace silt curtain materials if necessary
Air Quality	 Maintain damp / wet surface on access road Keep slow speed in the sites All vehicles must use wheel washing facility before off site All vehicles must use wheel washing facility before off site Sprayed water during breaking works
Noise	 Restrain operation time of plants from 07:00 to 19:00 on any working day except for Public Holiday and Sunday. Keep good maintenance of plants Place noisy plants away from residence or school Provide noise barriers or hoarding to enclose the noisy plants or works Shut down the plants when not in used.
Waste and Chemical Management	 On-site sorting prior to disposal Follow requirements and procedures of the "Trip-ticket System" Predict required quantity of concrete accurately Collect the unused fresh concrete at designated locations in the sites for subsequent disposal
General	The site was generally kept tidy and clean.

9.2 TENTATIVE CONSTRUCTION ACTIVITIES IN THE COMING MONTH

9.2.1 Construction activities for Contract 1 in the coming month are listed below:

Temporary Traffic Arrangement (TTA) at On Sau Road:

• Implementation of TTA at the junction between On Sau Road and Road L4 for road improvement works to continue.

Pedestrian Connectivity System B:

Bamboo Scaffold Erection for external ABWF works

Construction of Internal Road L1:

- Excavation and laying of watermain to continue.
- Road work, footpath and cycle track at L1 east to continue.
- Gullies and upper drainage construction for road L1 west to continue.

Water Reservoir:

- To continue construct valve chamber.
- To continue the construction works of WSD Access.
- To continue the laying and construct the additional dia.600 pipe and manhole.



Artificial Flood Attenuation Lake:

- To continue the drainage works (the remaining part: outside slot chamber).
- To continue laying granular (400mm thk) and HDPE membrane works.
- To continue retaining wall (bay 50) construction works.

Slope Stabilization at Portion B5:

- Continue to erect inspection scaffolds from 2nd to 5th berm.
- Continue to carry out stabilization works at Feature No. 11NE-D/C948 & 11NE-B/C902
- Perform rocking mapping and stabilization measure at 11NE-B/C900
- Perform scaffolding alternation to suit stabilization work required at 11NE-B/C1013 & 1014

Site Formation Work at Portion B13:

- Land Parcel R2-4 & R2-6 Excavation to formation level in progress.
- UC construction at Land Parcel R2-4 & R2-6 in progress.

Cavern (Portion B5):

- Rock fall fence installation complete.
- Rock breaking of existing slope at Ch200-248 on level +196 202mPD to continue.
- Rock dowel construction to continue.
- Drilling of Portal to continue.
- Planter wall construction to continue.
- UC construction at CH248 +198.5mPD berm in progress.
- Construction of Inspection scaffold on temporary triangle bracket in progress.

MEP Works:

- Submission of designs and materials related to MEP works in progress.
- E&M installation works at PTT in progress to continue.
- E&M installation works at Pump Hall of Fresh Water Pumping Station in progress.
- E&M installation works at Pedestrian Connectivity System B in progress.
- E&M installation works at Underground Stormwater Retention Tank in progress.
- E&M installation works at Underpass in progress
- Commencement of E&M installation works at Pillar Box (Underground Stormwater Retention Tank).

Road Improvement Works at Po Lam Road:

- Construction of permanent footpath and surface drainage system complete
- Excavation works to facilitate installation of the E&M/ACT/Earth pit and construction of permanent footpath and surface drainage system complete
- Construct concrete carriageway and footpath completed
- Install beam barrier complete
- Construct Island in progress
- Implement stage 3 TTA

Internal Road L4, Pedestrian Connectivity System A, Noise Barrier, RWA12 and RWA18:

- Backfilling G200 rock at RWA12 to continue
- Drainage, sewerage construction in progress
- UU installation in progress
- Watermain laying to be commenced

PTT

• Lighting system and PMMA panel installation to continue, concrete pavement construction, kerb laying and noise barrier works would continue.



- 9.2.2 Construction activities for Contract 2 in the coming month are listed below:
 - Temporary Traffic Arrangement (TTA)
 - Soil Nail Construction
 - Mass Concrete construction
 - Formwork and Falsework installation and dismantling
 - Lifting Tower Construction
 - Rebar fixing
- 9.2.3 Construction activities for Contract 3 in the coming month are listed below:

Road Improvement Works 1 (RIW1)

- Site formation, ELS works & RC works at RWC2
- Backfilling works at KS27

Road Improvement Works 2 (RIW2)

- ELS at Zone 6 & 7.
- Retaining wall construction for Bay 2 to 8.
- ELS for CT4 and SE2.
- Mini piles construction for SE2; and3
- Predrilling works at SE2.

Road Improvement Works 3 (RIW3)

- Construction of retaining wall RWD1 Bay 1 2 at Slope D1.
- Backfilling works of retaining wall RWD1 Bay 3 10 at Slope D1
- Stone facing installation works of retaining wall RWD1 Bay 3 10 at Slope D1
- No fine concreting works of Slope D1.
- Mini pile construction for RWD1 Bay 11 14 at Slope D1.
- Drainage works at Slope D2.
- Backfilling works at Slope D2.
- Stage 1 & 2 rock excavation at Slope D3.
- Buttress wall construction from CH25~CH40 of the lowest slope at D3 for stabilization.
- Drainage works at D3 to suit the TTA implementation; and
- Watermain works at Sau Mau Ping Road

Pedestrian Connectivity Facility E8 (PC-E8)

- Escalator installation / testing at 14nos escalators.
- Steel roof installation.

Pedestrian Connectivity Facility E11 (PC-E11)

- Construction of lift tower LT1 & ST1 at PC1.
- Construction of sum pit at PC1.
- Construction of lift tower LT2 & ST2 at PC6.
- Installation of steel frame of FB2, FB3 & FB4

Pedestrian Connectivity Facility System A (PC-SYA)

• Construction of RC structure at SyA-LT1, LT2 and ST1.

Pedestrian Connectivity Facility System B (PC-SYB)

- Construction of RC structure at PC8 and PC7.
- Pile construction at PC2.
- Site formation works for PC4, PC5 & PC6; and
- Install sheet pile at PC1.

Tseung Kwan O Bus – Bus Interchange New Public Toilet (BBI-Toilet)

• Carry-out outstanding works and additional works under PM's instruction.



- 9.2.4 Construction activities for Contract 4 in the coming month are listed below:
 - Initial Survey, Tree Survey
 - Construction of foundation and substructure of site office.
 - Erection of Chain link Fence
 - Removal of disused drains and sprinkle system at Portion 10
 - Excavation work for Site Drainage at Portion 8 & 12
 - GI work (CE)
 - Concreting for footing of Site Office
 - Concreting for haul road
- 9.2.5 Construction activities for Contract 5 in the coming month are listed below:

Portion 1

• Form piling platform

Portion 2

Piling Works

Portion 3

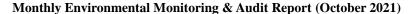
• Diversion of existing staircase

Portion 4

• Excavation of lift tower footing – E10-FT1 &FT3

9.3 KEY ISSUES FOR THE COMING MONTH

- 9.3.1 Key issues to be considered in the coming month include:
 - Implementation of dust suppression measures at all times;
 - Potential wastewater quality impact due to surface runoff;
 - Potential fugitive dust quality impact due from the dry/loose/exposure soil surface/dusty material;
 - Disposal of empty engine oil containers within site area;
 - Ensure dust suppression measures are implemented properly;
 - Sediment catch-pits and silt removal facilities should be regularly maintained;
 - Management of chemical wastes;
 - Discharge of site effluent to the nearby wetland, stockpiling or disposal of materials, and any dredging or construction area at this area are prohibited;
 - Follow-up of improvement on general waste management issues; and
 - Implementation of construction noise preventative control measures
- 9.3.2 During dry season, the Contractor should fully implement air quality mitigation measures to reduce construction dust emission as far as practicable. Furthermore, since construction site is highly visible to the resident at nearby estates, noise mitigation measures such as using of quiet plants should be implemented in accordance with the EM&A requirement
- 9.3.3 The Contractor should pay special attention on water quality mitigation measures and fully implement according to the ISEMM of the EM&A Manual, in particular to prevent muddy water or other water pollutants from site surface overflow to public area should be properly maintained. The implementation of water quality mitigation measures conducted by the Contractor is shown in *Appendix N*.





10. CONCLUSIONS AND RECOMMENDATIONS

10.1 CONCLUSIONS

- 10.1.1 This is 55th monthly EM&A report presenting the monitoring results and inspection findings for the Reporting Period from 1 to 31 October 2021.
- 10.1.2 No 24-hour or 1-hour TSP monitoring and noise monitoring results that triggered the Action or Limit Levels were recorded. No NOEs or the associated corrective actions were therefore issued.
- 10.1.3 In the Reporting Period, no exceedance was recorded and no Notification of Exceedance was issued. Moreover, no noise complaints (which triggered Action Level) were received for the Project.
- 10.1.4 In the Reporting Period, no environmental complaint was received from the Project.
- 10.1.5 No notification of summons or successful prosecution was received under the Project.
- 10.1.6 During the Reporting Period, weekly joint site inspection by the RE, ET with the relevant Main-contractor was carried out for Contracts 1, 2, 3, 4 and 5 in accordance with the EM&A Manual stipulation whereas IEC performed monthly site inspection for both contracts. No non-compliance observed during the site inspection.

10.2 RECOMMENDATIONS

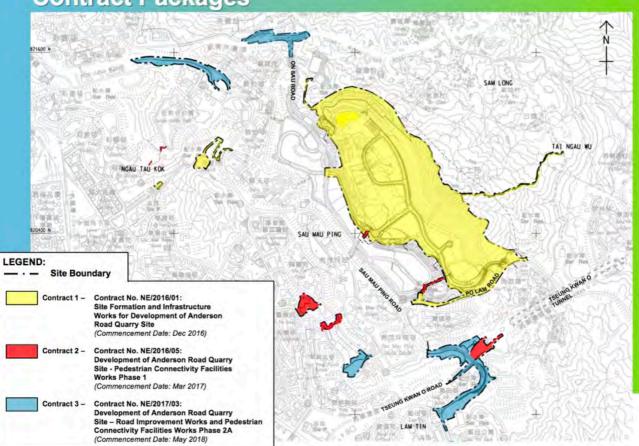
- 10.2.1 During dry season, the Contractors are reminded to fully implement air quality mitigation measures to reduce construction dust emission as far as practicable. Furthermore, since construction site is highly visible to the resident at nearby estates, noise mitigation measures such as using of quiet plants should be implemented in accordance with the EM&A requirement.
- 10.2.2 Since construction site is highly visible to the resident at nearby estates, the Contractors should pay special attention on potential environmental impact generated by the site activities and adhere implement adequate air quality and noise mitigation measures as far as practicable to reduce the impact to the public.
- 10.2.3 Construction noise is one of the key environmental issues during construction work of the Project. Noise mitigation measures such as using quiet plants and noise barriers shall be implemented where practicable according to the EM&A manual.
- 10.2.4 In addition, the Contractors should ensure all effluent discharge shall be fulfilled the Technical Memorandum of Effluent Discharged into Drainage and Sewerage Systems, inland and Coastal Waters criteria or relevant discharge license requirement.
- 10.2.5 Mosquito control measures should be continued to prevent mosquito breeding on site.



Appendix A

Layout plan of the Project

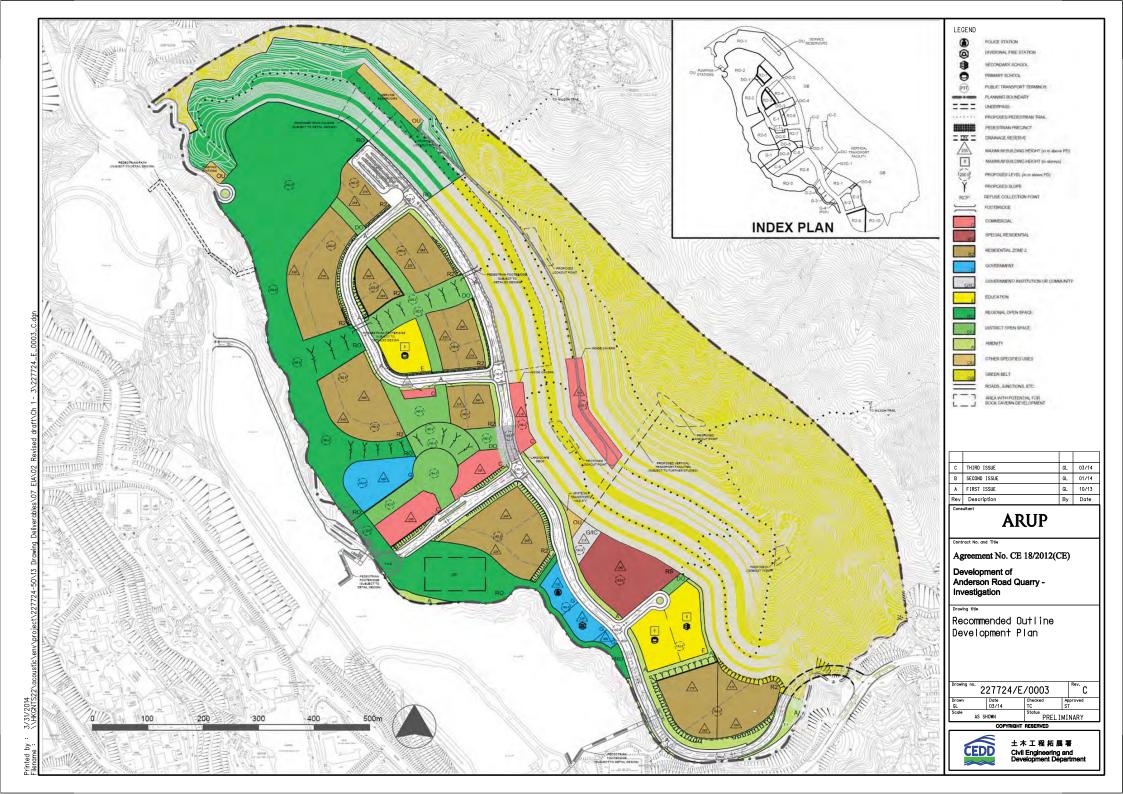
Contract Packages



CEDD Contract No. NTE/07/2016
Environmental Team for Development of Anderson Road Quarry Site – Site Formation and Associated Infrastructure Works
Monthly Environmental Monitoring & Audit Report (October 2021)



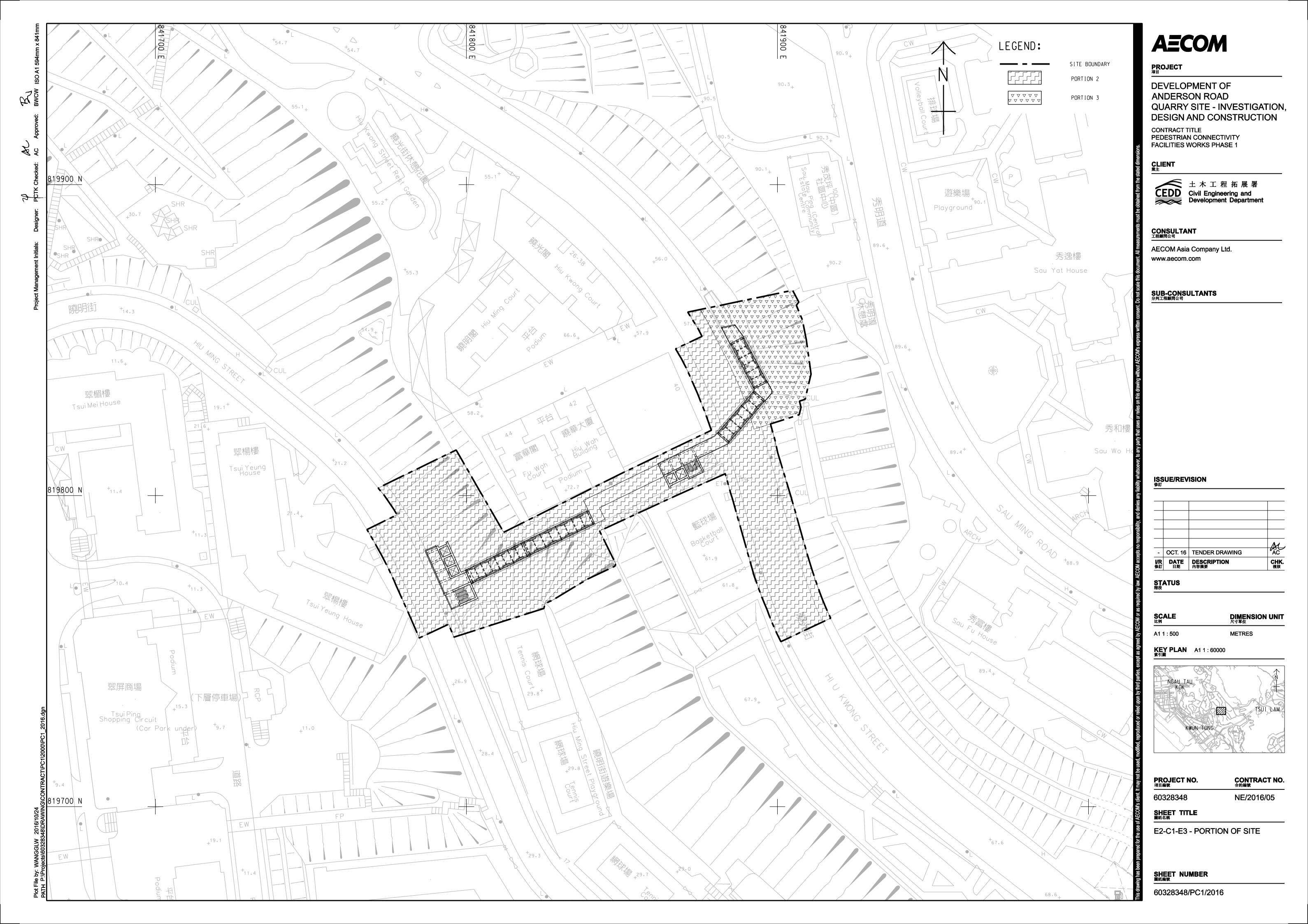
Layout plan of Contract 1 (N/2016/01)

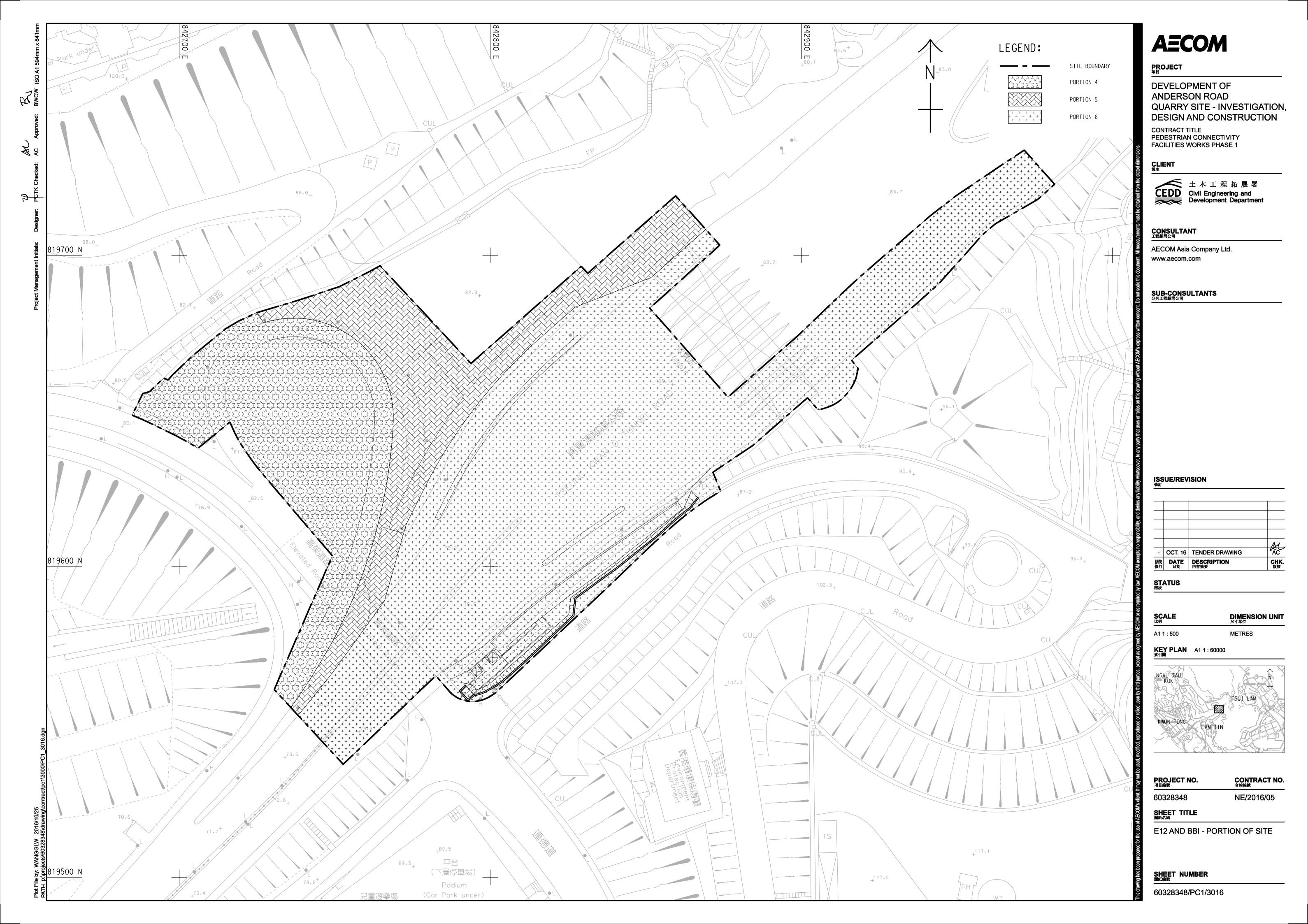


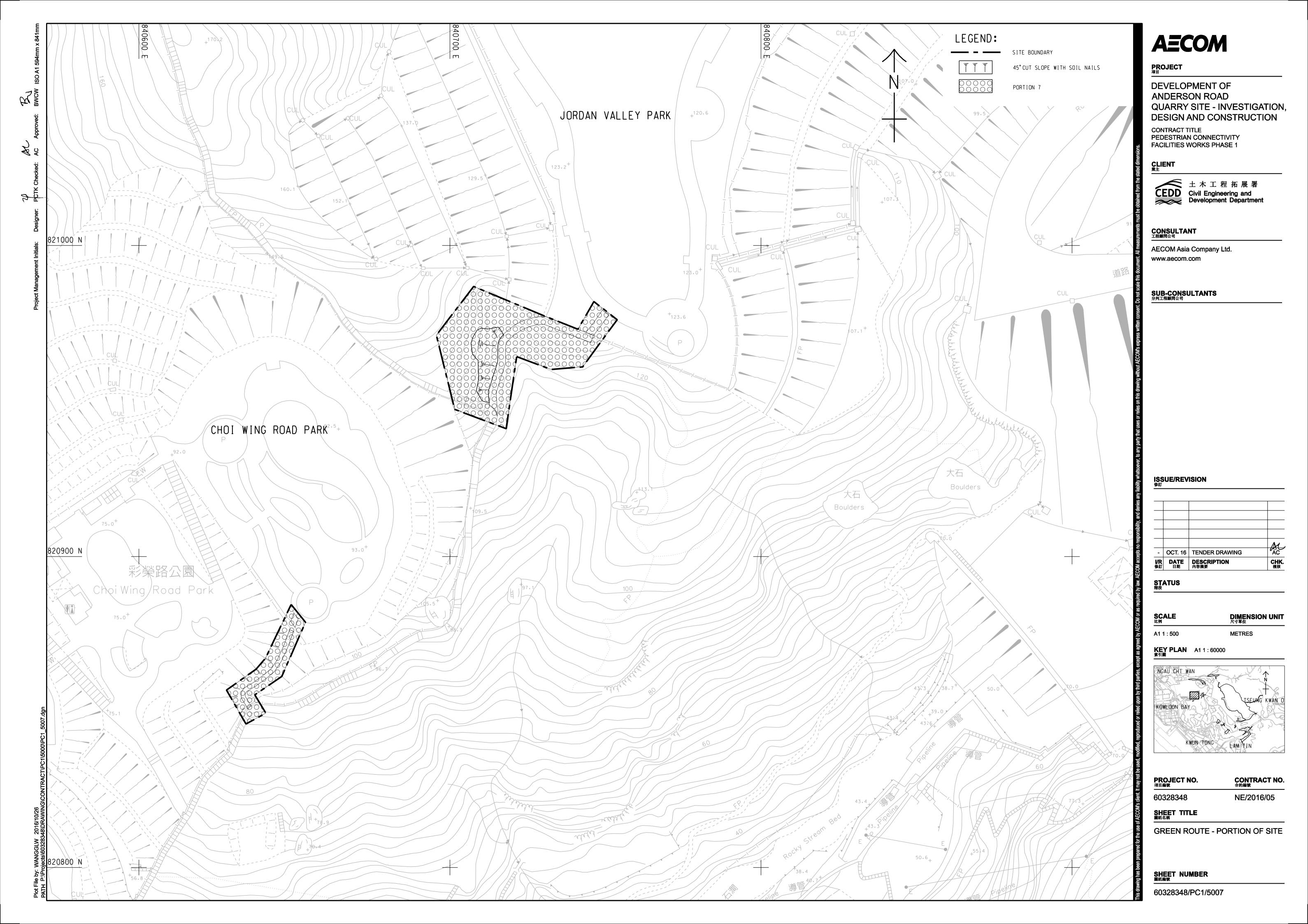
CEDD Contract No. NTE/07/2016
Environmental Team for Development of Anderson Road Quarry Site – Site Formation and Associated Infrastructure Works
Monthly Environmental Monitoring & Audit Report (October 2021)

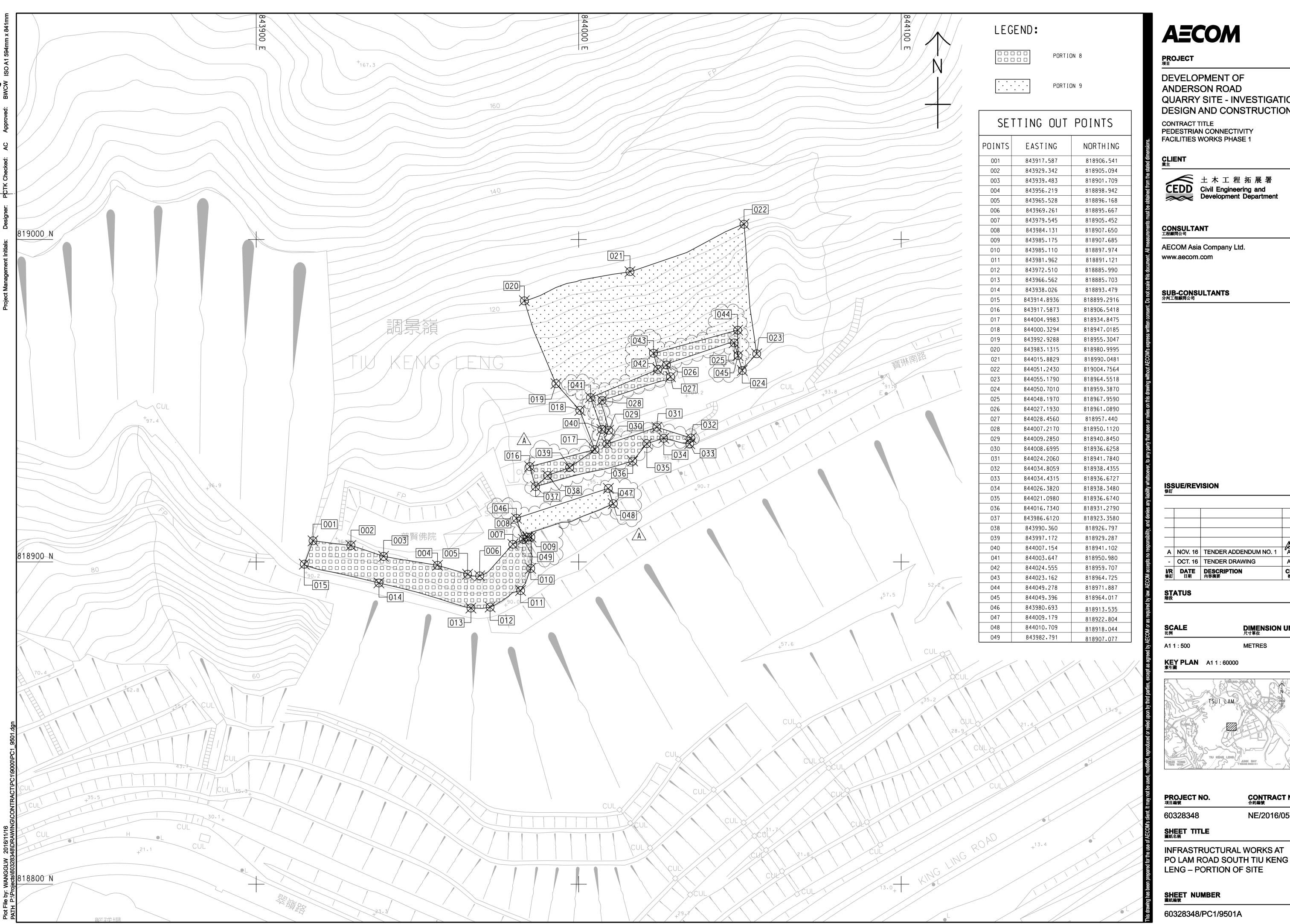


Layout plan of Contract 2 (NE/2016/05)









AECOM

PROJECT 項目

ANDERSON ROAD QUARRY SITE - INVESTIGATION, **DESIGN AND CONSTRUCTION**

CONTRACT TITLE PEDESTRIAN CONNECTIVITY FACILITIES WORKS PHASE 1

CLIENT _{業主}

CEDD Civil Engineering and Development Department

OCT. 16 TENDER DRAWING

KEY PLAN A1 1:60000 索引圖

PROJECT NO. 項目編號

CONTRACT NO. 合約編號 NE/2016/05

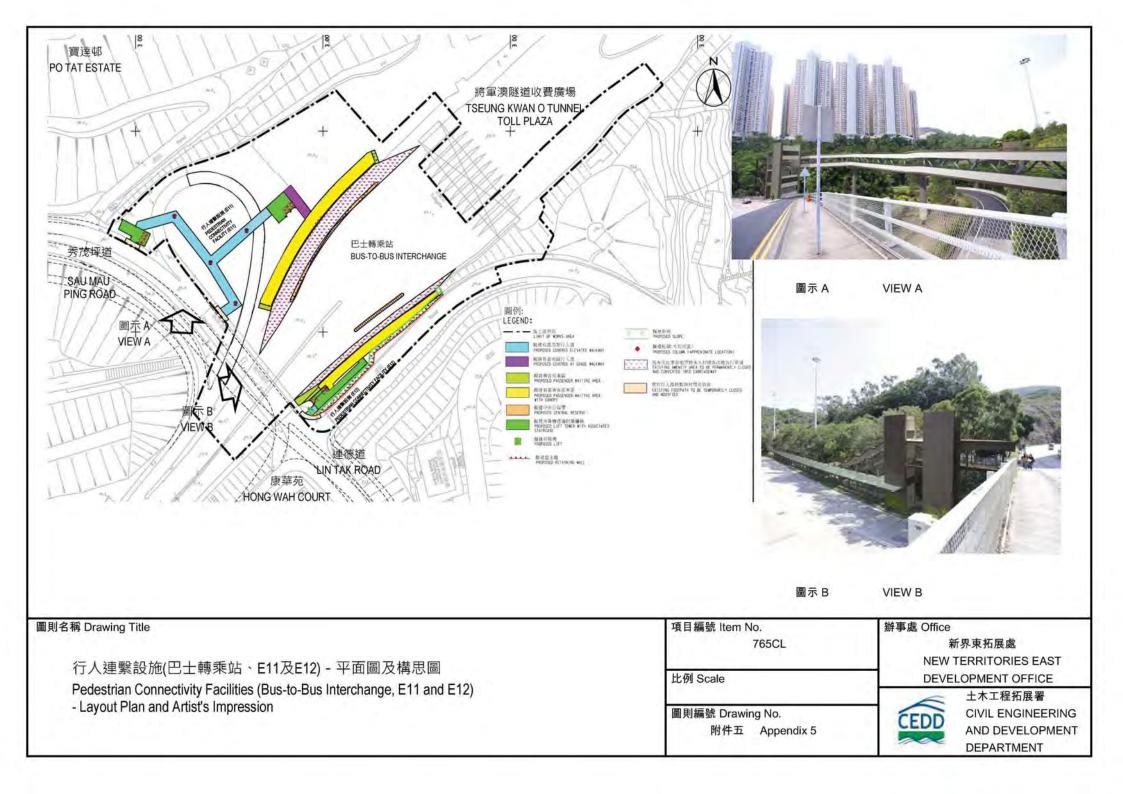
60328348

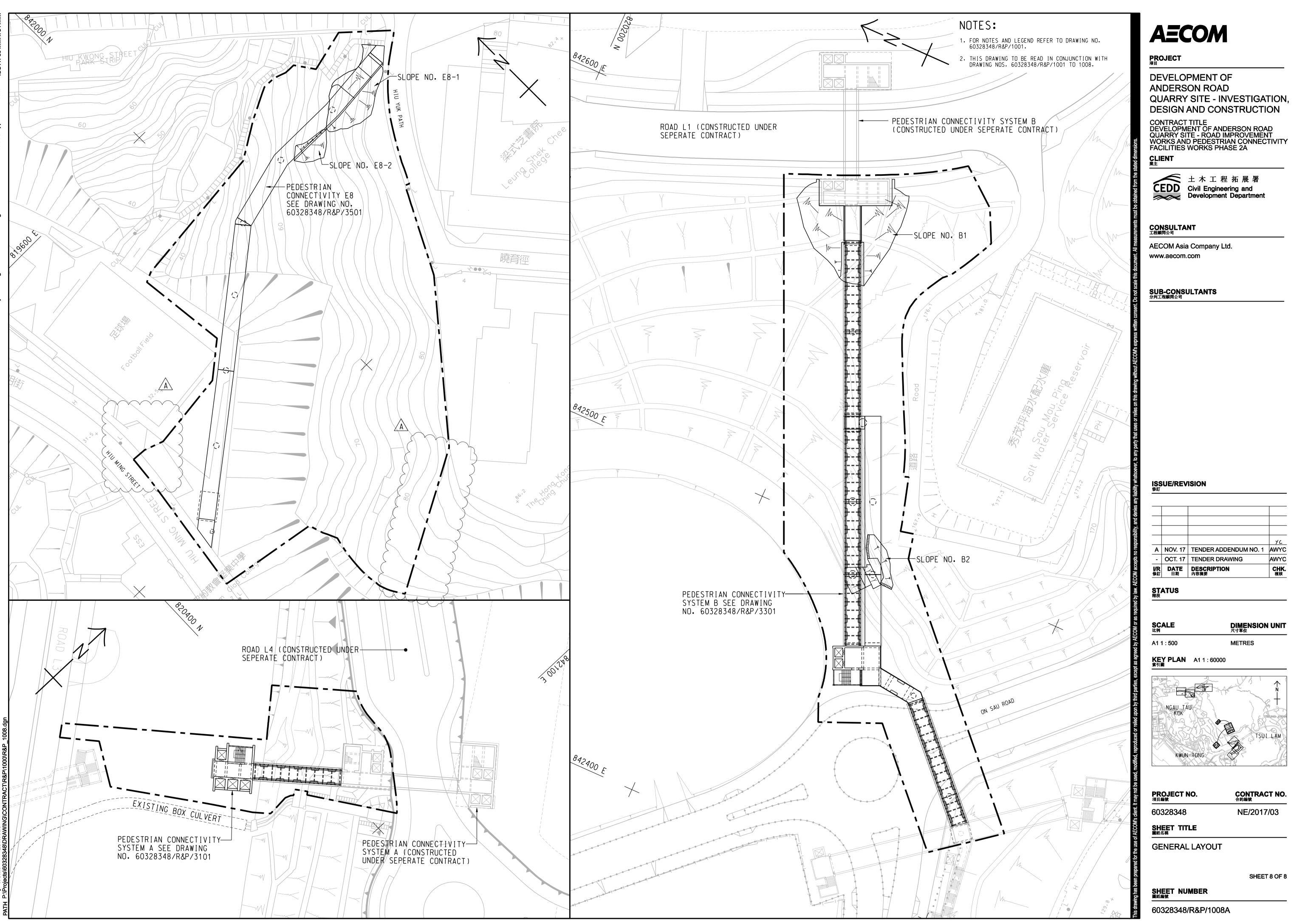
SHEET TITLE 圖紙名稱

SHEET NUMBER 圖紙編號 60328348/PC1/9501A



Layout plan of Contract 3 (NE/2017/03) (Non-Designated Area)





AECOM

ANDERSON ROAD QUARRY SITE - INVESTIGATION, **DESIGN AND CONSTRUCTION**

CHK. 複核

DIMENSION UNIT 尺寸單位

CONTRACT NO. 合約編號

NE/2017/03

SHEET 8 OF 8

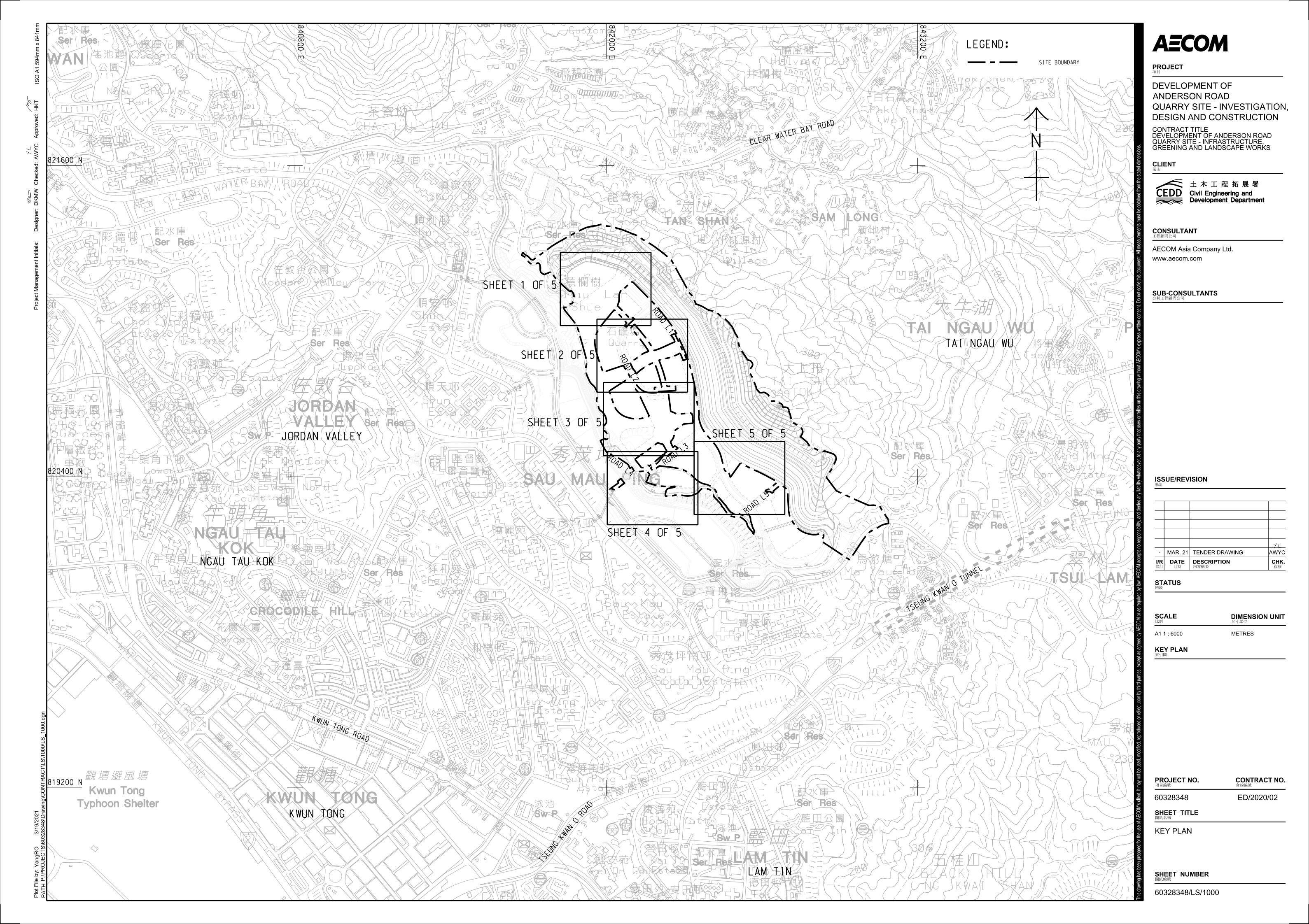
METRES

DEVELOPMENT OF

CEDD Contract No. NTE/07/2016
Environmental Team for Development of Anderson Road Quarry Site – Site Formation and Associated Infrastructure Works
Monthly Environmental Monitoring & Audit Report (October 2021)



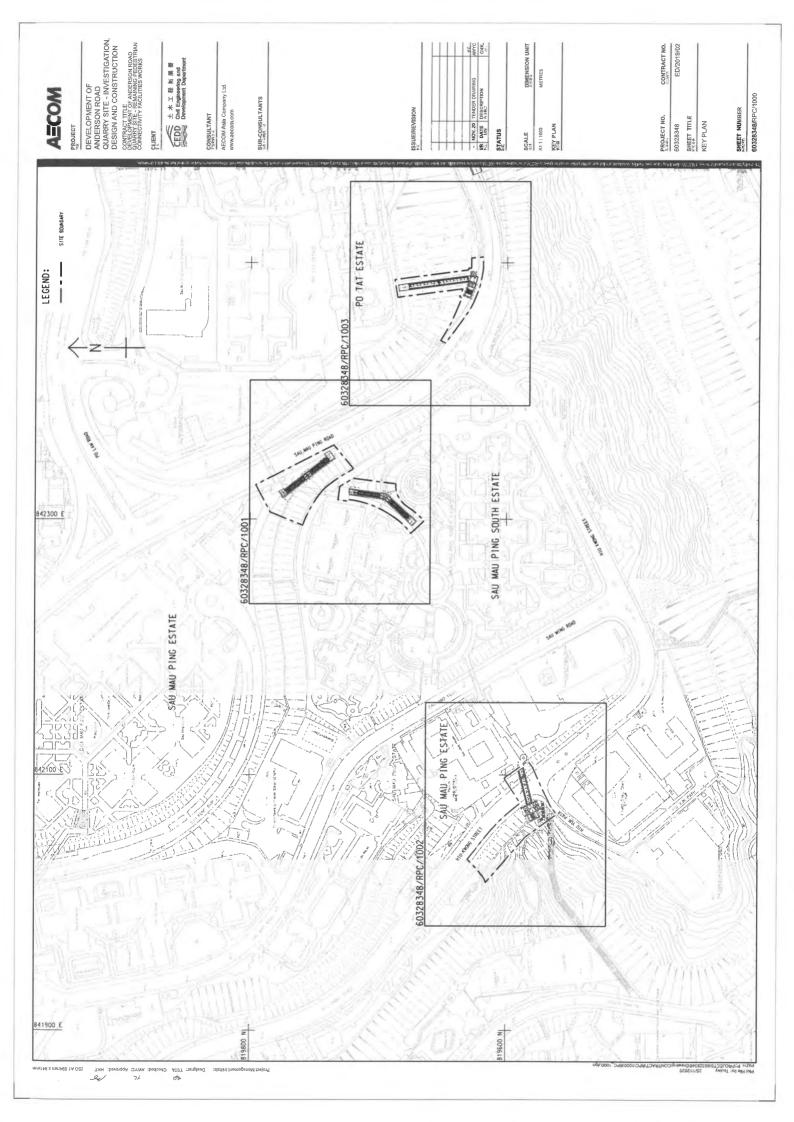
Layout plan of Contract 4 (ED/2020/02)

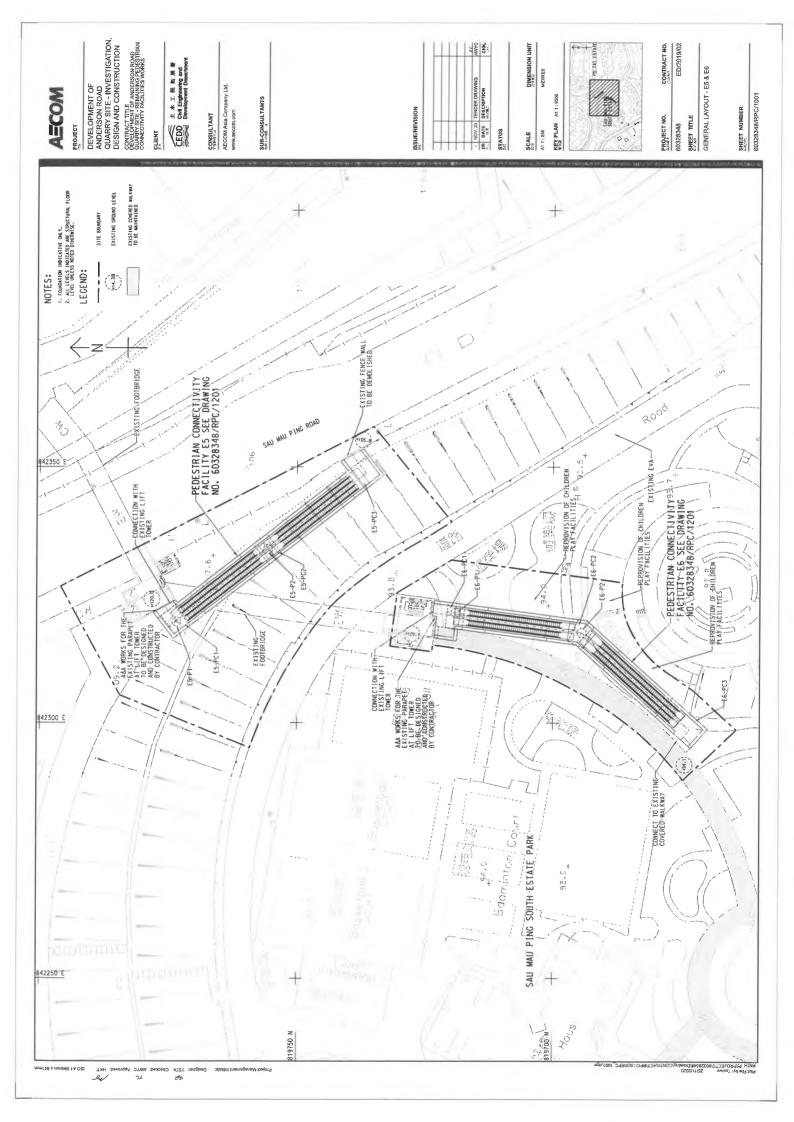


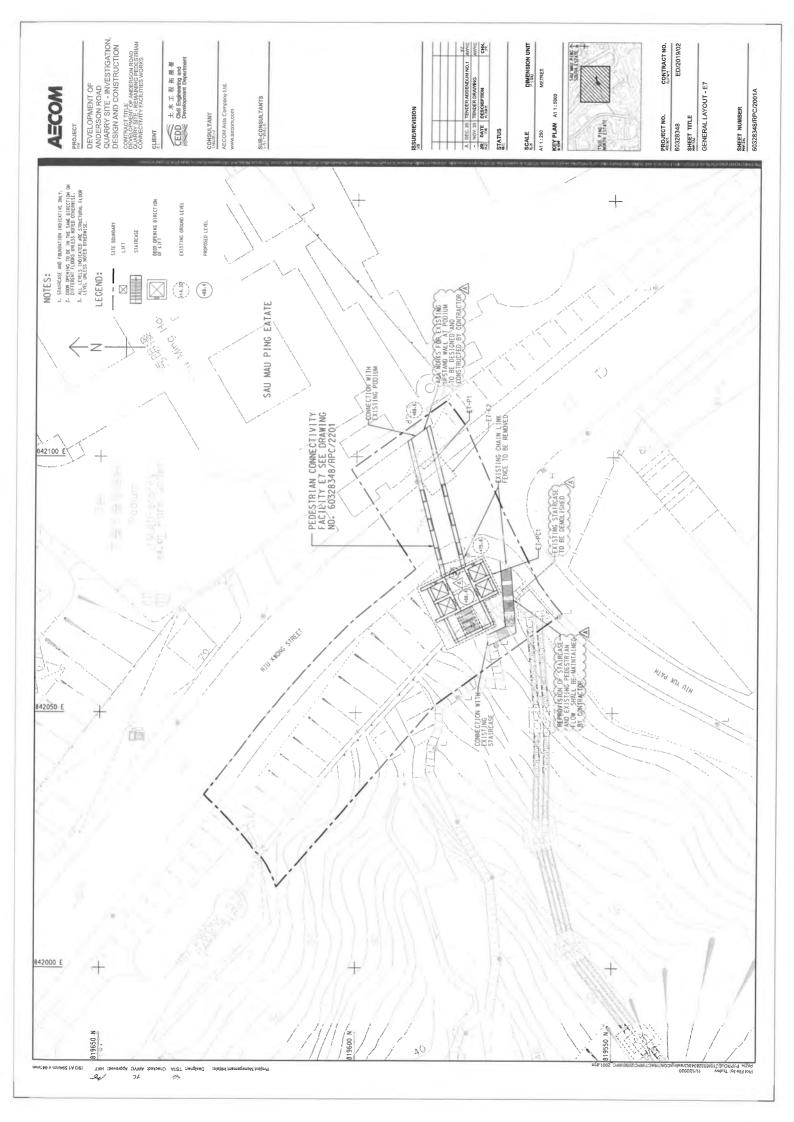
CEDD Contract No. NTE/07/2016
Environmental Team for Development of Anderson Road Quarry Site – Site Formation and Associated Infrastructure Works
Monthly Environmental Monitoring & Audit Report (October 2021)

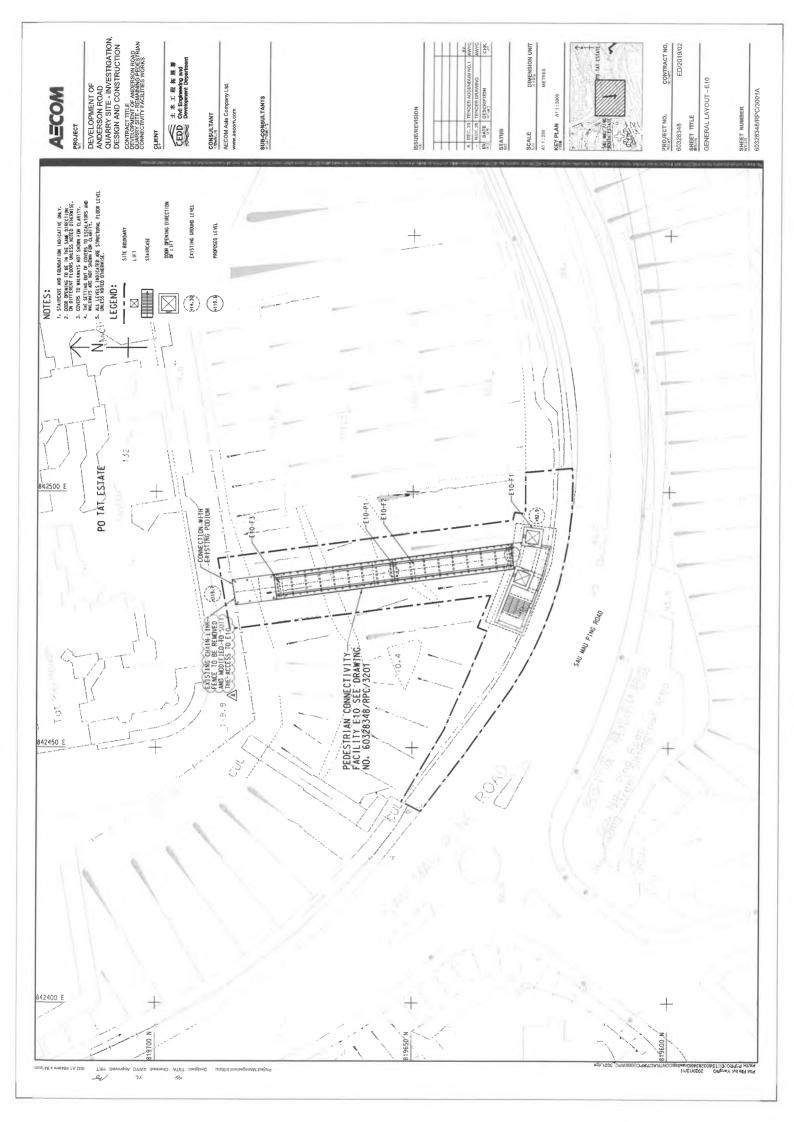


Layout plan of Contract 5 (ED/2019/02)









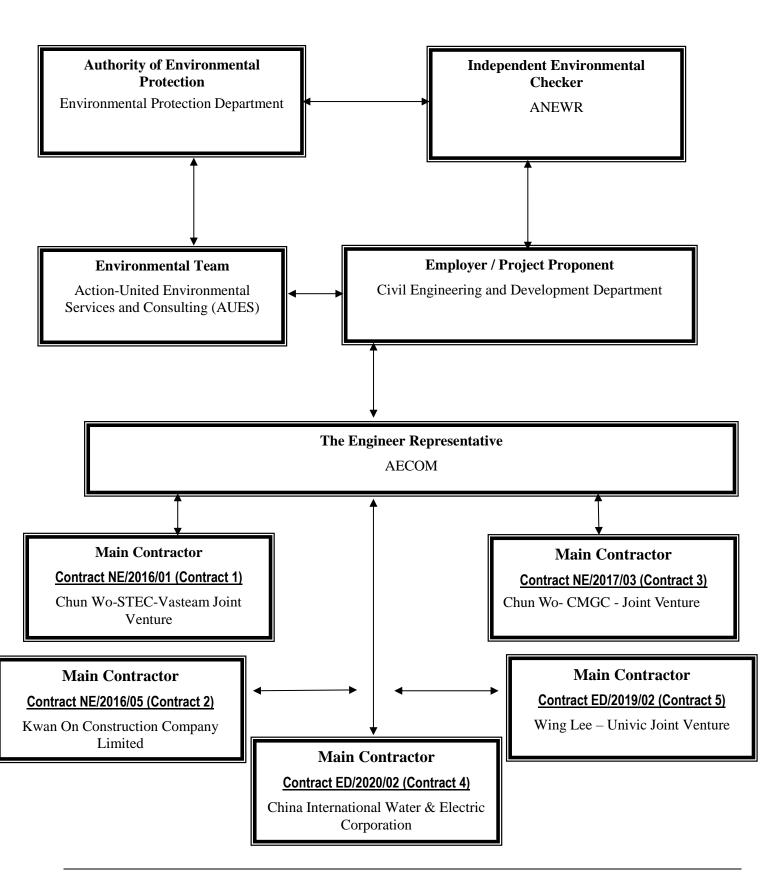


Appendix B

Project Organization Structure



Project Organization Structure





Contact Details of Key Personnel for Contract 1 - NE/2016/01

Organization	Project Role	Name of Key Staff	Tel No.	Fax No.
CEDD	Engineer	S W Lam, Sam	3842 7087	2739 0076
AECOM	Chief Resident Engineer	Lee, Yu Ching Paul	5723 6880	2473 3221
AECOM	Senior Resident Engineer	Li, Ling Tommy	9389 8792	2473 3221
ANEWR	Independent Environmental Checker	James Choi	2618 2836	3007 8648
CSVJV	Project Manager	William Leung	2638 7181	2744 6937
CSVJV	Site Agent	TY Leung	2638 7181	2744 6937
CSVJV	Project Environmental Manager	Jimmy Cheng	2638 7181	2744 6937
CSVJV	Environmental Officer	Ken Chu	2638 7181	2744 6937
AUES	Environmental Team Leader	T. W. Tam	2959 6059	2959 6079
AUES	Environmental Consultant	Nicola Hon	2959 6059	2959 6079
AUES	Environmental Consultant	Ben Tam	2959 6059	2959 6079

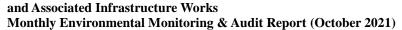
Legend:

CEDD (Employer) - Civil Engineering and Development Department

AECOM (Engineer) – AECOM Asia Co. Ltd.

CSVJV (Main Contractor) - Chun Wo-STEC-Vasteam Joint Venture

ANEWR (IEC) -ANewR Consulting Limited





Contact Details of Key Personnel for Contract 2 - NE/2016/05

Organization	Project Role	Name of Key Staff	Tel No.	Fax No.
CEDD	Engineer	S W Lam, Sam	3842 7087	2739 0076
AECOM	Chief Resident Engineer	Lee, Yu Ching Paul	5723 6880	2473 3221
AECOM	Senior Resident Engineer	Bill Hon	5599 1466	2473 3221
ANEWR	Independent Environmental Checker	James Choi	2618 2836	3007 8648
KOCCL	Project Director	Ambrose Kwong	2889 2675	2558 6900
KOCCL	Site Agent	Mr. Albert PK Ng	9150 1523	2558 6900
KOCCL	Safety and Environmental Manager	Joly C K Kwong	6111 5711	2558 6900
KOCCL	Environmental Officer	Ken Tam	9555 9958	-2558 6900
AUES	Environmental Team Leader	T. W. Tam	2959 6059	2959 6079
AUES	Environmental Consultant	Nicola Hon	2959 6059	2959 6079
AUES	Environmental Consultant	Ben Tam	2959 6059	2959 6079

Legend:

CEDD (Employer) - Civil Engineering and Development Department

AECOM (Engineer) – AECOM Asia Co. Ltd.

KOCCL (Main Contractor) -Kwan On Construction Company Limited

ANEWR (IEC) -ANewR Consulting Limited



Contact Details of Key Personnel for Contract 3 -NE/2017/03

Organization	Project Role	Name of Key Staff	Tel No.	Fax No.
CEDD	Engineer	S W Lam, Sam	3842 7087	2739 0076
AECOM	Chief Resident Engineer	Lee, Yu Ching Paul	5723 6880	2473 3221
AECOM	Senior Resident Engineer	Brad Chan	5506 0068	2473 3221
ANEWR	Independent Environmental Checker	James Choi	2618 2836	3007 8648
CW – CMGC - JV	Construction Manager	William Leung	9464 1392	3965 9900
CW – CMGC - JV	Site Agent	Yu, Chi Kuen Paul	94569819	3965 9900
CW – CMGC - JV	Environmental Officer	King Lam	9570 6187	3965 9900
CW – CMGC - JV	Environmental Supervisor	Anna Tsang	9333 8499	3965 9900
AUES	Environmental Team Leader	T. W. Tam	2959 6059	2959 6079
AUES	Environmental Consultant	Nicola Hon	2959 6059	2959 6079
AUES	Environmental Consultant	Ben Tam	2959 6059	2959 6079

Legend:

CEDD (Employer) - Civil Engineering and Development Department

AECOM (Engineer) – AECOM Asia Co. Ltd.

CW - CMGC - JV (Main Contractor) - Chun Wo- CMGC - Joint Venture

ANEWR (IEC) -ANewR Consulting Limited



Contact Details of Key Personnel for Contract 4 -ED/2020/02

Organization	Project Role	Name of Key Staff	Tel No.	Fax No.
CEDD	Engineer	S W Lam, Sam	3842 7087	2739 0076
AECOM	Chief Resident Engineer	Lee, Yu Ching Paul	5723 6880	2473 3221
AECOM	Senior Resident Engineer	Li, Ling Tommy	9389 8792	2473 3221
ANEWR	Independent Environmental Checker	James Choi	2618 2836	3007 8648
CIWEC	Project Director	Leung, Siu Ming Wilson	5135 6590	2508 0987
CIWEC	Site Agent	Tam. Wing San Wilson	9031 5600	2508 0987
CIWEC	Environmental Officer	Claudia Chiang	9851 7932	2508 0987
AUES	Environmental Team Leader	T. W. Tam	2959 6059	2959 6079
AUES	Environmental Consultant	Nicola Hon	2959 6059	2959 6079
AUES	Environmental Consultant	Ben Tam	2959 6059	2959 6079

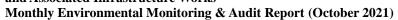
Legend:

CEDD (Employer) - Civil Engineering and Development Department

AECOM (Engineer) – AECOM Asia Co. Ltd.

CIWEC (Main Contractor) - China International Water & Electric Corporation

ANEWR (IEC) -ANewR Consulting Limited





Contact Details of Key Personnel for Contract 5 -ED/2019/02

Organization	Project Role	Name of Key Staff	Tel No.	Fax No.
CEDD	Engineer	S W Lam, Sam	3842 7087	2739 0076
AECOM	Chief Resident Engineer	Lee, Yu Ching Paul	9824 7016	2473 3221
AECOM	Senior Resident Engineer	Bill Hon	5599 1486	2473 3221
ANEWR	Independent Environmental Checker	James Choi	2618 2836	3007 8648
WL-UJV	Construction Manager	РН Но	9464 1392	2983 6640
WL-UJV	Site Agent	Lee Chi Wai	9255 7014	2983 6640
WL-UJV	Environmental Officer	Guo Liming	5723 9883	2983 6640
AUES	Environmental Team Leader	T. W. Tam	2959 6059	2959 6079
AUES	Environmental Consultant	Nicola Hon	2959 6059	2959 6079
AUES	Environmental Consultant	Ben Tam	2959 6059	2959 6079

Legend:

CEDD (Employer) - Civil Engineering and Development Department

AECOM (Engineer) – AECOM Asia Co. Ltd.

WL-UJV (Main Contractor) - Wing Lee - Univic Joint Venture

ANEWR (IEC) -ANewR Consulting Limited



Appendix C

Construction Programme

- (a) Contract 1 (NE/2016/01)
- (b) Contract 2 (NE/2016/05)
- (c) Contract 3 (NE/2017/03)
- (d) Contract 4 (ED/2020/02)
- (e) Contract 5 (ED/2019/02)

CEDD Contract No. NTE/07/2016
Environmental Team for Development of Anderson Road Quarry Site – Site Formation and Associated Infrastructure Works
Monthly Environmental Monitoring & Audit Report (October 2021)

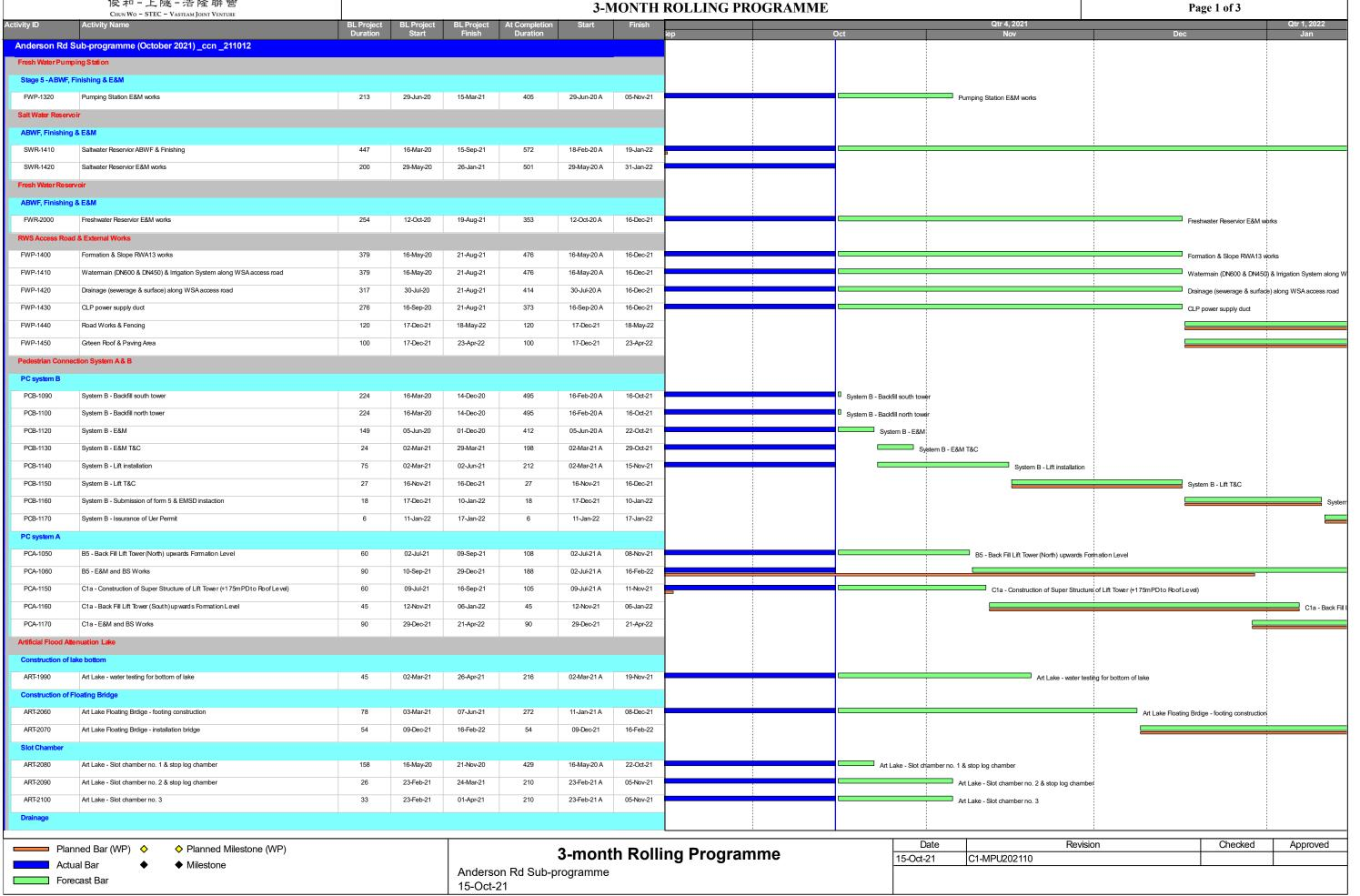


Contract 1 (NE/2016/01)



俊和-上隧-浩隆聯營

CONTRACT NO.NE/2016/01 SITE FORMATION AND INFRASTRUCTURE WORKS FOR DEVELOPMENT OF ANDERSON ROAD QUARRY SITE

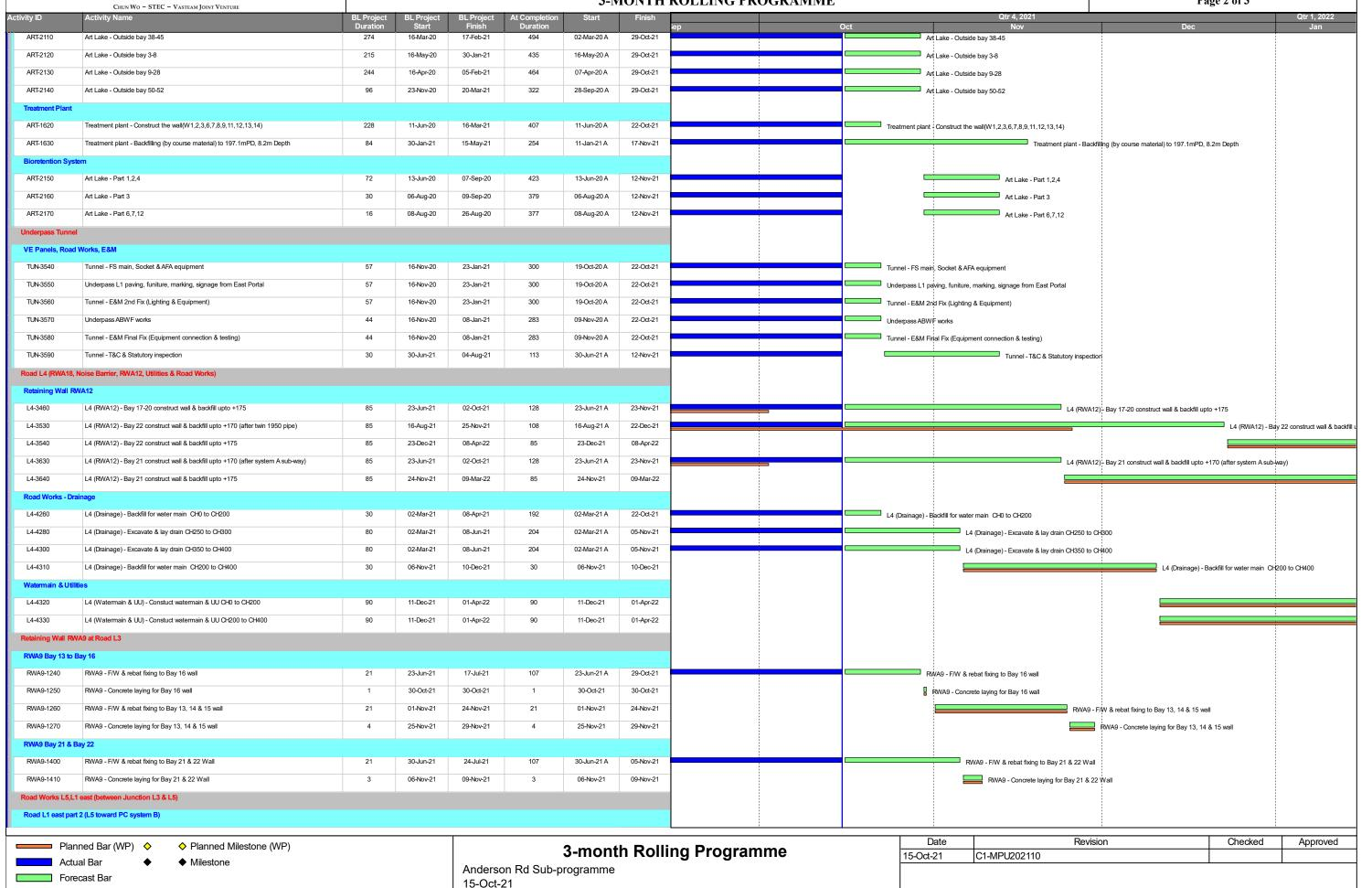




CONTRACT NO.NE/2016/01 SITE FORMATION AND INFRASTRUCTURE WORKS FOR DEVELOPMENT OF ANDERSON ROAD QUARRY SITE

3-MONTH ROLLING PROGRAMME

Page 2 of 3



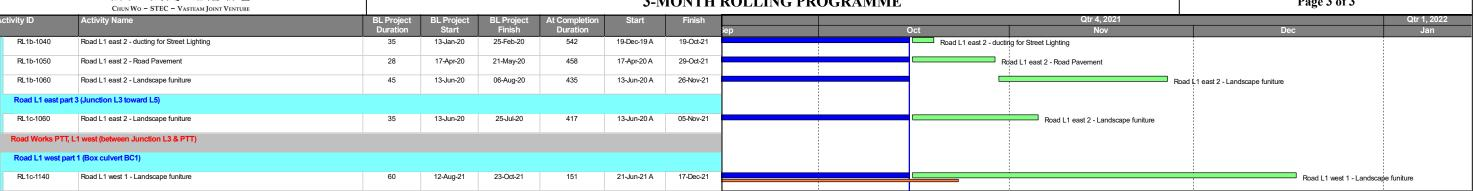


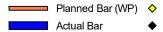
俊和-上隧-浩隆聨營

CONTRACT NO.NE/2016/01 SITE FORMATION AND INFRASTRUCTURE WORKS FOR DEVELOPMENT OF ANDERSON ROAD QUARRY SITE

3-MONTH ROLLING PROGRAMME

Page 3 of 3





♦ Planned Milestone (WP)

3-month Rolling Programme

DateRevisionCheckedApproved15-Oct-21C1-MPU202110

Actual Bar ♦ Mil
Forecast Bar


◆ Milestone


Anderson Rd Sub-programme 15-Oct-21



Contract 2 (NE/2016/05)


,








Contract 3 (NE/2017/03)





vity ID	Activity Name	Duration	Start	Finish
·				
CON40670	Slope replacement works cycle 2 (slope 326)	18	22-Oct-21	11-Nov-21
CON40690	Slope replacement works cycle 3 (slope 326)	18	22-Oct-21	11-Nov-21
CON43530	Remove working platform & site clearance	18	08-Nov-21	27-Nov-21
CON40710	Slope replacement works cycle 4 (slope 326)	15	12-Nov-21	29-Nov-21
CON41950	T&C and Statutory Inspection _PC-E8	30	01-Dec-21	07-Jan-22
Works Under Section 7A		365	08-Jan-22	07-Jan-23
CON41970	Establishment Works for Landscape Softworks in Section 7 (Portion G)	365	08-Jan-22	07-Jan-23
Pedestrian Connectivity F	Facility System A (SYA)	192	16-Sep-21 A	14-May-22
Construction Works		192	16-Sep-21 A	14-May-22
CON50290D	(NCE157) Inclement weather (21/7/2021 to 20/8/2021) on SysA	11	16-Sep-21 A	25-Sep-21
CON50492	Temporary electrical change to permanent electrical	42	21-Sep-21	11-Nov-21
CON50290E	(NCE166) Inclement weather (21/8/2021 to 20/9/2021) on Sys A	4	27-Sep-21	30-Sep-21
CON50270	Erect bridge steel frame for SYA	48	02-Oct-21	27-Nov-21
CON50330	ABWF works (lift tower & starcase)	96	02-Oct-21	26-Jan-22
	,			
CON50390	Install window (phase 2)	90	02-Oct-21	19-Jan-22
CON50370	Install window (phase 1)	90	02-Oct-21	19-Jan-22
CON50310	Construct deck slab, planter wall and roofing for SYA	84	29-Nov-21	12-Mar-22
CON50410	Lifts installation works in SYA-LT1A & SYA-LT1B	90	20-Jan-22	14-May-22
Pedestrian Connectivity F	Facility System B (SYB)	179	21-Jun-21 A	24-Feb-22
Construction Works		179	21-Jun-21 A	24-Feb-22
CON52170	Construct superstructure SYB-LT1	168	21-Jun-21 A	11-Feb-22
CON51450A	(NCE[TBA]) Unforseen gound condition affected install sheet pile	116	28-Jul-21 A	11-Dec-21
CON51730	Construct pile cap SYB-PC4 (52m3)	39	21-Sep-21	08-Nov-21
CON51790	TBA	42	21-Sep-21	11-Nov-21
			·	18-Nov-21
CON51690	Construct pile cap SYB-PC6 (120m3)	48	21-Sep-21	
CON51510	TBA	42	21-Sep-21	11-Nov-21
CON52110	Construct pier SYB-P3 (2 pour) & temporary LT1 support	42	09-Nov-21	29-Dec-21
CON52150	Construct pier SYB-P5 (3 pour)	72	09-Nov-21	07-Feb-22
CON51450B	(NCE[TBA]) Inclement weather (21/8/2021 to 20/9/2021) on Sys B PC1	4	13-Dec-21	16-Dec-21
CON51470	Excavate & install support at SYB-PC1 (108m3, 25m3/d, 1 team + 12d)	18	17-Dec-21	10-Jan-22
CON52230	Erect footbridge steel frame SYB-A1 to PC8 (A1 to P8)	18	30-Dec-21	20-Jan-22
CON51770	Construct pile cap SYB-PC1 (35m3)	36	11-Jan-22	24-Feb-22
Bus-Bus Interchange Pub	blic Toilet (BBI Toilet)	365	30-Sep-20 A	29-Sep-21
	10A - Establishment Works for Landscape Softworks in Section 10	365	30-Sep-20 A	29-Sep-21
CON43370	Establishment Works for Landscape Softworks in Section 10 (Portion FI)	365	30-Sep-20 A	29-Sep-21
CON43370	Latabilatifietit vvoira ioi Latiuscape autiworks in aection 10 (Portion FI)	303	30-3ep-20 A	29-3ep-21

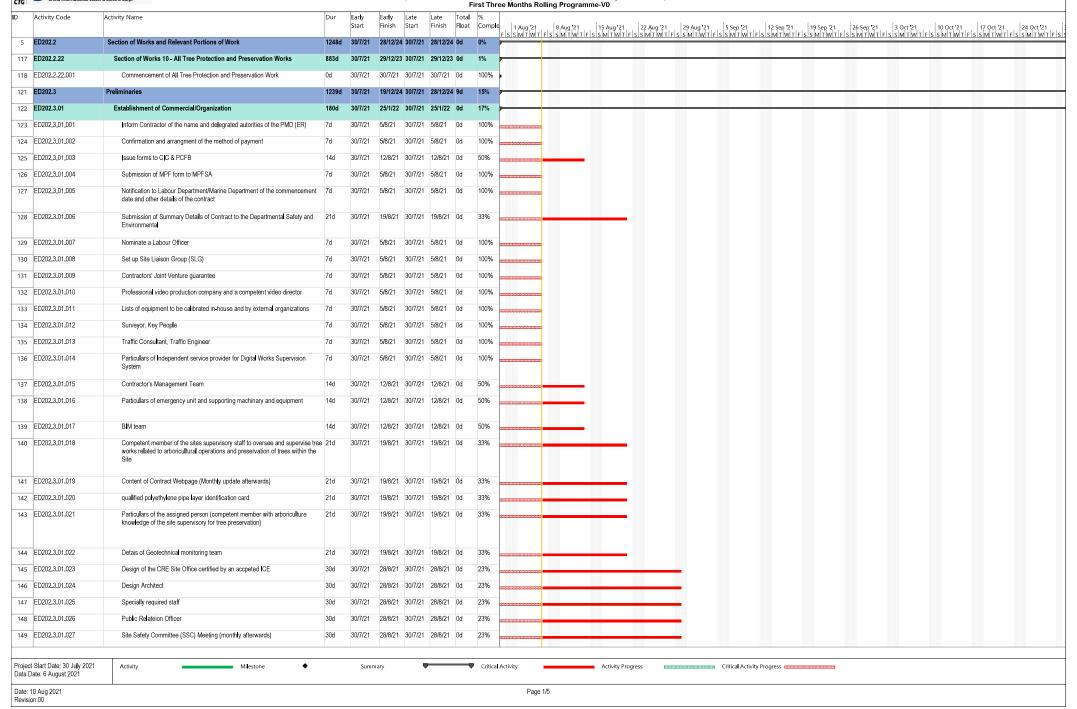


Contract 4 (ED/2020/02)

中国水利电力对外有限公司
China International Water & Electric Corp.

CEDD Contract No. ED/2020/02

Development of Anderson Road Quarry Site – Infrastructure, Greening and Landscape Works





Revision:00

CEDD Contract No. ED/2020/02

Development of Anderson Road Quarry Site – Infrastructure, Greening and Landscape Works First Three Months Rolling Programme-V0

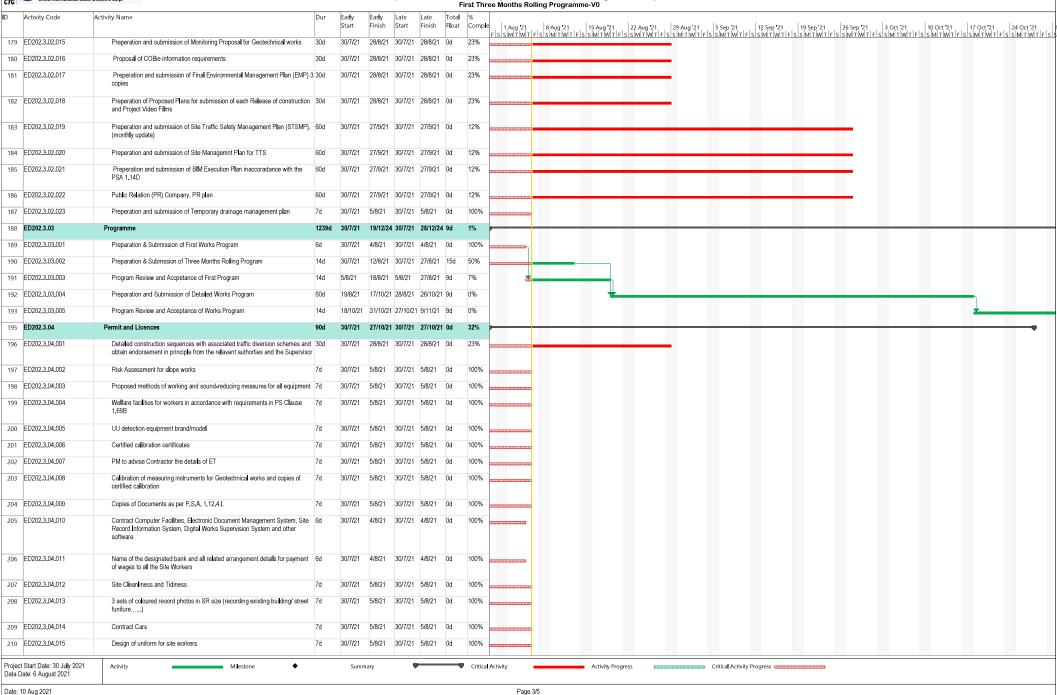
Activity Code Activity Name Dur Early Late Late Total % Finish Start Finish Float Comple 150 ED202.3.01.028 Meeting of the SSMC (monthly afterwards) 30d 30/7/21 28/8/21 30/7/21 28/8/21 0d 23% 151 ED202.3.01.029 Professional Indemnity Insurance in respect of Contractor's Design 60d 27/9/21 30/7/21 27/9/21 0d 12% 152 ED202.3.01.030 Proposed gasket material for waterworks 60d 27/9/21 30/7/21 27/9/21 0d 12% 30/7/21 153 ED202.3.01.031 27/9/21 30/7/21 27/9/21 0d 7 days advance notice of the date on which workers begin to wear Site uniform; 60d 30/7/21 12% Provide uniforms within 5 days after the design is accepted by PM 154 ED202.3.01.032 Book with a certification body the date of audit for ISO 9001:2015 certification 90d 27/10/21 30/7/21 27/10/21 0d 155 ED202.3.01.033 2 Engineering Graduates 3 Technician 90d 30/7/21 27/10/21 30/7/21 27/10/21 0d apprentices 156 ED202.3.01.034 27/10/21 30/7/21 27/10/21 0d Commissioning of DWSS 904 30/7/21 8% 157 ED202.3.01.035 Agree on the content and presentation of the dashboard of DWSS 90d 30/7/21 27/10/21 30/7/21 27/10/21 0d 158 ED202.3.01.036 Monthly collabration and information exchange of BIM 27/10/21 30/7/21 27/10/21 0d 159 ED202.3.01.037 Combined Services Drawing (CSD) and CBWD generated from BIM model 27/10/21 30/7/21 27/10/21 0d 8% 90d 30/7/21 160 ED202.3.01.038 Video script for Project Video Film 25/1/22 30/7/21 25/1/22 0d 4% 161 ED202.3.01.039 Employment of Construction Industry Council's Graduates (min. 4 graduates) 180d 30/7/21 25/1/22 30/7/21 25/1/22 0d 4% 162 ED202.3.01.040 4 staff members for contractor/ Subcontrctor to attend CIC BIM Training 180d 25/1/22 30/7/21 25/1/22 0d 163 ED202.3.01.041 Programmed requirement for acquisition of CSD products 5/8/21 30/7/21 5/8/21 0d 164 ED202.3.02 27/9/21 30/7/21 27/9/21 0d Plan & Proposals 165 ED202,3,02,001 Preperation and submission of Noise Mitigation Plan (3 hard copies, 2 30d 28/8/21 30/7/21 28/8/21 0d 30/7/21 electronic copies) 166 ED202.3.02.002 28/8/21 30/7/21 28/8/21 0d Preperation and submission of Waste Management Plan (WMP) 23% 167 ED202.3.02.003 Preperation and submission of Draft Construction Health and Safety Plan (3 7d 30/7/21 5/8/21 30/7/21 5/8/21 Dd 100% 168 ED202.3.02.004 Preperation and submission of Quality Policy statement and quality plan 7d 30/7/21 5/8/21 30/7/21 5/8/21 0d 100% 169 ED202.3.02.005 100% Preperation and submission of Hoarding plan 7d 30/7/21 5/8/21 30/7/21 5/8/21 0d 170 ED202.3.02.006 Preperation and submission of Draft Environmental Management Plan (EMP) 3 4d 30/7/21 2/8/21 30/7/21 2/8/21 0d 100% 171 ED202.3.02.007 30/7/21 12/8/21 30/7/21 12/8/21 0d Preperation of Proposal for the works to be carried out by the licensed plumber | 14d 50% 172 ED202.3.02.008 Tender requirements for suppliers of Plant and Materials, Equipment and 14d 30/7/21 12/8/21 30/7/21 12/8/21 0d 50% Insurance Proposal 173 ED202.3.02.009 Preperation of Proposal for arrangement for placement of storage 14d 30/7/21 12/8/21 30/7/21 12/8/21 0d 50% compartments/ drinking water facilities/ toilet/ hand-wash facilities/ showering/ rubbishbin/ workingshelter on Site 174 ED202.3.02.010 Preperation Proposal for security system 14d 30/7/21 12/8/21 30/7/21 12/8/21 0d 50% 175 ED202.3.02.011 Preperation and submission of DWSS proposal 21d 30/7/21 19/8/21 30/7/21 19/8/21 0d 176 ED202.3.02.012 Preperation and submission of Subcontractor Management Plan (SMP) 21d 19/8/21 30/7/21 19/8/21 0d 33% 30/7/21 177 ED202.3.02.013 Preperation and submission of Construction Health and Safety Plan (6 copies) 30d 28/8/21 30/7/21 28/8/21 0d 30/7/21 23% 178 ED202.3.02.014 Weather protection scheme 30d 30/7/21 28/8/21 30/7/21 28/8/21 0d 23% Project Start Date: 30 July 2021 Activity Milestone Summary Critical Activity Activity Progress Critical Activity Progress Data Date: 6 August 2021 Date: 10 Aug 2021 Page 2/5



Revision:00

CEDD Contract No. ED/2020/02

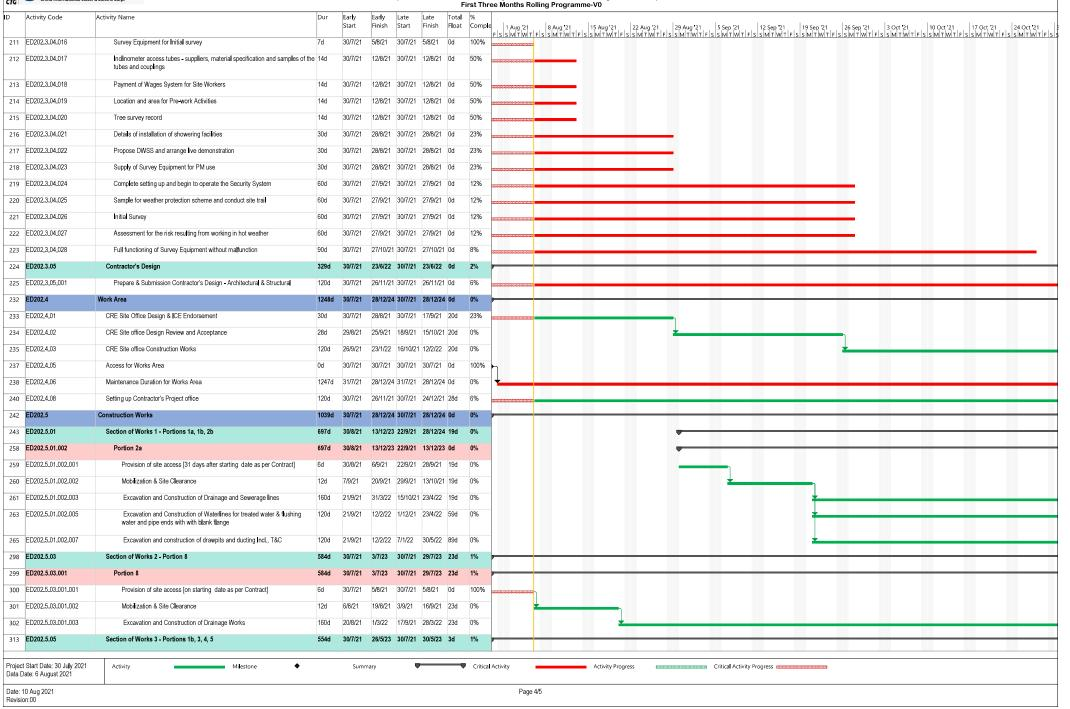
Development of Anderson Road Quarry Site – Infrastructure, Greening and Landscape Works

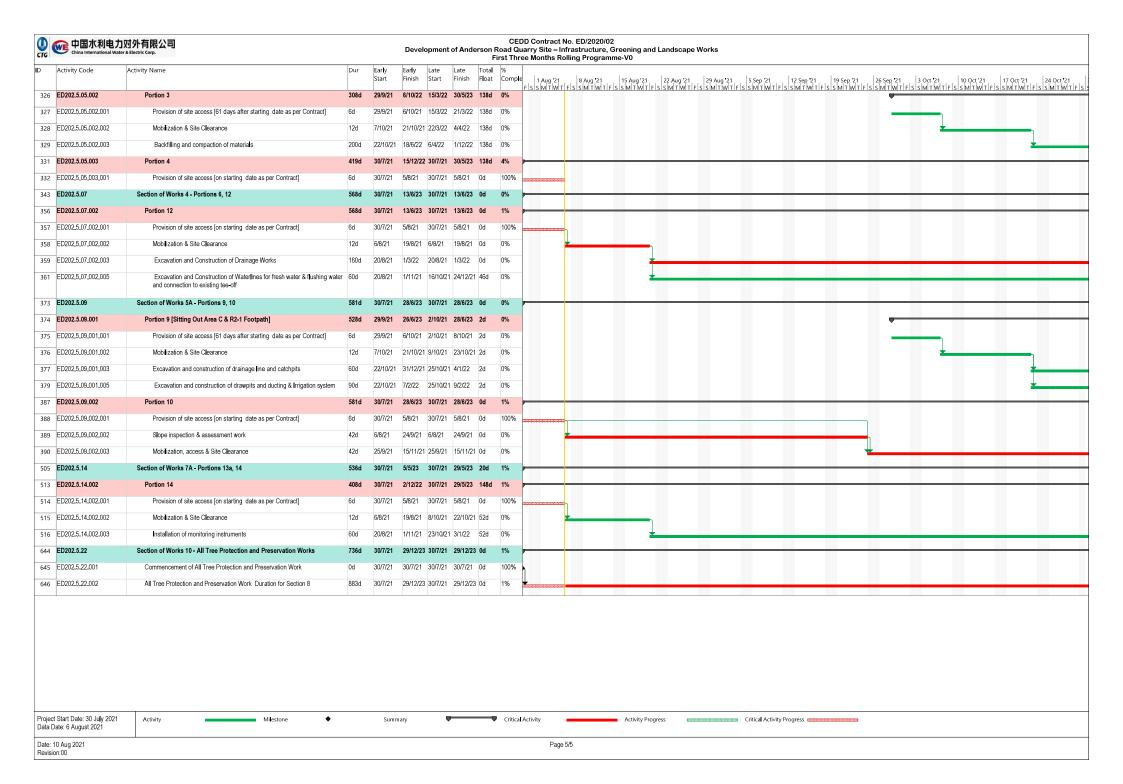




CEDD Contract No. ED/2020/02

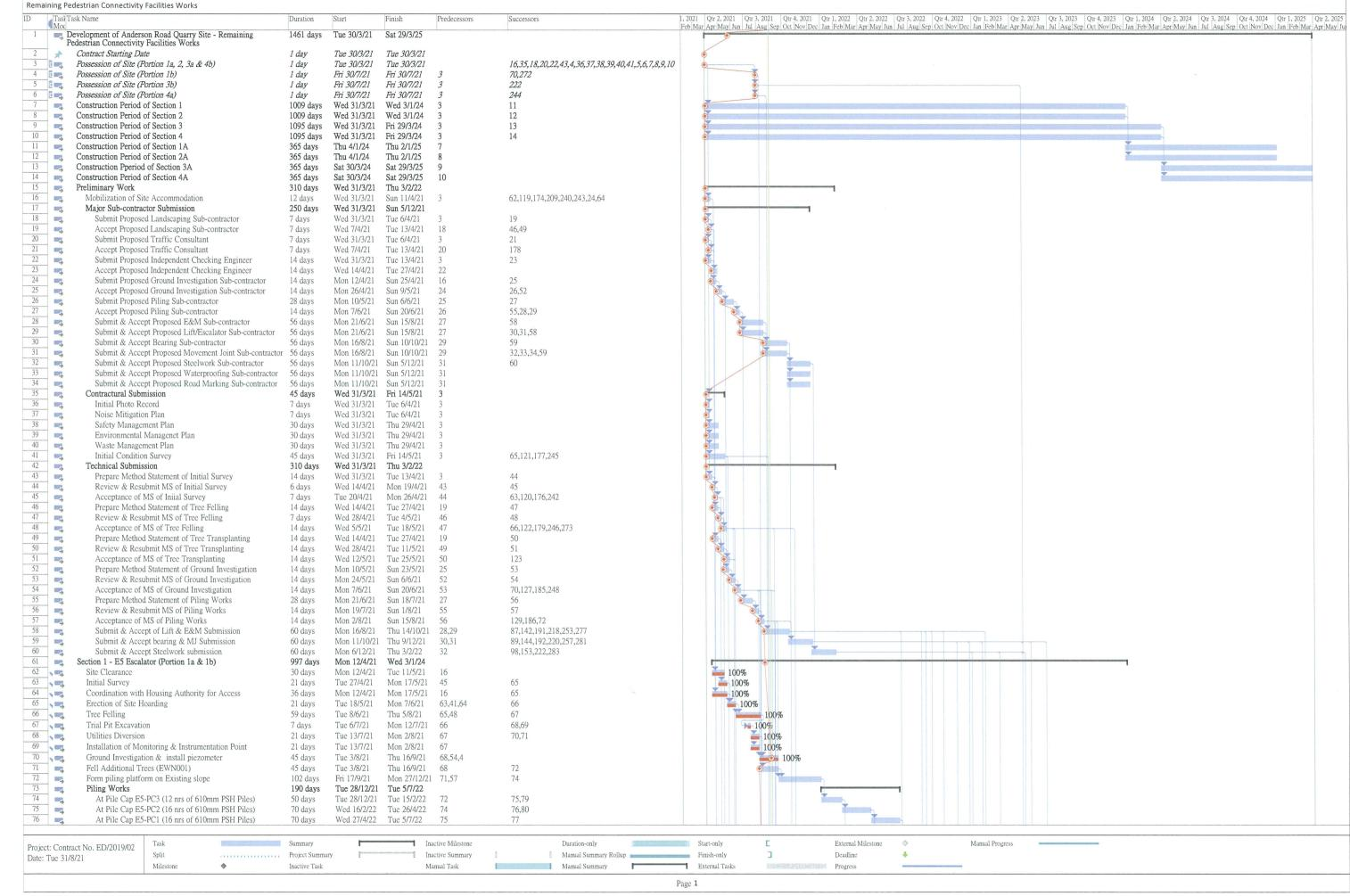
Development of Anderson Road Quarry Site – Infrastructure, Greening and Landscape Works









Contract 5 (NE/2019/02)





Moc	me	Duration	Start	Finish	Predecessors	Successors	1, 2021 Qtr 2, 2021 Qtr 3, 2021 Qtr 4, 2021 Qtr 4, 2021 Qtr 4, 2021 Qtr 1, 2022 Qtr 3, 2022 Qtr 4, 2022 Qtr 4, 2022 Qtr 4, 2023 Qtr 2, 2023 Qtr 3, 2023 Qtr 4, 2023 Qtr 4, 2023 Qtr 4, 2023 Qtr 1, 2024 Qtr 2, 2024 Qtr 3, 2024 Qtr 4, 2024 Qtr 3, 2024 Qtr 3, 2024 Qtr 3, 2024 Qtr 4, 2024 Qtr 3,
E E	rection of Canopy	60 days	Sun 5/3/23	Wed 3/5/23	151,60,150,152	163	The state of the s
	esign Submission and Approval of A&A Works	300 days	Wed 20/10/21			155	
	onnection of Existing lift tower	60 days			154	156	
	nstallation of Movement Joint	14 days	Sun 5/3/23	Sat 18/3/23	151,155	158	
	rdering of balustrades, barriers & architectural features	120 days	Sat 19/11/22	Sat 18/3/23		158	
	inishing Work	90 days	Sun 19/3/23	Fri 16/6/23	156,157	159,160	
	Backfill pile caps	60 days	Sat 17/6/23	Tue 15/8/23	158	161	
	'elemetry & Power Supply System	180 days	Sat 17/6/23	Wed 13/12/23			
	Construction of Pillar Box	21 days		Tue 5/9/23	159	163,164	
-	cocument & Delivery of E&M Material	150 days	Sun 9/4/23	Wed 6/9/23	163SF	100,107	
-	E & M Installation & Lighting Installation			Sat 4/11/23	151,161,153	167,162SF	
-		60 days	Wed 6/9/23				
7	Orainage & Misc. Road Works	60 days	Wed 6/9/23	Sat 4/11/23	161	165,166	
-	einstatement of park facilities	60 days	Sun 5/11/23	Wed 3/1/24	164	168	
La La	andscaping Works	60 days	Sun 5/11/23	Wed 3/1/24	164	168	
T T	esting & Commissioning	60 days	Sun 5/11/23	Wed 3/1/24	163	168	
5	Section 2 Completion	0 days	Wed 3/1/24	Wed 3/1/24	165,167,166	170	♦ 3/1
Secti	ion 2A - Establishment Work (Portion 2)	365 days	Thu 4/1/24	Thu 2/1/25			
-	stablishment Works	365 days	Thu 4/1/24	Thu 2/1/25	168	171	
-	ection 2A Completion	0 days	Thu 2/1/25	Thu 2/1/25	170		→ 2/1
= 50	ar compronen	o days	1114 2/1/23	1114 2/1/23			
Secti	ion 3 - E7 Bridge (Portion 3a & 3b)	1083 days	Mon 12/4/21	Eri 20/2/24			
					16	176	¥ 100%
7	Site Clearance	15 days		Mon 26/4/21	10	176	100%
	7 Lift Tower	1081 days			174.45	177	1 1 1 1 1 1 1 1 1 1 1 1 1 1 1 1 1 1 1
	Initial Survey	18 days	Tue 27/4/21	Fri 14/5/21	174,45	177	100%
1003	Erection of Site Hoarding	21 days	Sat 15/5/21	Fri 4/6/21	176,41	179,180	100%
- T	TTA for Site Entrance & Bus Stop Relocation	52 days			21	179	100%
	Tree Felling	93 days	Sat 5/6/21	Sun 5/9/21	177,48,178	182FF	•75%
100	Trial Pit Excavation	18 days	Sat 5/6/21	Tue 22/6/21	177	181	100%
===	Installation of Monitoring & Instrumentation Point	100 days	Wed 23/6/21	Thu 30/9/21	180	187	50%
10 J	Fell Additional Trees (P-T00260; PMI No.8)	42 days	Mon 26/7/21	Sun 5/9/21	179FF	185FF+5 days,183FF+5 days,184FF+5 days	
100 j	Street Light Relocation	42 days	Sat 31/7/21	Fri 10/9/21	182FF+5 days	186	
	Diversion of existing staircase	100 m 100 m	Sat 31/7/21 Sat 31/7/21	Fri 10/9/21	182FF+5 days	100	
		42 days				106	
m2	Installation Piezometer & Ground Investigation	35 days	Sat 7/8/21	Fri 10/9/21	54,182FF+5 days	186	
	Form piling platform on Existing slope	60 days	Sat 11/9/21	Tue 9/11/21	57,183,185	187	
	Piling Work (68 nrs of 323mm Mini-piles)	180 days	Wed 10/11/21		186,181	188	
mg,	Loading Test	30 days	Mon 9/5/22	Tue 7/6/22	187	189	
	Excavation of pile cap	90 days	Wed 8/6/22	Mon 5/9/22	188	190	
	Pile Cap Construction	45 days	Tue 6/9/22	Thu 20/10/22	189	191	
	Construction of Lift Tower (9 Pours)	210 days	Fri 21/10/22	Thu 18/5/23		192,194SS+150 days,195	
	Installation of Bearing	7 days	Fri 19/5/23	Thu 25/5/23		225	
	Fabrication of Lourves & Glazing		Fri 21/10/22	Sun 19/3/23	1/1,2/	194	
-		150 days			10100 150 1 102		
	Installation of Lourves & Glazing	120 days				198,202SS+60 days,200,203	
	Telemetry & Power Supply System	180 days	Fri 19/5/23	Tue 14/11/23		196	
mg,	Construction of Pillar Box	21 days		Tue 5/12/23	195		
	Procument & Delivery of Lift Material	150 days	Sat 18/2/23		198SF		
	Lift Installation	150 days	Tue 18/7/23	Thu 14/12/23	194	207,197SF	
ang.	Procument & Delivery of E&M Material	150 days	Sat 18/2/23	Tue 18/7/23	200SF		
	E & M Installation & Lighting Installation	196 days	Tue 18/7/23	Mon 29/1/24		207,199SF	
===	Ordering of balustrades, barriers & architectural features	120 days		Thu 18/5/23	and the second s	202	
	Finishing Work of Lift Tower	120 days	Fri 19/5/23		194SS+60 days,201		
	Waterpoofing & Installation of Fall Arrest System		Tue 18/7/23		19455+00 days,201	EV I	
		60 days				205	
100g	Removal of scaffolding	46 days	Sat 16/9/23	Tue 31/10/23		205	
3	Backfill and Reinstate existing slope	90 days		Mon 29/1/24		206	
	Underground drainage & water main works	60 days	Tue 30/1/24	Fri 29/3/24	205	234	
	Testing & Commissioning	60 days			200,198	234	
	7 Pier	1083 days	Mon 12/4/21	Fri 29/3/24			
==	Prepare & Endorse TTA scheme by TMLG	60 days		Thu 10/6/21	16	210	100%
	Application of Excavation Permit	180 days	Fri 11/6/21	Tue 7/12/21		211	30%
200 200 200 200 200 200 200 200 200 200	Implementation of TTA at carriageway	14 days		Tue 21/12/21		212	
=5							
	Installation of Monitoring & Instrumentation Point	7 days		Tue 28/12/21		213	
and a	Trial Pit Excavation	21 days		Tue 18/1/22		214,215	
	Relocation of street light post	21 days	Wed 19/1/22		213	216	
SIFE.	Utilities Diversion	150 days	Wed 19/1/22	Fri 17/6/22	213	216	
	Excavation of footing	180 days	Sat 18/6/22	Wed 14/12/22	215,214	217	Tomas de la constante de la co
115	Construction of Footing E7-F2	45 days			216	218	
	Construction of Pier E7-P1 (4 Poues)	90 days	Sun 29/1/23		217,58	220,222,219	
	Allowable for achievement of concrete strength	27 days	Sat 29/4/23		218	225	
	Installation of Bearing			Fri 5/5/23			
		7 days	Sat 29/4/23		218,59	225	
mg,	Submit & obtain BD's approval for A&A Works at Carpark		Mon 31/10/22		222SF	205 201 50	
WG,	Forming support for steel bridge at Carpark	7 days	Sat 29/4/23	Fri 5/5/23	218,60,5	225,221SF	
	Ordering of steel frame, roofing panels & fall arrest system		Sat 26/11/22			224	
=	Fabrication of Steel Bridge	60 days	Mon 27/3/23		225SF,223		
COPY.	Erection of Steel Bridge	28 days	Fri 26/5/23	Thu 22/6/23	220,222,219,192	226,224SF	
100g	Construction of Concrete slab	35 days	Fri 23/6/23	Thu 27/7/23		227,230	
7	Construction of Roofing System	60 days	Fri 28/7/23	Mon 25/9/23		228,231	
6075	Construction of Recording Official	oo uuys	111 2011123	111011 2317123	220	220,221	
=							
	Task	Summary	p	Inc	active Milestone	Duration-only	Start-only Friemal Milestone Manual Progress
Contract No), ED/2019/02	Summary Project Summa	arv		active Milestone	Duration-only Manual Summary Rollup	Start-only E External Milestone Manual Progress Finish-only Deadline
	D. ED/2019/02 Task Split Milestone	-	ary	1 Ina	active Milestone active Summary	Duration-only Manual Summary Rollup Manual Summary	





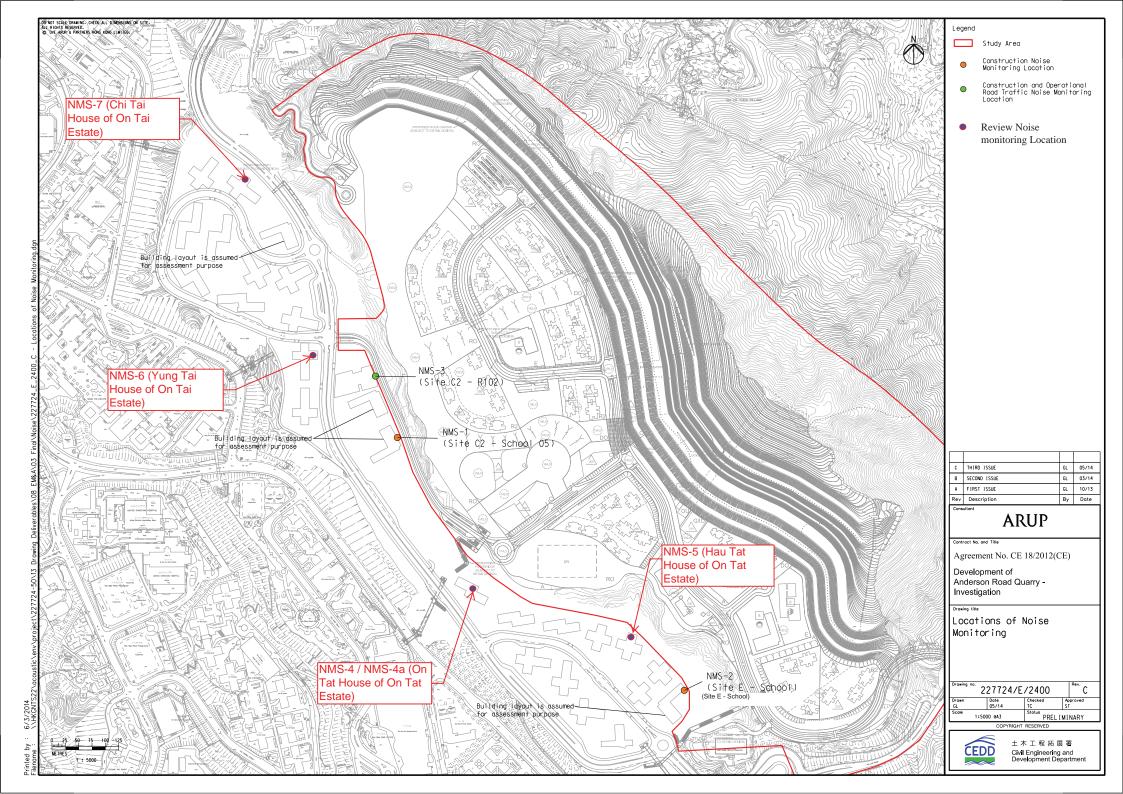
Appendix D

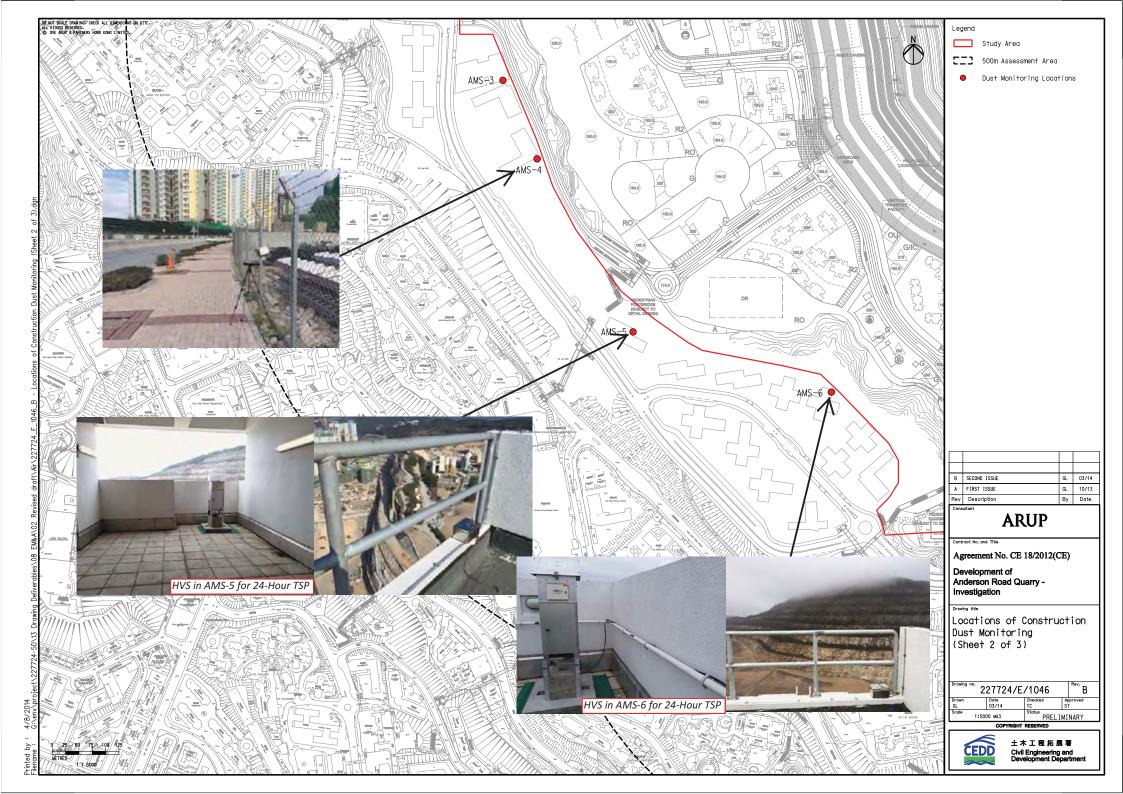
Monitoring Locations for Impact Monitoring

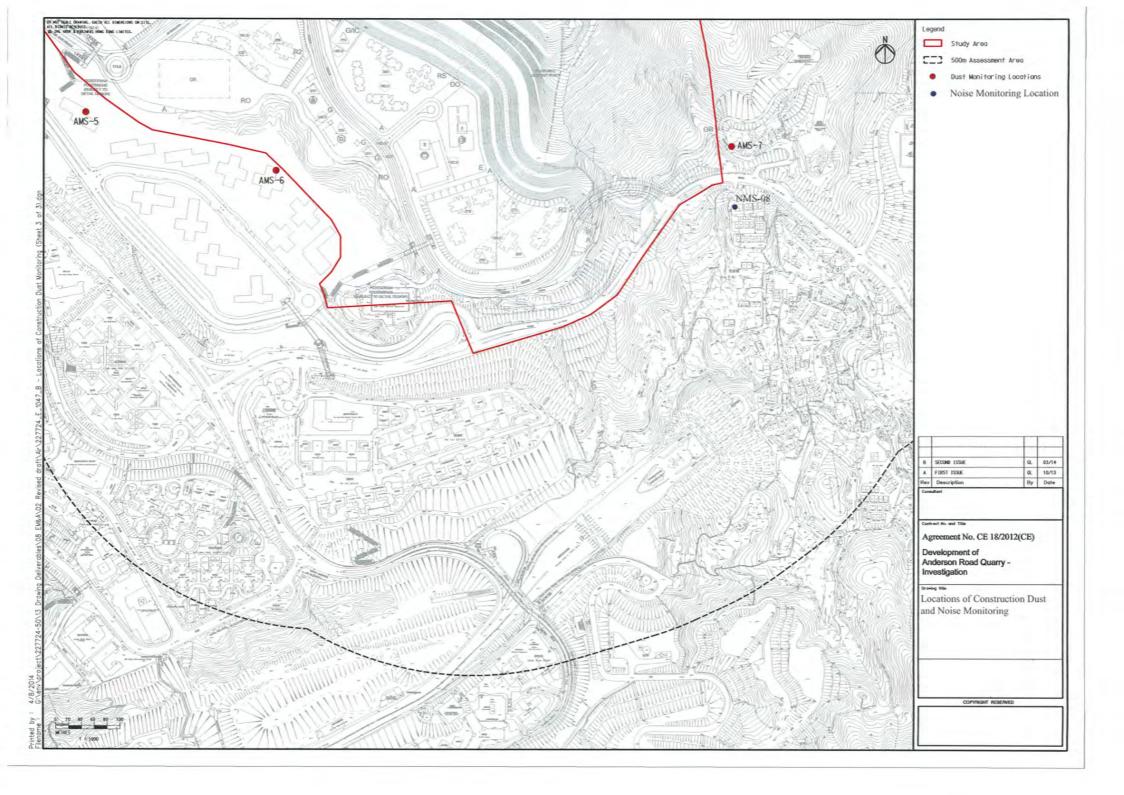


Monitoring Locations for Contract 1 (NE/2016/01)



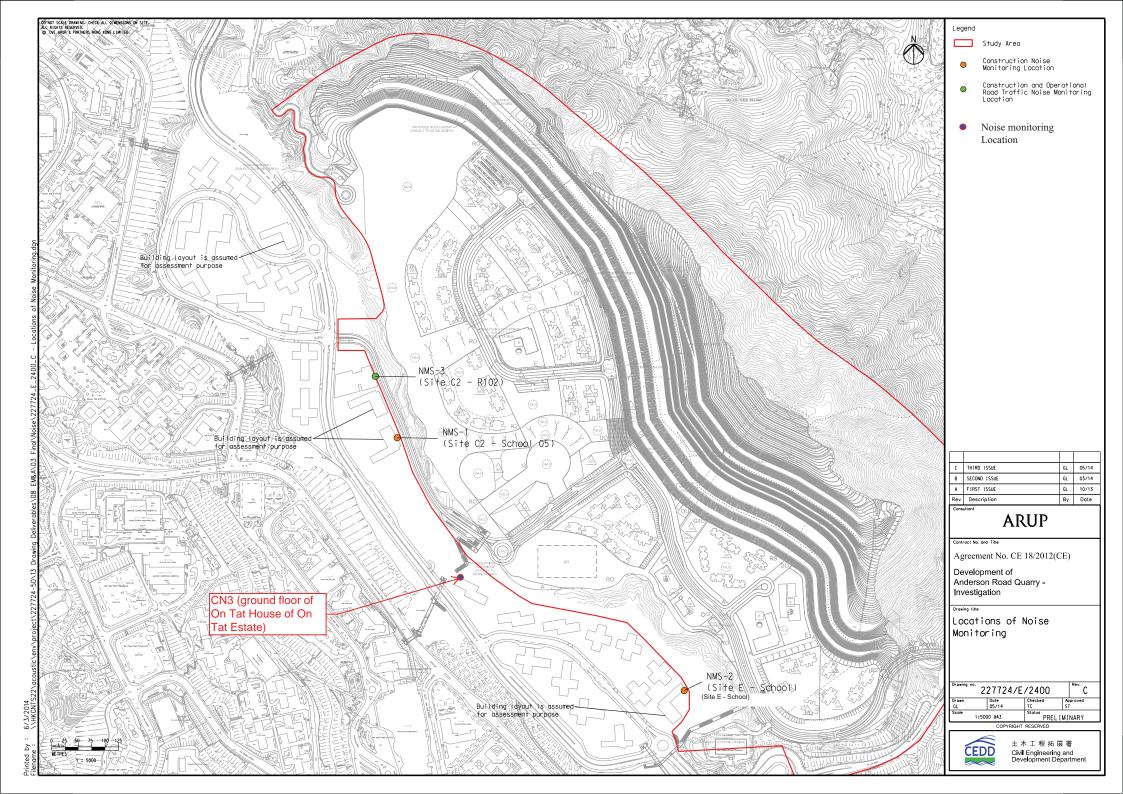


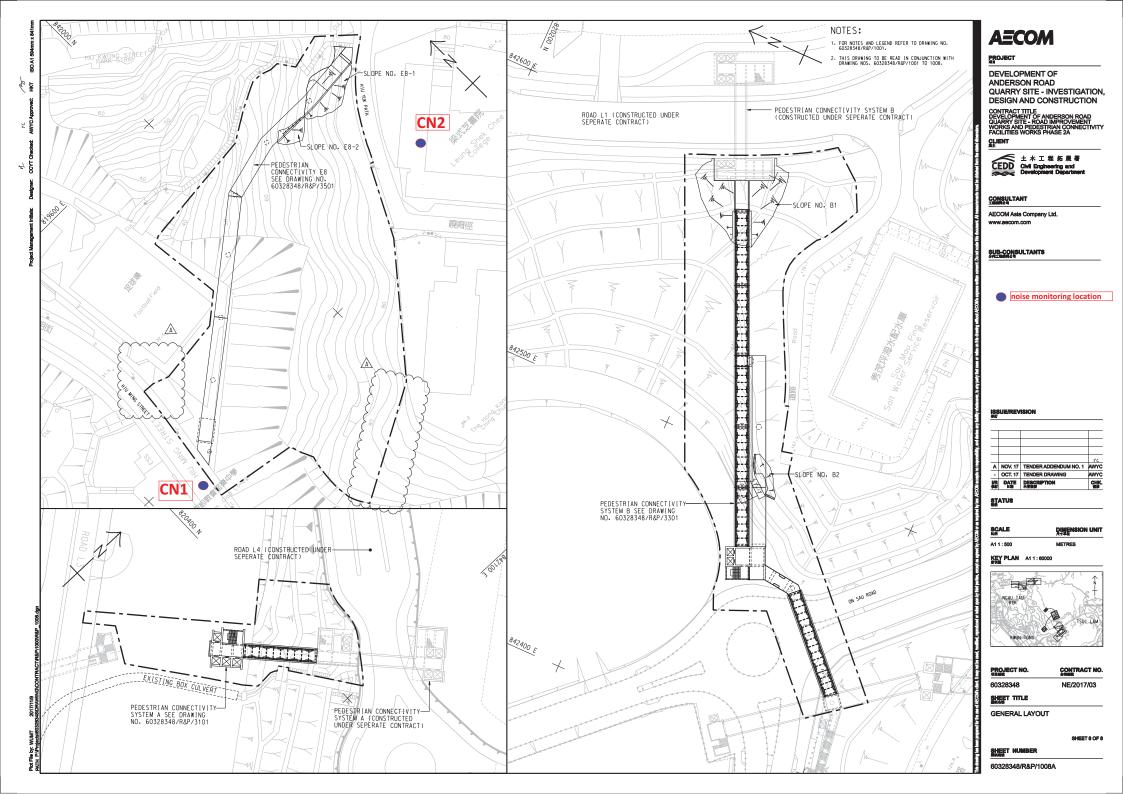






Monitoring Locations for Contract 3 (NE/2017/03)







Appendix E

Calibration Certificate of Monitoring Equipment and HOKLAS-accreditation Certificate of the Testing Laboratory

Location : Tan Shan Village No. 5 - 6Date of Calibration:30-Sep-21Location ID : AMS1aNext Calibration Date:30-Nov-21Model:TISCH High Volume Air Sampler TE-5170Technician: Mr. Fai So

CONDITIONS

Sea Level Pressure (hPa) Temperature (°C) 1008.1 30.3

Corrected Pressure (mm Hg)
Temperature (K)

756.075 303

CALIBRATION ORIFICE

Make-> TISCH
Model-> TE-5025A
Serial # -> 1941

Qstd Slope -> Qstd Intercept -> 2.10574 -0.00985

CALIBRATION

Plate	H20 (L)	H2O (R)	H20	Qstd	I	IC	LINEAR
No.	(in)	(in)	(in)	(m3/min)	(chart)	corrected	REGRESSION
18	6.3	6.3	12.6	1.671	50	49.43	Slope = 40.8503
13	5.4	5.4	10.8	1.548	46	45.48	Intercept = -18.7539
10	3.8	3.8	7.6	1.299	34	33.61	Corr. coeff. = 0.9971
7	2.7	2.7	5.4	1.096	25	24.72	
5	1.6	1.6	3.2	0.845	17	16.81	

Calculations:

Qstd = 1/m[Sqrt(H20(Pa/Pstd)(Tstd/Ta))-b]

IC = I[Sqrt(Pa/Pstd)(Tstd/Ta)]

Qstd = standard flow rate

IC = corrected chart respones

I = actual chart response

m = calibrator Qstd slope

b = calibrator Qstd intercept

Ta = actual temperature during calibration (deg K)

Pstd = actual pressure during calibration (mm Hg)

For subsequent calculation of sampler flow:

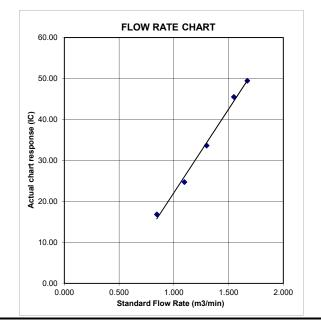
1/m((I)[Sqrt(298/Tav)(Pav/760)]-b)

m = sampler slope

b = sampler intercept

I = chart response

Tav = daily average temperature



Location: Oi Tat House Date of Calibration: 30-Sep-21
Location ID: AMS 5 Next Calibration Date: 30-Nov-21
Model:TISCH High Volume Air Sampler TE-5170 Technician: Mr. Fai So

CONDITIONS

Sea Level Pressure (hPa)
Temperature (°C)

1008.1 30.3

Corrected Pressure (mm Hg)
Temperature (K)

756.075 303

CALIBRATION ORIFICE

Make-> TISCH
Model-> TE-5025A
Serial # -> 1941

Qstd Slope -> Qstd Intercept ->

2.10574 -0.00985

CALIBRATION

Plate	H20 (L)	H2O (R)	H20	Qstd	Ι	IC	LINEAR
No.	(in)	(in)	(in)	(m3/min)	(chart)	corrected	REGRESSION
18	6.3	6.3	12.6	1.671	52	51.41	Slope = 39.3071
13	5.2	5.2	10.4	1.519	44	43.50	Intercept = -15.3729
10	3.8	3.8	7.6	1.299	36	35.59	Corr. coeff. = 0.9970
7	2.6	2.6	5.2	1.075	26	25.71	
5	1.5	1.5	3	0.818	18	17.80	

Calculations:

Qstd = 1/m[Sqrt(H20(Pa/Pstd)(Tstd/Ta))-b]

IC = I[Sqrt(Pa/Pstd)(Tstd/Ta)]

Qstd = standard flow rate

IC = corrected chart respones

I = actual chart response

m = calibrator Qstd slope

b = calibrator Qstd intercept

Ta = actual temperature during calibration (deg K

Pstd = actual pressure during calibration (mm Hg

For subsequent calculation of sampler flow:

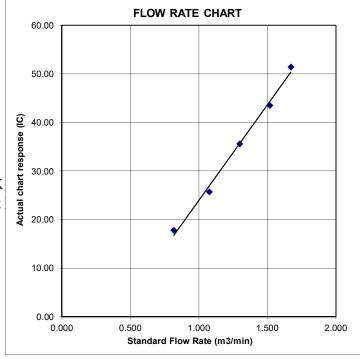
1/m((I)[Sqrt(298/Tav)(Pav/760)]-b)

m = sampler slope

b = sampler intercept

I = chart response

Tav = daily average temperature



Location: Hau Tat House Date of Calibration: 30-Sep-21 Location ID: AMS 6 Next Calibration Date: 30-Nov-21

Model:TISCH High Volume Air Sampler TE-5170 Technician: Mr. Fai So

CONDITIONS

Sea Level Pressure (hPa)
Temperature (°C)

1008.1 30.3 Corrected Pressure (mm Hg)
Temperature (K)

756.075 303

CALIBRATION ORIFICE

Make-> TISCH
Model-> TE-5025A
Serial # -> 1941

Qstd Slope -> Qstd Intercept ->

2.10574 -0.00985

CALIBRATION

Plate	H20 (L)	H2O (R)	H20	Qstd	I	IC	LINEAR
No.	(in)	(in)	(in)	(m3/min)	(chart)	corrected	REGRESSION
18	6.4	6.4	12.8	1.684	52	51.41	Slope = 40.7175
13	5.2	5.2	10.4	1.519	46	46.00	Intercept = -16.7687
10	3.8	3.8	7.6	1.299	36	35.59	Corr. coeff. = 0.9991
7	2.7	2.7	5.4	1.096	28	27.68	
5	1.6	1.6	3.2	0.845	18	17.80	

Calculations:

Qstd = 1/m[Sqrt(H20(Pa/Pstd)(Tstd/Ta))-b]

IC = I[Sqrt(Pa/Pstd)(Tstd/Ta)]

Qstd = standard flow rate

IC = corrected chart response

I = actual chart response

m = calibrator Qstd slope

b = calibrator Qstd intercept

Ta = actual temperature during calibration (deg K

Pstd = actual pressure during calibration (mm Hg

For subsequent calculation of sampler flow:

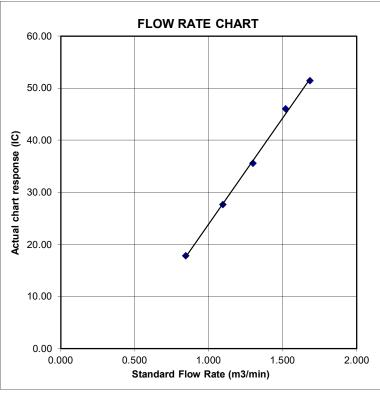
1/m((I)[Sqrt(298/Tav)(Pav/760)]-b)

m = sampler slope

b = sampler intercept

I = chart response

Tay = daily average temperature



Location: Ma Yau Tong Village Date of Calibration: 30-Sep-21
Location ID: AMS 7 Next Calibration Date: 30-Nov-21

Model:TISCH High Volume Air Sampler TE-5170 Technician: Mr. Fai So

CONDITIONS

Sea Level Pressure (hPa) Temperature (°C) 1008.1 30.3

Corrected Pressure (mm Hg)
Temperature (K)

756.075 303

CALIBRATION ORIFICE

Make-> TISCH
Model-> TE-5025A
Serial # -> 1941

Qstd Slope -> Qstd Intercept ->

2.10574 -0.00985

CALIBRATION

Plate	H20 (L)	H2O (R)	H20	Qstd	I	IC	LINEAR
No.	(in)	(in)	(in)	(m3/min)	(chart)	corrected	REGRESSION
18	6.5	6.5	13	1.698	52	51.41	Slope = 40.1735
13	5.5	5.5	11	1.562	48	47.46	Intercept = -16.0898
10	3.7	3.7	7.4	1.282	36	35.59	Corr. coeff. = 0.9992
7	2.7	2.7	5.4	1.096	28	27.68	
5	1.6	1.6	3.2	0.845	18	17.80	

Calculations:

Qstd = 1/m[Sqrt(H20(Pa/Pstd)(Tstd/Ta))-b]

IC = I[Sqrt(Pa/Pstd)(Tstd/Ta)]

Qstd = standard flow rate

IC = corrected chart respones

I = actual chart response

m = calibrator Qstd slope

b = calibrator Qstd intercept

Ta = actual temperature during calibration (deg K)

Pstd = actual pressure during calibration (mm Hg)

For subsequent calculation of sampler flow:

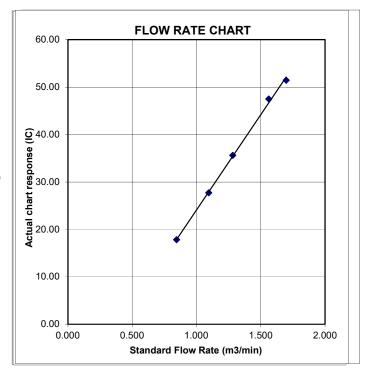
1/m((I)[Sqrt(298/Tav)(Pav/760)]-b)

m = sampler slope

b = sampler intercept

I = chart response

Tav = daily average temperature



ALS Technichem (HK) Pty Ltd

ALS Laboratory Group

ANALYTICAL CHEMISTRY & TESTING SERVICES



SUB-CONTRACTING REPORT

HK2111340 : MR BEN TAM WORK ORDER CONTACT

CLIENT : ACTION UNITED ENVIRONMENT

SERVICES AND CONSULTING

: RM A 20/F., GOLD KING IND BLDG, NO. 35-41 **ADDRESS** SUB-BATCH : 1

> DATE RECEIVED : 17-MAR-2021 TAI LIN PAI ROAD, KWAI CHUNG, N.T. HONG DATE OF ISSUE : 16-APR-2021

KONG

PROJECT NO. OF SAMPLES: 1

CLIENT ORDER

General Comments

Samples(s) was/ were submitted by client. Sample(s) arrived laboratory in ambient condition. The result(s) related only to the item(s) tested.

Sample information (Project name, Sample ID, Sampling date/time, etc.) is provided by client.

Calibration was subcontracted to and analysed by Action United Environmental Services & Consulting.

Signatories

This document has been signed by those names that appear on this report and are the authorised signatories

Sianatories Position

Richard Fung Managing Director

This is the Final Report and supersedes any preliminary report with this batch number.

All pages of this report have been checked and approved for release.

: HK2111340 WORK ORDER

SUB-BATCH

: 1 : ACTION UNITED ENVIRONMENT SERVICES AND CONSULTING CLIENT

PROJECT



ALS Lab	Client's Sample ID	Sample Type	Sample Date	External Lab Report No.
HK2111340-001	S/N: 3Y6501	AIR	17-Mar-2021	S/N: 3Y6501

Equipment Verification Report (TSP)

Equipment Calibrated:

Type: Laser Dust monitor

Manufacturer: Sibata LD-3B

Serial No. 3Y6501

Equipment Ref: EQ111

Job Order HK2111340

Standard Equipment:

Standard Equipment: Higher Volume Sampler

Location & Location ID: AUES office (calibration room)

Equipment Ref: HVS 018

Last Calibration Date: 13 January 2021

Equipment Verification Results:

Verification Date: 12 March 2021

Hour	Time	Mean Temp °C	Mean Pressure (hPa)	Concentration in mg/m³ (Standard Equipment)	Total Count (Calibrated Equipment)	Count/Minute (Total Count/60min)
2hr01min	09:30 ~ 11:31	22.0	1018.6	0.023	1852	15.3
2hr01min	11:35 ~ 11:36	22.0	1018.6	0.044	2317	19.1
2hr	11:40 ~ 13:40	22.0	1018.6	0.039	2013	16.8

Sensitivity Adjustment Scale Setting (Before Calibration)
Sensitivity Adjustment Scale Setting (After Calibration)

657 (CPM) 650 (CPM)

Linear Regression of Y or X

 Slope (K-factor):
 0.0022

 Correlation Coefficient (R)
 0.9507

Date of Issue 15 March 2021

Remarks:

- 1. **Strong** Correlation (R>0.8)
- 2. Factor 0.0022 should be apply for TSP monitoring

*If R<0.5, repair or re-verification is required for the equipment

0.05						
0.045					•	
0.04				•		
0.035				/		
0.03				$-\!\!/-$		
0.025			-/	•		
0.02			$-\!\!/-$			
0.015		/	У			
0.01		$-\!\!/-$		$R^2 = 0.9$	039	
0.005						
0 4	/		-	-		
	0	5	10	15	20	25
	0.045 - 0.04 - 0.035 - 0.03 - 0.025 - 0.015 - 0.01 - 0.005 - 0.005	0.045 0.04 0.035 0.03 0.025 0.02 0.015 0.01 0.005	0.045 0.04 0.035 0.03 0.025 0.02 0.015 0.01 0.005	0.045 0.04 0.035 0.03 0.025 0.02 0.015 0.01 0.005 0	0.045 0.04 0.035 0.03 0.025 0.02 0.015 0.01 0.005 0	0.045 0.04 0.035 0.03 0.025 0.02 0.015 0.01 0.01 0.005 0.01 0.005 0.01 0.005 0.01 0.01 0.005 0.01

Operator : Fai So Signature : Date : 15 March 2021

QC Reviewer: Ben Tam Signature: Date: 15 March 2021

TSP SAMPLER CALIBRATION CALCULATION SPREADSHEET

Location: Gold King Industrial Building, Kwai Chung Date of Calibration: 13-Jan-21 Location ID: Calibration Room Next Calibration Date: 13-Apr-21

CONDITIONS

Sea Level Pressure (hPa)

1019.8 Temperature (°C) 13.4

Corrected Pressure (mm Hg) Temperature (K)

764.85 286

CALIBRATION ORIFICE

Make-> TISCH Model-> 5025A

Calibration Date-> 7-Feb-20

Qstd Slope -> Qstd Intercept -> Expiry Date->

2.03014 -0.04616 7-Feb-21

CALIBRATION

Plate	H20 (L)	H2O (R)	H20	Qstd	I	IC	LINEAR
No.	(in)	(in)	(in)	(m3/min)	(chart)	corrected	REGRESSION
18	6.3	6.3	12.6	1.812	55	56.28	Slope = 39.9777
13	5.1	5.1	10.2	1.633	49	50.14	Intercept = -15.3902
10	4	4	8.0	1.448	42	42.98	Corr. coeff. = 0.9972
8	2.6	2.6	5.2	1.172	32	32.75	
5	1.8	1.8	3.6	0.979	22	22.51	

Calculations:

Qstd = 1/m[Sqrt(H20(Pa/Pstd)(Tstd/Ta))-b]

IC = I[Sqrt(Pa/Pstd)(Tstd/Ta)]

Ostd = standard flow rate

IC = corrected chart response

I = actual chart response

m = calibrator Qstd slope

b = calibrator Qstd intercept

Ta = actual temperature during calibration (deg K)

Pstd = actual pressure during calibration (mm Hg)

For subsequent calculation of sampler flow:

1/m((I)[Sqrt(298/Tav)(Pav/760)]-b)

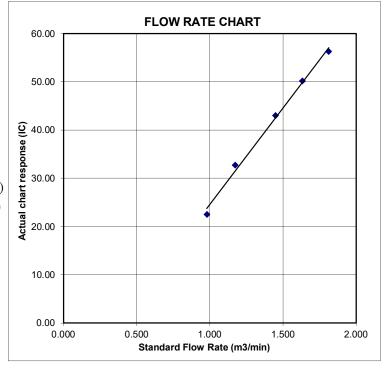
m = sampler slope

b = sampler intercept

I = chart response

Tav = daily average temperature

Pav = daily average pressure





RECALIBRATION DUE DATE:

February 7, 2021

Certificate of Calibration

Calibration Certification Information

Cal. Date: February 7, 2020 Rootsmeter S/N: 438320

Ta: 295 °K

Operator: Jim Tisch **Pa:** 745.5 mm Hg

Calibration Model #: TE-5025A Calibrator S/N: 1612

Run	Vol. Init (m3)	Vol. Final (m3)	ΔVol. (m3)	ΔTime (min)	ΔP (mm Hg)	ΔH (in H2O)
1	1	2	1	1.3730	3.2	2.00
2	3	4	1	0.9820	6.4	4.00
3	5	6	1	0.8780	8.0	5.00
4	7	8	1	0.8340	8.8	5.50
5	9	10	1	0.6900	12.8	8.00

	Data Tabulation								
Vstd	Qstd	$\sqrt{\Delta H \left(\frac{Pa}{Pstd}\right) \left(\frac{Tstd}{Ta}\right)}$		Qa	√∆H(Ta/Pa)				
(m3)	(x-axis)	(y-axis)	Va	(x-axis)	(y-axis)				
0.9866	0.7186	1.4078	0.9957	0.7252	0.8896				
0.9824	1.0004	1.9909	0.9914	1.0096	1.2581				
0.9802	1.1165	2.2259	0.9893	1.1267	1.4066				
0.9792	1.1741	2.3345	0.9882	1.1849	1.4753				
0.9739	1.4114	2.8155	0.9828	1.4244	1.7792				
	m=	2.03014		m=	1.27124				
QSTD	b=	-0.04616	QA	b=	-0.02917				
	r=	0.99995		r=	0.99995				

Calculations						
Vstd=	ΔVol((Pa-ΔP)/Pstd)(Tstd/Ta)	Va=	ΔVol((Pa-ΔP)/Pa)			
Qstd=	Vstd/∆Time	Qa=	Va/∆Time			
	For subsequent flow ra	te calculatio	ns:			
Qstd=	$1/m\left(\left(\sqrt{\Delta H\left(\frac{Pa}{Pstd}\right)\left(\frac{Tstd}{Ta}\right)}\right)-b\right)$	Qa=	$1/m\left(\left(\sqrt{\Delta H\left(Ta/Pa\right)}\right)-b\right)$			

Standard Conditions					
Tstd:	298.15 °K				
Pstd:	760 mm Hg				
	Key				
ΔH: calibrate	or manometer reading (in H2O)				
ΔP: rootsme	ter manometer reading (mm Hg)				
Ta: actual ab	solute temperature (°K)				
Pa: actual barometric pressure (mm Hg)					
b: intercept					
m: slope					

RECALIBRATION

US EPA recommends annual recalibration per 1998
40 Code of Federal Regulations Part 50 to 51,
Appendix B to Part 50, Reference Method for the
Determination of Suspended Particulate Matter in
the Atmosphere, 9.2.17, page 30

Tisch Environmental, Inc. 145 South Miami Avenue Village of Cleves, OH 45002 www.tisch-env.com

TOLL FREE: (877)263-7610 FAX: (513)467-9009

ALS Technichem (HK) Pty Ltd

ALS Laboratory Group

ANALYTICAL CHEMISTRY & TESTING SERVICES



SUB-CONTRACTING REPORT

HK2111343 : MR BEN TAM WORK ORDER CONTACT

CLIENT : ACTION UNITED ENVIRONMENT

SERVICES AND CONSULTING

: RM A 20/F., GOLD KING IND BLDG, NO. 35-41 **ADDRESS** SUB-BATCH : 1

> DATE RECEIVED : 17-MAR-2021 TAI LIN PAI ROAD, KWAI CHUNG, N.T. HONG DATE OF ISSUE : 16-APR-2021

KONG

PROJECT NO. OF SAMPLES: 1

CLIENT ORDER

General Comments

Samples(s) was/ were submitted by client. Sample(s) arrived laboratory in ambient condition. The result(s) related only to the item(s) tested.

Sample information (Project name, Sample ID, Sampling date/time, etc.) is provided by client.

Calibration was subcontracted to and analysed by Action United Environmental Services & Consulting.

Signatories

This document has been signed by those names that appear on this report and are the authorised signatories

Sianatories Position

Richard Fung Managing Director

This is the Final Report and supersedes any preliminary report with this batch number.

All pages of this report have been checked and approved for release.

: HK2111343 WORK ORDER

SUB-BATCH

: 1 : ACTION UNITED ENVIRONMENT SERVICES AND CONSULTING CLIENT

PROJECT



ALS Lab	Client's Sample ID	Sample	Sample Date	External Lab Report No.
ID		Type		
HK2111343-001	S/N: 456659	AIR	17-Mar-2021	S/N: 456659

Equipment Verification Report (TSP)

Equipment Calibrated:

Type: Laser Dust monitor

Manufacturer: Sibata LD-3B

Serial No. 456659

Equipment Ref: EQ116

Job Order HK2111343

Standard Equipment:

Standard Equipment: Higher Volume Sampler

Location & Location ID: AUES office (calibration room)

Equipment Ref: HVS 018

Last Calibration Date: 13 January 2021

Equipment Verification Results:

Verification Date: 12 March 2021

Hour	Time	Mean Temp °C	Mean Pressure (hPa)	Concentration in mg/m³ (Standard Equipment)	Total Count (Calibrated Equipment)	Count/Minute (Total Count/60min)
2hr01min	09:30 ~ 11:31	22.0	1018.6	0.023	1477	12.2
2hr01min	11:35 ~ 11:36	22.0	1018.6	0.044	2559	21.1
2hr	11:40 ~ 13:40	22.0	1018.6	0.039	1987	16.6

Sensitivity Adjustment Scale Setting (Before Calibration)
Sensitivity Adjustment Scale Setting (After Calibration)

726 (CPM) 724 (CPM)

Linear Regression of Y or X

 Slope (K-factor):
 0.0022

 Correlation Coefficient (R)
 0.9891

Date of Issue _____15 March 2021

Remarks:

- 1. **Strong** Correlation (R>0.8)
- 2. Factor 0.0022 should be apply for TSP monitoring

*If R<0.5, repair or re-verification is required for the equipment

0.05						
0.045					_	
0.04				• /		_
0.035				-/-		_
0.03				/		_
0.025						_
0.02			/ *	y = 0.0022		_
0.015		$-\!\!/\!\!-$		$R^2 = 0$.9784	_
0.01		/				_
0.005						_
0 -	◆	1	1	1	1	\neg
	0	5	10	15	20	25

Operator: Fai So Signature: Date: 15 March 2021

QC Reviewer : Ben Tam Signature : Date : 15 March 2021

TSP SAMPLER CALIBRATION CALCULATION SPREADSHEET

Location: Gold King Industrial Building, Kwai Chung Date of Calibration: 13-Jan-21 Location ID: Calibration Room Next Calibration Date: 13-Apr-21

CONDITIONS

Sea Level Pressure (hPa)

1019.8 Temperature (°C) 13.4

Corrected Pressure (mm Hg) Temperature (K)

764.85 286

CALIBRATION ORIFICE

Make-> TISCH Model-> 5025A

Calibration Date-> 7-Feb-20

Qstd Slope -> Qstd Intercept -> Expiry Date->

2.03014 -0.04616 7-Feb-21

CALIBRATION

Plate	H20 (L)	H2O (R)	H20	Qstd	I	IC	LINEAR
No.	(in)	(in)	(in)	(m3/min)	(chart)	corrected	REGRESSION
18	6.3	6.3	12.6	1.812	55	56.28	Slope = 39.9777
13	5.1	5.1	10.2	1.633	49	50.14	Intercept = -15.3902
10	4	4	8.0	1.448	42	42.98	Corr. coeff. = 0.9972
8	2.6	2.6	5.2	1.172	32	32.75	
5	1.8	1.8	3.6	0.979	22	22.51	

Calculations:

Qstd = 1/m[Sqrt(H20(Pa/Pstd)(Tstd/Ta))-b]

IC = I[Sqrt(Pa/Pstd)(Tstd/Ta)]

Ostd = standard flow rate

IC = corrected chart response

I = actual chart response

m = calibrator Qstd slope

b = calibrator Qstd intercept

Ta = actual temperature during calibration (deg K)

Pstd = actual pressure during calibration (mm Hg)

For subsequent calculation of sampler flow:

1/m((I)[Sqrt(298/Tav)(Pav/760)]-b)


m = sampler slope

b = sampler intercept

I = chart response

Tav = daily average temperature

Pav = daily average pressure





RECALIBRATION DUE DATE:

February 7, 2021

Certificate of Calibration

Calibration Certification Information

Cal. Date: February 7, 2020 Rootsmeter S/N: 438320

Ta: 295 °K

Operator: Jim Tisch **Pa:** 745.5 mm Hg

Calibration Model #: TE-5025A Calibrator S/N: 1612

Run	Vol. Init (m3)	Vol. Final (m3)	ΔVol. (m3)	ΔTime (min)	ΔP (mm Hg)	ΔH (in H2O)
1	1	2	1	1.3730	3.2	2.00
2	3	4	1	0.9820	6.4	4.00
3	5	6	1	0.8780	8.0	5.00
4	7	8	1	0.8340	8.8	5.50
5	9	10	1	0.6900	12.8	8.00

	Data Tabulation							
Vstd	Qstd	$\sqrt{\Delta H \left(\frac{Pa}{Pstd}\right) \left(\frac{Tstd}{Ta}\right)}$		Qa	√∆H(Ta/Pa)			
(m3)	(x-axis)	(y-axis)	Va	(x-axis)	(y-axis)			
0.9866	0.7186	1.4078	0.9957	0.7252	0.8896			
0.9824	1.0004	1.9909	0.9914	1.0096	1.2581			
0.9802	1.1165	2.2259	0.9893	1.1267	1.4066			
0.9792	1.1741	2.3345	0.9882	1.1849	1.4753			
0.9739	1.4114	2.8155	0.9828	1.4244	1.7792			
	m=	2.03014		m=	1.27124			
QSTD	b=	-0.04616	QA	b=	-0.02917			
	r=	0.99995		r=	0.99995			

Calculations						
Vstd=	ΔVol((Pa-ΔP)/Pstd)(Tstd/Ta)	Va=	ΔVol((Pa-ΔP)/Pa)			
Qstd=	Vstd/∆Time	Qa=	Va/ΔTime			
For subsequent flow rate calculations:						
Qstd=	$1/m\left(\left(\sqrt{\Delta H\left(\frac{Pa}{Pstd}\right)\left(\frac{Tstd}{Ta}\right)}\right)-b\right)$	Qa=	$1/m\left(\left(\sqrt{\Delta H\left(Ta/Pa\right)}\right)-b\right)$			

Standard Conditions						
Tstd:	298.15 °K					
Pstd: 760 mm Hg						
Key						
ΔH: calibrator manometer reading (in H2O)						
ΔP: rootsme	ter manometer reading (mm Hg)					
Ta: actual absolute temperature (°K)						
Pa: actual barometric pressure (mm Hg)						
b: intercept						
m: slope						

RECALIBRATION

US EPA recommends annual recalibration per 1998
40 Code of Federal Regulations Part 50 to 51,
Appendix B to Part 50, Reference Method for the
Determination of Suspended Particulate Matter in
the Atmosphere, 9.2.17, page 30

Tisch Environmental, Inc. 145 South Miami Avenue Village of Cleves, OH 45002 www.tisch-env.com

TOLL FREE: (877)263-7610 FAX: (513)467-9009

ALS Technichem (HK) Pty Ltd

ALS Laboratory Group

ANALYTICAL CHEMISTRY & TESTING SERVICES



SUB-CONTRACTING REPORT

HK2111344 : MR BEN TAM WORK ORDER CONTACT

CLIENT : ACTION UNITED ENVIRONMENT

SERVICES AND CONSULTING

: RM A 20/F., GOLD KING IND BLDG, NO. 35-41 **ADDRESS** SUB-BATCH : 1

> DATE RECEIVED : 17-MAR-2021 TAI LIN PAI ROAD, KWAI CHUNG, N.T. HONG DATE OF ISSUE : 16-APR-2021

KONG

PROJECT NO. OF SAMPLES: 1

CLIENT ORDER

General Comments

Samples(s) was/ were submitted by client. Sample(s) arrived laboratory in ambient condition. The result(s) related only to the item(s) tested.

Sample information (Project name, Sample ID, Sampling date/time, etc.) is provided by client.

Calibration was subcontracted to and analysed by Action United Environmental Services & Consulting.

Signatories

This document has been signed by those names that appear on this report and are the authorised signatories

Sianatories Position

Richard Fung Managing Director

This is the Final Report and supersedes any preliminary report with this batch number.

All pages of this report have been checked and approved for release.

: HK2111344 WORK ORDER

SUB-BATCH

: 1 : ACTION UNITED ENVIRONMENT SERVICES AND CONSULTING CLIENT

PROJECT



ALS Lab	Client's Sample ID	Sample Type	Sample Date	External Lab Report No.
HK2111344-001	S/N: 456660		17-Mar-2021	S/N: 456660

Equipment Verification Report (TSP)

Equipment Calibrated:

Type: Laser Dust monitor

Manufacturer: Sibata LD-3B

Serial No. 456660

Equipment Ref: EQ117

Job Order HK2111344

Standard Equipment:

Standard Equipment: Higher Volume Sampler

Location & Location ID: AUES office (calibration room)

Equipment Ref: HVS 018

Last Calibration Date: 13 January 2021

Equipment Verification Results:

Verification Date: 12 March 2021

Hour	Time	Mean Temp °C	Mean Pressure (hPa)	Concentration in mg/m³ (Standard Equipment)	Total Count (Calibrated Equipment)	Count/Minute (Total Count/60min)
2hr01min	09:30 ~ 11:31	22.0	1018.6	0.023	1732	14.3
2hr01min	11:35 ~ 11:36	22.0	1018.6	0.044	2308	19.0
2hr	11:40 ~ 13:40	22.0	1018.6	0.039	1957	16.3

Sensitivity Adjustment Scale Setting (Before Calibration) 615 (CPM)

Sensitivity Adjustment Scale Setting (After Calibration) 615 (CPM)

Linear Regression of Y or X

 Slope (K-factor):
 0.0022

 Correlation Coefficient (R)
 0.9631

 Date of Issue
 15 March 2021

0.05 0.045 0.04 0.035 0.025 0.02 0.015 0.01 0.005 0 5 10 15 20

Remarks:

1. **Strong** Correlation (R>0.8)

2. Factor 0.0022 should be apply for TSP monitoring

*If R<0.5, repair or re-verification is required for the equipment

Operator : Fai So Signature : Date : 15 March 2021

QC Reviewer : Ben Tam Signature : Date : 15 March 2021

TSP SAMPLER CALIBRATION CALCULATION SPREADSHEET

Location: Gold King Industrial Building, Kwai Chung Date of Calibration: 13-Jan-21 Location ID: Calibration Room Next Calibration Date: 13-Apr-21

CONDITIONS

Sea Level Pressure (hPa)

1019.8 Temperature (°C) 13.4

Corrected Pressure (mm Hg) Temperature (K)

764.85 286

CALIBRATION ORIFICE

Make-> TISCH Model-> 5025A

Calibration Date-> 7-Feb-20

Qstd Slope -> Qstd Intercept -> Expiry Date->

2.03014 -0.04616 7-Feb-21

CALIBRATION

Plate	H20 (L)	H2O (R)	H20	Qstd	I	IC	LINEAR
No.	(in)	(in)	(in)	(m3/min)	(chart)	corrected	REGRESSION
18	6.3	6.3	12.6	1.812	55	56.28	Slope = 39.9777
13	5.1	5.1	10.2	1.633	49	50.14	Intercept = -15.3902
10	4	4	8.0	1.448	42	42.98	Corr. coeff. = 0.9972
8	2.6	2.6	5.2	1.172	32	32.75	
5	1.8	1.8	3.6	0.979	22	22.51	

Calculations:

Qstd = 1/m[Sqrt(H20(Pa/Pstd)(Tstd/Ta))-b]

IC = I[Sqrt(Pa/Pstd)(Tstd/Ta)]

Ostd = standard flow rate

IC = corrected chart response

I = actual chart response

m = calibrator Qstd slope

b = calibrator Qstd intercept

Ta = actual temperature during calibration (deg K)

Pstd = actual pressure during calibration (mm Hg)

For subsequent calculation of sampler flow:

1/m((I)[Sqrt(298/Tav)(Pav/760)]-b)


m = sampler slope

b = sampler intercept

I = chart response

Tav = daily average temperature

Pav = daily average pressure





RECALIBRATION DUE DATE:

February 7, 2021

Certificate of Calibration

Calibration Certification Information

Cal. Date: February 7, 2020 Rootsmeter S/N: 438320

Ta: 295 °K

Operator: Jim Tisch **Pa:** 745.5 mm Hg

Calibration Model #: TE-5025A Calibrator S/N: 1612

Run	Vol. Init (m3)	Vol. Final (m3)	ΔVol. (m3)	ΔTime (min)	ΔP (mm Hg)	ΔH (in H2O)
1	1	2	1	1.3730	3.2	2.00
2	3	4	1	0.9820	6.4	4.00
3	5	6	1	0.8780	8.0	5.00
4	7	8	1	0.8340	8.8	5.50
5	9	10	1	0.6900	12.8	8.00

	Data Tabulation							
Vstd	Qstd	$\sqrt{\Delta H \left(\frac{Pa}{Pstd}\right) \left(\frac{Tstd}{Ta}\right)}$		Qa	√∆H(Ta/Pa)			
(m3)	(x-axis)	(y-axis)	Va	(x-axis)	(y-axis)			
0.9866	0.7186	1.4078	0.9957	0.7252	0.8896			
0.9824	1.0004	1.9909	0.9914	1.0096	1.2581			
0.9802	1.1165	2.2259	0.9893	1.1267	1.4066			
0.9792	1.1741	2.3345	0.9882	1.1849	1.4753			
0.9739	1.4114	2.8155	0.9828	1.4244	1.7792			
	m=	2.03014		m=	1.27124			
QSTD	b=	-0.04616	QA	b=	-0.02917			
	r=	0.99995		r=	0.99995			

Calculations						
Vstd=	ΔVol((Pa-ΔP)/Pstd)(Tstd/Ta)	Va=	ΔVol((Pa-ΔP)/Pa)			
Qstd=	Vstd/∆Time	Qa=	Va/ΔTime			
For subsequent flow rate calculations:						
Qstd=	$1/m\left(\left(\sqrt{\Delta H\left(\frac{Pa}{Pstd}\right)\left(\frac{Tstd}{Ta}\right)}\right)-b\right)$	Qa=	$1/m\left(\left(\sqrt{\Delta H\left(Ta/Pa\right)}\right)-b\right)$			


Standard Conditions						
Tstd:	298.15 °K					
Pstd: 760 mm Hg						
Key						
ΔH: calibrator manometer reading (in H2O)						
ΔP: rootsme	ter manometer reading (mm Hg)					
Ta: actual absolute temperature (°K)						
Pa: actual barometric pressure (mm Hg)						
b: intercept						
m: slope						

RECALIBRATION

US EPA recommends annual recalibration per 1998
40 Code of Federal Regulations Part 50 to 51,
Appendix B to Part 50, Reference Method for the
Determination of Suspended Particulate Matter in
the Atmosphere, 9.2.17, page 30

Tisch Environmental, Inc. 145 South Miami Avenue Village of Cleves, OH 45002 www.tisch-env.com

TOLL FREE: (877)263-7610 FAX: (513)467-9009



Sun Creation Engineering Limited

Calibration & Testing Laboratory

Certificate of Calibration 校正證書

Certificate No.:

C210403

證書編號

ITEM TESTED / 送檢項目 (Job No. / 序引編號: IC20-1324)

Date of Receipt / 收件日期: 19 January 2021

Description / 儀器名稱

Sound Level Meter (EQ067)

Manufacturer / 製造商

Rion NL-31

Model No. / 型號 Serial No. / 編號

00410221

Supplied By / 委託者

Action-United Environmental Services and Consulting

Unit A, 20/F., Gold King Industrial Building, 35-41 Tai Lin Pai Road, Kwai Chung, N.T.

TEST CONDITIONS / 測試條件

Temperature / 温度 :

Relative Humidity / 相對濕度 : $(50 \pm 25)\%$

Line Voltage / 電壓

TEST SPECIFICATIONS / 測試規範

Calibration check

DATE OF TEST / 測試日期

21 January 2021

TEST RESULTS / 測試結果

The results apply to the particular unit-under-test only.

The results do not exceed manufacturer's specification.

The results are detailed in the subsequent page(s).

The test equipment used for calibration are traceable to National Standards via:

- The Government of The Hong Kong Special Administrative Region Standard & Calibration Laboratory
- The Bruel & Kjaer Calibration Laboratory, Denmark
- Agilent Technologies / Keysight Technologies
- Fluke Everett Service Center, USA

Tested By 測試

K P Cheuk

Assistant Engineer

Certified By 核證

K C Lee Engineer Date of Issue 簽發日期

21 January 2021

The test equipment used for calibration is traceable to the National Standards as specified in this certificate. This certificate shall not be reproduced except in full, without the prior written approval of this laborator

本證書所載校正用之測試器材均可溯源至國際標準。局部複印本證書需先獲本實驗所書面批准。

Sun Creation Engineering Limited - Calibration & Testing Laboratory c/o 4/F, 1 Hing On Lane, Tuen Mun, New Territories, Hong Kong 輝創工程有限公司 - 校正及檢測實驗所 c/o 香港新界屯門興安里一號四樓



Sun Creation Engineering Limited

Calibration & Testing Laboratory

Certificate of Calibration 校正證書

Certificate No.:

C210403

證書編號

The unit-under-test (UUT) was allowed to stabilize in the laboratory for over 12 hours, and switched on to warm 1. up for over 10 minutes before the commencement of the test.

2. Self-calibration was performed before the test.

The results presented are the mean of 3 measurements at each calibration point. 3.

4. Test equipment:

Equipment ID CL280

CL281

Description

40 MHz Arbitrary Waveform Generator Multifunction Acoustic Calibrator

Certificate No. C210084

CDK1806821

Test procedure: MA101N. 5.

6. Results:

Sound Pressure Level 6.1

6.1.1 Reference Sound Pressure Level

	UU	JT Setting		Applied Value		UUT	IEC 61672 Class 1
Range	Mode	Frequency	Time	Level	Freq.	Reading	Spec.
(dB)		Weighting	Weighting	(dB)	(kHz)	(dB)	(dB)
30 - 120	L _A	A	Fast	94.00	1	94.0	± 1.1

6.1.2 Linearity

•	Ul	JT Setting		Applied	Value	UUT
Range	Mode	Frequency	Time	Level	Freq.	Reading
(dB)		Weighting	Weighting	(dB)	(kHz)	(dB)
30 - 120	L_A	A	Fast	94.00	1	94.0 (Ref.)
				104.00		104.0
				114.00		114.0

IEC 61672 Class 1 Spec. : \pm 0.6 dB per 10 dB step and \pm 1.1 dB for overall different.

6.2 Time Weighting

UUT Setting			Applied Value		UUT	IEC 61672 Class 1	
Range	Mode	Frequency	Time	Level	Freq.	Reading	Spec.
(dB)		Weighting	Weighting	(dB)	(kHz)	(dB)	(dB)
30 - 120	L_{A}	A	Fast	94.00	1	94.0	Ref.
			Slow			93.9	± 0.3

The test equipment used for calibration is traceable to the National Standards as specified in this certificate. This certificate shall not be reproduced except in full, without the prior written approval of this laboratory.

本證書所載校正用之測試器材均可溯源至國際標準。局部複印本證書需先獲本實驗所書面批准。

Sun Creation Engineering Limited – Calibration & Testing Laboratory c/o 4/F, 1 Hing On Lane, Tuen Mun, New Territories, Hong Kong 輝創工程有限公司 - 校正及檢測實驗所 c/o 香港新界屯門興安里一號四樓



Sun Creation Engineering Limited

Calibration & Testing Laboratory

Certificate of Calibration 校正證書

Certificate No.: C210403

證書編號

Frequency Weighting

6.3.1 A-Weighting

11- Weighting	5						
	UUT Setting			Applied Value		UUT	IEC 61672 Class 1
Range	Mode	Frequency	Time	Level	Freq.	Reading	Spec.
(dB)		Weighting	Weighting	(dB)		(dB)	(dB)
30 - 120	L_{A}	A	Fast	94.00	63 Hz	67.7	-26.2 ± 1.5
					125 Hz	77.8	-16.1 ± 1.5
					250 Hz	85.3	-8.6 ± 1.4
					500 Hz	90.7	-3.2 ± 1.4
					1 kHz	94.0	Ref.
					2 kHz	95.2	$+1.2 \pm 1.6$
					4 kHz	95.1	$+1.0 \pm 1.6$
					8 kHz	93.0	-1.1 (+2.1; -3.1)
					12.5 kHz	90.1	-4.3 (+3.0 ; -6.0)

6.3.2 C-Weighting

	UUT Setting			Applied Value		UUT	IEC 61672 Class 1
Range	Mode	Frequency	Time	Level	Freq.	Reading	Spec.
(dB)		Weighting	Weighting	(dB)		(dB)	(dB)
30 - 120	L_{C}	С	Fast	94.00	63 Hz	93.1	-0.8 ± 1.5
					125 Hz	93.8	-0.2 ± 1.5
					250 Hz	93.9	0.0 ± 1.4
					500 Hz	94.0	0.0 ± 1.4
					1 kHz	94.0	Ref.
					2 kHz	93.9	-0.2 ± 1.6
					4 kHz	93.3	-0.8 ± 1.6
					8 kHz	91.1	-3.0 (+2.1; -3.1)
					12.5 kHz	88.3	-6.2 (+3.0 ; -6.0)

The test equipment used for calibration is traceable to the National Standards as specified in this certificate. This certificate shall not be reproduced except in full, without the prior written approval of this laboratory. 本證書所載校正用之測試器材均可溯源至國際標準。 局部複印本證書需先獲本實驗所書面批准。



Certificate of Calibration 校正證書

Certificate No.: C210403

證書編號

Remarks: - UUT Microphone Model No.: UC-53A & S/N: 322551

- Mfr's Spec. : IEC 61672 Class 1

: 63 Hz - 125 Hz : \pm 0.35 dB - Uncertainties of Applied Value: 94 dB

> 250 Hz - 500 Hz : \pm 0.30 dB $\pm 0.20 \text{ dB}$ 1 kHz 2 kHz - 4 kHz : $\pm 0.35 \text{ dB}$ 8 kHz $\pm 0.45 \text{ dB}$

12.5 kHz $\pm 0.70 \text{ dB}$

104 dB : 1 kHz $\pm 0.10 \text{ dB (Ref. 94 dB)}$ 114 dB : 1 kHz $\pm 0.10 \text{ dB (Ref. 94 dB)}$

- The uncertainties are for a confidence probability of not less than 95 %.

Note:

Only the original copy or the laboratory's certified true copy is valid.

The values given in this Certificate only relate to the values measured at the time of the test and any uncertainties quoted will not include allowance for the equipment long term drift, variations with environment changes, vibration and shock during transportation, overloading, mis-handling, or the capability of any other laboratory to repeat the measurement. Sun Creation Engineering Limited shall not be liable for any loss or damage resulting from the use of the equipment.

The test equipment used for calibration is traceable to the National Standards as specified in this certificate. This certificate shall not be reproduced except in full, without the prior written approval of this laboratory

本證書所載校正用之測試器材均可溯源至國際標準。局部複印本證書需先獲本實驗所書面批准。



Sun Creation Engineering Limited

Calibration & Testing Laboratory

Certificate of Calibration 校正證書

Certificate No.:

C210388

證書編號

ITEM TESTED / 送檢項目 (Job No. / 序引編號: IC21-0122)

Date of Receipt / 收件日期: 19 January 2021

Description / 儀器名稱

Sound Calibrator (EQ089)

Manufacturer / 製造商

Rion

Model No. / 型號 Serial No./編號

NC-75 34680623

Supplied By / 委託者

Action-United Environmental Services and Consulting

Unit A, 20/F., Gold King Industrial Building, 35-41 Tai Lin Pai Road, Kwai Chung, N.T.

TEST CONDITIONS / 測試條件

Temperature / 溫度 :

 $(23 \pm 2)^{\circ}$ C

Relative Humidity / 相對濕度 :

 $(50 \pm 25)\%$

Line Voltage / 電壓

TEST SPECIFICATIONS / 測試規範

Calibration check

DATE OF TEST / 測試日期

20 January 2021

TEST RESULTS / 測試結果

The results apply to the particular unit-under-test only.

The results do not exceed manufacturer's specification.

The results are detailed in the subsequent page(s).

The test equipment used for calibration are traceable to National Standards via:

- The Government of The Hong Kong Special Administrative Region Standard & Calibration Laboratory
- The Bruel & Kjaer Calibration Laboratory, Denmark
- Agilent Technologies / Keysight Technologies
- Fluke Everett Service Center, USA

Tested By 測試

K P Cheuk

Assistant Engineer

Certified By 核證

K C Lee Engineer Date of Issue 簽發日期

Website/網址: www.suncreation.com

20 January 2021

The test equipment used for calibration is traceable to the National Standards as specified in this certificate. This certificate shall not be reproduced except in full, without the prior written approval of this laboratory

本證書所載校正用之測試器材均可溯源至國際標準。局部複印本證書需先獲本實驗所書面批准。

Sun Creation Engineering Limited – Calibration & Testing Laboratory c/o 4/F, 1 Hing On Lane, Tuen Mun, New Territories, Hong Kong 輝創工程有限公司 - 校正及檢測實驗所 c/o 香港新界屯門興安里一號四樓

Certificate of Calibration 校正證書

Certificate No.: C210388

證書編號

The unit-under-test (UUT) was allowed to stabilize in the laboratory for over 12 hours before the commencement 1. of the test.

2. The results presented are the mean of 3 measurements at each calibration point.

3. Test equipment:

> Equipment ID CL130 CL281 TST150A

Description Universal Counter Multifunction Acoustic Calibrator Measuring Amplifier

Certificate No. C203952 CDK1806821 C201309

4. Test procedure: MA100N.

5. Results:

Sound Level Accuracy 5.1

UUT	Measured Value	Mfr's Spec.	Uncertainty of Measured Value
Nominal Value	(dB)	(dB)	(dB)
94 dB, 1 kHz	94.0	± 0.25	± 0.2

Frequency Accuracy

UUT Nominal Value	Measured Value	Mfr's	Uncertainty of Measured Value
(kHz)	(kHz)	Spec.	(Hz)
1	1.000 0	1 kHz ± 0.1 %	± 0.1

Remark: The uncertainties are for a confidence probability of not less than 95 %.

Only the original copy or the laboratory's certified true copy is valid.

The values given in this Certificate only relate to the values measured at the time of the test and any uncertainties quoted will not include allowance for the equipment long term drift, variations with environment changes, vibration and shock during transportation, overloading, mis-handling, or the capability of any other laboratory to repeat the measurement. Sun Creation Engineering Limited shall not be liable for any loss or damage resulting from the use of the equipment.

The test equipment used for calibration is traceable to the National Standards as specified in this certificate. This certificate shall not be reproduced except in full, without the prior written approval of this laboratory

本證書所載校正用之測試器材均可溯源至國際標準。局部複印本證書需先獲本實驗所書面批准。



Hong Kong Accreditation Service 香港認可處

Certificate of Accreditation

認可證書

This is to certify that 特此證明

ALS TECHNICHEM (HK) PTY LIMITED

11/F, Chung Shun Knitting Centre, 1-3 Wing Yip Street, Kwai Chung, New Territories, Hong Kong 香港新界葵涌永業街1-3號忠信針織中心11樓

is accredited by the Hong Kong Accreditation Service (HKAS) to ISO/IEC 17025:2017 for performing specific laboratory activities as listed in the scope of accreditation within the test category of 獲香港認可處根據ISO/IEC 17025:2017認可 進行載於認可範圍內下述測試類別中的指定實驗所活動

Environmental Testing

環境測試

This accreditation to ISO/IEC 17025:2017 demonstrates technical competence for a defined scope and the implementation of a management system relevant to laboratory operation (see joint IAF-ILAC-ISO Communiqué).

此項 ISO/IEC 17025:2017 的認可資格證明此實驗所具備指定範疇內所須的技術能力並 實施一套與實驗所運作相關的管理體系 (見國際認可論壇、國際實驗所認可合作組織及國際標準化組織的聯合公報)。

The common seal of HKAS is affixed hereto by the authority of the HKAS Executive 現經香港認可處執行機關授權在此蓋上香港認可處的印章

SHUM Wai-leung, Executive Administrator

執行幹事 沈偉良

Issue Date: 28 February 2020

簽發日期:二零二零年二月二十八日

Registration Number: HOKLAS 066

註冊號碼:



Date of First Registration: 15 September 1995 首次註冊日期:一九九五年九月十五日



Appendix F

Event and Action Plan

CEDD Contract No. NTE/07/2016

Environmental Team for Development of Anderson Road Quarry Site – Site Formation

and Associated Infrastructure Works

Monthly Environmental Monitoring & Audit Report (October 2021)



Event / Action Plan for construction dust

E4		Action		
Event	ET	IEC	ER	Contractor
Action Level exceedance for one sample	Identify source, investigate the causes of exceedance and propose remedial measures; Inform IEC, ER and Contractor; Repeat measurement to confirm finding; and Increase monitoring frequency to daily.	Check monitoring data submitted by ET; Check Contractor's working method; and Review and advise the ET and ER on the effectiveness of the proposed remedial measures.	1. Notify Contractor.	I. Identify source, investigate the causes of exceedance and propose remedial measures; Rectify any unacceptable practice and implement remedial measures; and Amend working methods agreed with ER if appropriate.
Action Level exceedance for two or more consecutive samples	 Identify source, investigate the causes of exceedance and propose remedial measures; Inform IEC, ER and Contractor; Advise the ER and Contractor on the effectiveness of the proposed remedial measures; Repeat measurements to confirm findings; Increase monitoring frequency to daily; Discuss with IEC, ER and Contractor on remedial actions required; If exceedance continues, arrange meeting with IEC and ER; and If exceedance stops, cease additional monitoring. 	 Check monitoring data submitted by ET; Check Contractor's working method; Discuss with ET and Contractor on possible remedial measures; Advise the ET and ER on the effectiveness of the proposed remedial measures; and Supervise Implementation of remedial measures. 	Confirm receipt of notification of failure in writing; Notify Contractor; and Supervise and ensure remedial measures properly implemented.	 Identify source, investigate the causes of exceedance and propose remedial measures; Submit proposals for remedial actions to ER with a copy to ET and IEC within 3 working days of notification; Implement the agreed proposals; and Amend proposal if appropriate.
Limit Level exceedance for one sample	I. Identify source, investigate the causes of exceedance and propose remedial measures; Inform ER, Contractor, IEC and EPD; Repeat measurement to confirm finding; Increase monitoring frequency to daily; and Assess effectiveness of Contractor's remedial actions and keep IEC, EPD and ER informed of the results.	Check monitoring data submitted by ET; Check Contractor's working method; Discuss with ET, ER and Contractor on possible remedial measures; Advise the ER and ET on the effectiveness of the proposed remedial measures; and Supervise implementation of remedial measures.	Confirm receipt of notification of failure in writing; Notify Contractor; and Supervise and ensure remedial measures properly implemented.	I. Identify source, investigate the causes of exceedance and propose remedial measures; Take immediate action to avoid further exceedance; Submit proposals for remedial actions to ER with a copy to ET and IEC within 3 working days of notification; Implement the agreed proposals; and Amend proposal if appropriate.
Limit Level exceedance for two or more consecutive samples	 Notify IEC, ER, Contractor and EPD; Identify source; Repeat measurement to confirm findings; Increase monitoring frequency to daily; Carry out analysis of Contractor's working procedures to determine possible mitigation to be implemented; Arrange meeting with IEC, Contractor and ER to discuss the remedial actions to be taken; Assess effectiveness of Contractor's remedial actions and keep IEC, EPD and ER informed of the results; and If exceedance stops, cease additional monitoring. 	Check monitoring data submitted by ET; Check Contractor's working method; Discuss amongst ER, ET, and Contractor on the potential remedial actions; Review Contractor's remedial actions whenever necessary to assure their effectiveness and advise the ER accordingly; and Supervise the implementation of remedial measures.	1. Confirm receipt of notification of failure in writing; 2. Notify Contractor; 3. In consultation with the ET and IEC, agree with the Contractor on the remedial measures to be implemented; 4. Supervise and ensure remedial measures properly implemented; and 5. If exceedance continues, consider what portion of the work is responsible and instruct the Contractor to stop that portion of work until the exceedance is abated.	 Identify source, investigate the causes of exceedance and propose remedial measures; Take immediate action to avoid further exceedance; Submit proposals for remedial actions to ER with a copy to ET and IEC within 3 working days of notification; Implement the agreed proposals; Resubmit proposals if problem still not under control; and Stop the relevant portion of works as determined by the ER until the exceedance is abated.

CEDD Contract No. NTE/07/2016

 $\label{lem:condition} \textbf{Environmental Team for Development of Anderson Road Quarry Site-Site Formation and Associated Infrastructure Works}$



Monthly Environmental Monitoring & Audit Report (October 2021)

Event and Action Plan for Construction Noise

E4	Action			
Event	ET	IEC	ER	Contractor
Action Level Exceedance	 Notify IEC, ER and Contractor; Carry out investigation; 	1. Review the analysed results submitted by the ET;	1. Confirm receipt of notification of failure in writing;	Submit noise mitigation proposals to IEC and ER; and
	 3. Report the results of investigation to the IEC, ER and Contractor; 4. Discuss with the Contractor and formulate remedial measures; and 5. Increase monitoring frequency to check mitigation effectiveness. 	Review the proposed remedial measures by the Contractor and advise the ER accordingly; and Supervise the implementation of remedial measures.	Notify Contractor; Require Contractor to propose remedial measures for the analysed noise problem; and Ensure remedial measures are properly implemented.	2. Implement noise mitigation proposals.
Limit Level Exceedance	 Identify source; Inform IEC, ER, EPD and Contractor; Repeat measurements to confirm findings; Increase monitoring frequency; Carry out analysis of Contractor's working procedures to determine possible mitigation to be implemented; Inform IEC, ER and EPD the causes and actions taken for the exceedances; Assess effectiveness of Contractor's remedial actions and keep IEC, EPD and ER informed of the results; and If exceedance stops, cease additional monitoring. 	1. Discuss amongst ER, ET, and Contractor on the potential remedial actions; 2. Review Contractors remedial actions whenever necessary to assure their effectiveness and advise the ER accordingly; and 3. Supervise the implementation of remedial measures.	1. Confirm receipt of notification of failure in writing; 2. Notify Contractor; 3. Require Contractor to propose remedial measures for the analysed noise problem; 4. Ensure remedial measures properly implemented; and 5. If exceedance continues, consider what portion of the work is responsible and instruct the Contractor to stop that portion of work until the exceedance is abated.	 Take immediate action to avoid further exceedance; Submit proposals for remedial actions to IEC within 3 working days of notification; Implement the agreed proposals; Resubmit proposals if problem still not under control; and Stop the relevant portion of works as determined by the ER until the exceedance is abated.



Appendix G Impact Monitoring Schedule



Impact Monitoring Schedule for the Reporting Period

Date		NOISE MONITORING	AIR QUALITY	MONITORING
		(0700 – 1900)	1-HOUR TSP	24-HOUR TSP
Fri	1-Oct-21			
Sat	2-Oct-21			✓
Sun	3-Oct-21			
Mon	4-Oct-21			
Tue	5-Oct-21			
Wed	6-Oct-21	NMS2, NMS3, NMS-4a, NMS5, NMS6 and NMS7	✓	
Thu	7-Oct-21	CN1, CN2, CN3 and NMS8		
Fri	8-Oct-21			✓
Sat	9-Oct-21			
Sun	10-Oct-21			
Mon	11-Oct-21			
Tue	12-Oct-21	NMS2, NMS3, NMS-4a, NMS5, NMS6 and NMS7	✓	
Wed	13-Oct-21			✓
Thu	14-Oct-21			
Fri	15-Oct-21			
Sat	16-Oct-21	CN1, CN2, CN3 and NMS8		
Sun	17-Oct-21			
Mon	18-Oct-21	NMS2, NMS3, NMS-4a, NMS5, NMS6 and NMS7	✓	
Tue	19-Oct-21			✓
Wed	20-Oct-21	CN1, CN2, CN3 and NMS8		
Thu	21-Oct-21			
Fri	22-Oct-21			
Sat	23-Oct-21		✓	
Sun	24-Oct-21			
Mon	25-Oct-21			✓
Tue	26-Oct-21	CN1, CN2, CN3 and NMS8		
Wed	27-Oct-21			
Thu	28-Oct-21			
Fri	29-Oct-21	NMS2, NMS3, NMS-4a, NMS5, NMS6 and NMS7	✓	
Sat	30-Oct-21			✓
Sun	31-Oct-21			

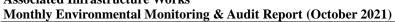
✓	Monitoring Day
	Sunday or Public Holiday



Impact Monitoring Schedule for next Reporting Period

Date		NOISE MONITORING	AIR QUALITY MONITORING		
		(0700 – 1900)	1-HOUR TSP	24-HOUR TSP	
Mon	1-Nov-21	CN1, CN2, CN3 and NMS8			
Tue	2-Nov-21				
Wed	3-Nov-21				
Thu	4-Nov-21	NMS2, NMS3, NMS-4a, NMS5, NMS6 and NMS7	✓		
Fri	5-Nov-21			✓	
Sat	6-Nov-21				
Sun	7-Nov-21				
Mon	8-Nov-21				
Tue	9-Nov-21				
Wed	10-Nov-21	NMS2, NMS3, NMS-4a, NMS5, NMS6 and NMS7	✓		
Thu	11-Nov-21			✓	
Fri	12-Nov-21	CN1, CN2, CN3 and NMS8			
Sat	13-Nov-21				
Sun	14-Nov-21				
Mon	15-Nov-21				
Tue	16-Nov-21	NMS2, NMS3, NMS-4a, NMS5, NMS6 and NMS7	✓		
Wed	17-Nov-21			✓	
Thu	18-Nov-21	CN1, CN2, CN3 and NMS8			
Fri	19-Nov-21				
Sat	20-Nov-21				
Sun	21-Nov-21				
Mon	22-Nov-21	NMS2, NMS3, NMS-4a, NMS5, NMS6 and NMS7	✓		
Tue	23-Nov-21			✓	
Wed	24-Nov-21	CN1, CN2, CN3 and NMS8			
Thu	25-Nov-21				
Fri	26-Nov-21				
Sat	27-Nov-21		✓		
Sun	28-Nov-21				
Mon	29-Nov-21			✓	
Tue	30-Nov-21	CN1, CN2, CN3 and NMS8			

✓	Monitoring Day
	Sunday or Public Holiday





Appendix H

Database of Monitoring Result

CEDD Contract No. NTE/07/2016

Environmental Team for Development of Anderson Road Quarry Site – Site Formation and Associated Infrastructure Works Monthly Environmental Monitoring & Audit Report (October 2021)



24-HOUR TSP MONITORING RESULT DATABASE

24-hour TSI	P Monitoring	Data for A	AMS1a												
DATE	SAMPLE NUMBER	ELA	APSED TIN			RT REA	DING	AVG TEMP	AVG AIR PRESS	STANDARD FLOW RATE	AIR VOLUME	FILTER WI	EIGHT (g)	DUST WEIGHT COLLECTED	24-hr TSP
		INITIAL	FINAL	(min)	MIN	MAX	AVG	(°C)	(hPa)	(m³/min)	(std m ³)	INITIAL	FINAL	(g)	$(\mu g/m^3)$
2-Oct-21	27537	23971.75	23995.75	1440	34	35	34.5	27.2	1011.8	1.30	1872	2.6962	2.8267	0.1305	70
8-Oct-21	27412	23995.75	24019.75	1440	34	35	34.5	26.5	1012.7	1.30	1874	2.723	2.7578	0.0348	19
13-Oct-21	27569	24019.75	24043.75	1440	34	35	34.5	26	1013.6	1.30	1875	2.6952	2.7166	0.0214	11
19-Oct-21	27592	24043.75	24067.75	1440	34	35	34.5	25.2	1014.5	1.30	1878	2.7286	2.7519	0.0233	12
25-Oct-21	27598	24067.75		1440	34	35	34.5	24.9	1015.6	1.30	1879	2.727	2.7551	0.0281	15
30-Oct-21	27597	24091.75	24115.75	1440	34	35	34.5	24.4	1018.8	1.31	1882	2.7339	2.7831	0.0492	26
24-hour TSI	P Monitoring	Data for A	AMS-5												
DATE	SAMPLE NUMBER		APSED TIN			RT REA		AVG TEMP	AVG AIR PRESS	STANDARD FLOW RATE	AIR VOLUME	FILTER WI		DUST WEIGHT COLLECTED	24-hr TSP
		INITIAL	FINAL	(min)	MIN	MAX		$(^{\circ}\mathbb{C})$	(hPa)	(m³/min)	(std m ³)	INITIAL	FINAL	(g)	$(\mu g/m^3)$
2-Oct-21	27561	11184.14	11208.14	1440.00	36	37	36.5	27.2	1011.8	1.32	1894	2.7048	2.8060	0.1012	53
8-Oct-21	27563	11208.14	11232.14	1440.00	36	37	36.5	26.5	1012.7	1.32	1897	2.7114	2.7490	0.0376	20
13-Oct-21	27568	11232.14		1440.60	36	37	36.5	26	1013.6	1.32	1899	2.7091	2.7439	0.0348	18
19-Oct-21	27595	11256.15		1440.00	36	37	36.5	25.2	1014.5	1.32	1901	2.7172	2.7445	0.0273	14
25-Oct-21	27614	11280.15	11304.15	1440.00	36	37	36.5	24.9	1015.6	1.32	1902	2.6535	2.7255	0.0720	38
30-Oct-21	27611	11304.15	11328.15	1440.00	36	37	36.5	24.4	1018.8	1.32	1905	2.6393	2.6887	0.0494	26
24-hour TSI	P Monitoring	Data for A	AMS-6												
DATE	SAMPLE NUMBER	ELA	APSED TIN	1E	СНАБ	RT REA	DING	AVG TEMP	AVG AIR PRESS	STANDARD FLOW RATE	AIR VOLUME	FILTER WI	EIGHT (g)	DUST WEIGHT COLLECTED	24-hr TSP
	NUMBER	INITIAL	FINAL	(min)	MIN	MAX	AVG	(℃)	(hPa)	(m³/min)	(std m ³)	INITIAL	FINAL	(g)	$(\mu g/m^3)$
2-Oct-21	27543	16388.06	16412.06	1440.00	36	37	36.5	27.2	1011.8	1.30	1878	2.6857	2.7771	0.0914	49
8-Oct-21	27562	16412.06	16436.06	1440.00	36	37	36.5	26.5	1012.7	1.31	1880	2.7060	2.7709	0.0649	35
13-Oct-21	27566	16436.06	16460.07	1440.60	36	37	36.5	26	1013.6	1.31	1883	2.6904	2.7385	0.0481	26
19-Oct-21	27594	16460.07	16484.07	1440.00	36	37	36.5	25.2	1014.5	1.31	1884	2.7153	2.7544	0.0391	21
25-Oct-21	27613	16484.07	16508.07	1440.00	36	37	36.5	24.9	1015.6	1.31	1886	2.6440	2.7214	0.0774	41
30-Oct-21	27615	16448.07	16472.07	1440.00	36	37	36.5	24.4	1018.8	1.31	1889	2.6622	2.7435	0.0813	43
24-hour TSI	P Monitoring	Data for A	AMS-7												
DATE	SAMPLE	ELA	APSED TIN	1E	СНАБ	RT REA	DING	AVG TEMP	AVG AIR PRESS	STANDARD FLOW RATE	AIR VOLUME	FILTER WI	EIGHT (g)	DUST WEIGHT COLLECTED	24-hr TSP
	NUMBER	INITIAL	FINAL	(min)	MIN	MAX	AVG	(°C)	(hPa)	(m³/min)	(std m ³)	INITIAL	FINAL	(g)	$(\mu g/m^3)$
2-Oct-21	27530	11664.24	11688.24	1440.00	34	35	34.5	27.2	1011.8	1.26	1808	2.6812	2.7547	0.0735	41
8-Oct-21	27540	11688.24	11712.24	1440.00	34	35	34.5	26.5	1012.7	1.26	1810	2.7085	2.7695	0.0610	34
13-Oct-21	27567	11712.24	11736.24	1440.00	34	35	34.5	26	1013.6	1.26	1811	2.7042	2.7805	0.0763	42
19-Oct-21	27593	11736.24	11760.24	1440.00	34	35	34.5	25.2	1014.5	1.26	1814	2.7203	2.7567	0.0364	20
25-Oct-21	27599	11760.24	11784.24	1440.00	34	35	34.5	24.9	1015.6	1.26	1815	2.6671	2.7026	0.0355	20
30-Oct-21	27612	11784.24	11808.24	1440.00	34	35	34.5	24.4	1018.8	1.26	1818	2.6273	2.7410	0.1137	63



NOISE MONITORING RESULT DATABASE FOR CONTRACT 1

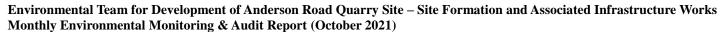
Noise Measu	uremen	t Resul	ts (dB)	of NMS	S2																
	Stant	1st	Leq (5n	nin)	2nd	Leq (51	min)	3rd	Leq (51	min)	4th	Leq (5r	nin)	5th	Leq (51	nin)	6th	Leq (51	nin)	I aa 20min	Limit
Date	Start Time	Leq,	L10,	L90,	Leq,	L10,	L90,	Leq,	L10,	L90,	Leq,	L10,	L90,	Leq,	L10,	L90,	Leq,	L10,	L90,	Leq30min, dB(A)	Level
	Time	dB(A)	dB(A)	dB(A)	dB(A)	dB(A)	dB(A)	dB(A)	dB(A)	dB(A)	dB(A)	dB(A)	dB(A)	dB(A)	dB(A)	dB(A)	dB(A)	dB(A)	dB(A)	ub(A)	dB(A)
6-Oct-21	16:36	66.3	67.9	64.1	66.4	67.7	64.5	65.6	67.1	63.5	66.1	67.4	64.6	66.3	67.9	64.2	66.5	67.7	64.7	66	70
12-Oct-21	15:57	64.8	65.6	61	62.5	64.5	60	63.2	65.6	60.2	63.2	64.9	61.7	62.2	63	60	62.7	63.7	60.5	63	70
18-Oct-21	16:02	64.3	66.2	60.3	65.5	65.5	60	65.3	65.7	59.3	64.2	64.2	58.5	62.1	63.7	57.5	63.4	63.8	58.9	64	70
29-Oct-21	15:45	67.7	69.8	64.9	66.3	68	64	67.8	70.6	63.9	66.6	68.7	63.7	68.5	70.4	64	67.7	69.4	63.7	67	70

Noise Meas	uremei	nt Resu	lts (dB)	of NM	S3																
	Stant	1st	Leq (5n	nin)	2nd	Leq (5)	min)	3rd	Leq (51	min)	4th	Leq (51	nin)	5th	Leq (51	min)	6th	Leq (51	min)	I aa20min	Limit
Date	Start Time	Leq,	L10,	L90,	Leq,	L10,	L90,	Leq,	L10,	L90,	Leq,	L10,	L90,	Leq,	L10,	L90,	Leq,	L10,	L90,	Leq30min, dB(A)	Level
	Time	dB(A)	dB(A)	dB(A)	dB(A)	dB(A)	dB(A)	dB(A)	dB(A)	dB(A)	dB(A)	dB(A)	dB(A)	dB(A)	dB(A)	dB(A)	dB(A)	dB(A)	dB(A)	ub(A)	dB(A)
6-Oct-21	9:45	61.8	62.8	57.6	59.2	59.7	57.9	61.0	61.2	57.8	60.2	61.7	57.7	60.0	62.2	58.2	60.0	62.5	58.2	60	75
12-Oct-21	9:16	62.6	65.2	58.7	64.3	67.7	59.5	63.6	66.0	58.2	63.2	66.5	58.3	62.1	65.0	57.1	63.1	65.2	57.2	63	75
18-Oct-21	9:31	59.6	61.8	55.6	58.2	59.9	55.6	58.6	59.3	55.8	58.7	60.1	55.7	57.8	59.4	55.8	59.2	60.2	56.9	59	75
29-Oct-21	9:50	65.6	70.1	60.5	65.6	69.3	60.8	66.7	71.2	61.7	64.8	69.3	62.5	64.4	69.4	61.1	66.2	71.0	63.4	66	75

Noise Meas	sureme	nt Resu	ılts (dB)	of NM	S4a																
	Stant	1st	Leq (5n	nin)	2nd	Leq (51	min)	3rd	Leq (51	min)	4th	Leq (5r	nin)	5th	Leq (51	nin)	6th	Leq (51	nin)	Log20min	Limit
Date	Start Time	Leq,	L10,	L90,	Leq,	L10,	L90,	Leq,	L10,	L90,	Leq,	L10,	L90,	Leq,	L10,	L90,	Leq,	L10,	L90,	Leq30min, dB(A)	Level
	Time	dB(A)	dB(A)	dB(A)	dB(A)	dB(A)	dB(A)	dB(A)	dB(A)	dB(A)	dB(A)	dB(A)	dB(A)	dB(A)	dB(A)	dB(A)	dB(A)	dB(A)	dB(A)	ub(A)	dB(A)
6-Oct-21	14:30	71.3	72.8	68.6	69.1	70.7	67.6	71.2	72.4	68	70.1	71.5	69.4	70.1	71.4	68.4	71.4	72.4	68.7	71	75
12-Oct-21	13:56	66.5	68	63.2	66.7	69.2	63.5	67.4	69.3	64.8	68	70	64.7	67.1	69.7	64.4	68	69.5	65.1	67	75
18-Oct-21	14:02	71	72.3	69.2	70.4	71.8	68.8	70.8	72.3	69	71.4	72.8	69.8	71.5	72.2	69.4	70.5	71.5	68.1	71	75
29-Oct-21	14:17	69.8	71	68.2	69.8	70.8	68.6	70.2	71.5	68.7	71.5	72.9	69.2	69.2	70.3	68.9	69.8	70	68.5	70	75

Noise Meas	urement	t Result	ts (dB)	of NMS	5																
	Stant	1st	Leq (51	nin)	2nd	Leq (51	min)	3rd	Leq (51	min)	4th	Leq (51	nin)	5th	Leq (51	nin)	6th	Leq (51	min)	Lag20min	Limit
Date	Start Time	Leq,	L10,	L90,	Leq,	L10,	L90,	Leq,	L10,	L90,	Leq,	L10,	L90,	Leq,	L10,	L90,	Leq,	L10,	L90,	Leq30min, dB(A)	Level
	Time	dB(A)	dB(A)	dB(A)	dB(A)	dB(A)	dB(A)	dB(A)	dB(A)	dB(A)	dB(A)	dB(A)	dB(A)	dB(A)	dB(A)	dB(A)	dB(A)	dB(A)	dB(A)	ub(A)	dB(A)
6-Oct-21	15:52	69.2	70.6	66.5	68	69.9	65.4	69.2	70.6	67.4	68.5	70.2	66.6	68.6	69.1	66.5	69.6	70.1	67.6	69	75
12-Oct-21	15:14	74.9	77	70.9	72.2	75	68.8	71.9	73.5	68.7	71.9	73.7	68.7	70.8	72.6	66.7	70	72.5	67.7	72	75
18-Oct-21	13:04	73.5	76.7	68.8	71.2	72.4	69.2	72.5	75.2	68.2	71.2	73.5	68.6	71.7	73.7	69	72.2	73.9	69.9	72	75
29-Oct-21	15:00	69.5	70.9	67.7	69.4	71.4	67.3	69.9	71.8	67.4	72.2	73.8	70.2	70.8	71	68.5	69.2	70.5	67.0	70	75

CEDD Contract No. NTE/07/2016





Noise Meas	uremen	t Resul	lts (dB)	of NMS	56																
	Stort	1st	Leq (5r	nin)	2nd	Leq (51	min)	3rd	Leq (5)	min)	4th	Leq (51	nin)	5th	Leq (51	nin)	6th	Leq (51	min)	Log20min	Limit
Date	Start Time	ΔΩ	L10,	L90,	Leq,	L10,	L90,	Leq,	L10,	L90,	Leq,	L10,	L90,	Leq,	L10,	L90,	Leq,	L10,	L90,	Leq30min, dB(A)	Level
	Time	dB(A)	dB(A)	dB(A)	dB(A)	dB(A)	dB(A)	dB(A)	dB(A)	dB(A)	dB(A)	dB(A)	dB(A)	dB(A)	dB(A)	dB(A)	dB(A)	dB(A)	dB(A)	ub(A)	dB(A)
6-Oct-21	11:12	64.5	66.5	62.5	65.5	68.9	63.7	66.3	68.8	62.8	67.2	69.7	62.9	63.3	65	60.6	62.3	64.1	59.9	65	75
12-Oct-21	9:56	65.2	67.3	61	63.5	65.6	59.3	64.4	66.1	61.3	63.7	65.6	60.2	63.7	65.5	59	65.7	67.6	61.0	64	75
18-Oct-21	10:13	65.1	69.9	62.7	64.4	67.5	62.7	65.1	69.8	63.5	66.4	69.7	63.6	66	69.2	63.7	65	68.3	63.9	65	75
29-Oct-21	10:29	69.5	70.9	67.7	69.4	71.4	67.3	69.9	71.8	67.4	72.2	73.8	70.2	69.8	70.8	67.3	70.7	71.9	68.3	70	75

Noise Meas	uremei	nt Resu	lts (dB)	of NMS	S7																
	Stant	1st	Leq (5n	nin)	2nd	Leq (51	min)	3rd	Leq (51	min)	4th	Leq (5r	nin)	5th	Leq (51	nin)	6th	Leq (5r	nin)	I ag 20min	Limit
Date	Start Time	Leq,	L10,	L90,	Leq,	L10,	L90,	Leq,	L10,	L90,	Leq,	L10,	L90,	Leq,	L10,	L90,	Leq,	L10,	L90,	Leq30min, dB(A)	Level
	Time	$dB(\bar{A})$	dB(A)	dB(A)	dB(A)	dB(A)	dB(A)	dB(A)	dB(A)	dB(A)	dB(A)	dB(A)	dB(A)	dB(A)	dB(A)	dB(A)	dB(A)	dB(A)	dB(A)	ub(A)	dB(A)
6-Oct-21	11:12	64.5	66.5	62.5	65.5	68.9	63.7	66.3	68.8	62.8	67.2	69.7	62.9	63.3	65	60.6	62.3	64.1	59.9	65	75
12-Oct-21	10:38	66.6	69.1	62.5	64.2	68.7	61.7	66.5	70.2	61.7	67.5	71.9	63	65.8	69.9	61.3	66.7	70.8	62.2	66	75
18-Oct-21	10:58	65.2	68.1	61.6	65.1	67.3	62	67.2	69.2	62.6	65.3	67.3	61	67.1	69.5	62	66.7	68.5	61.1	66	75
29-Oct-21	11:13	69.6	72	65.5	69.5	72.5	65.5	68.2	70	63.5	69.1	71	64.7	63.7	64.7	61.7	63.2	65.4	60.4	68	75

Noise Measu	uremer	t Resul	ts (dB)	of NMS	88																
	Stant	1st	Leq (5n	nin)	2nd	Leq (51	nin)	3rd	Leq (51	nin)	4th	Leq (51	nin)	5th	Leq (5r	nin)	6th	Leq (5r	nin)	Log20min	Limit
Date	Start Time	Leq,	L10,	L90,	Leq,	L10,	L90,	Leq,	L10,	L90,	Leq,	L10,	L90,	Leq,	L10,	L90,	Leq,	L10,	L90,	Leq30min, dB(A)	Level
	Time	dB(A)	dB(A)	dB(A)	dB(A)	dB(A)	dB(A)	dB(A)	dB(A)	dB(A)	dB(A)	dB(A)	dB(A)	dB(A)	dB(A)	dB(A)	dB(A)	dB(A)	dB(A)	ub(A)	dB(A)
7-Oct-21	10:12	60.3	62.9	57.1	60.4	62.7	57.5	62.6	64.1	56.5	61.1	62.4	56.6	60.3	62.9	56.2	62.5	64.7	57.7	61	75
16-Oct-21	9:23	61.2	65.6	58.3	61.4	64.7	58.3	63.5	66.5	56.3	59.4	63.7	55.5	62.3	65.7	57.6	61.1	64.5	58.9	62	75
20-Oct-21	13:04	64.2	66.5	59.2	64.2	66.2	60.7	65.8	67.7	62.9	64.1	66.1	61	64.7	67.3	59.3	65.1	67.6	61.0	65	75
26-Oct-21	10:46	56.4	58.7	52.1	56.3	59.4	50.2	56.6	59.8	50.5	56.6	58.1	50.9	57.5	59	51.4	57.4	59.4	51.0	57	75

CEDD Contract No. NTE/07/2016

Environmental Team for Development of Anderson Road Quarry Site – Site Formation and Associated Infrastructure Works Monthly Environmental Monitoring & Audit Report (October 2021)

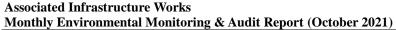


NOISE MONITORING RESULT DATABASE FOR CONTRACT 3

Noise Meas	uremen	t Resu	lts (dB)	of CN1	L																
	Start	1st	Leq (5n	nin)	2nd	Leq (5r	nin)	3rd	Leq (51	min)	4th	Leq (5r	nin)	5th	Leq (5r	nin)	6th	Leq (51	nin)	Leg30min,	Limit
Date	Time	Leq,	L10,	L90,	Leq,	L10,	L90,	Leq,	L10,	L90,	Leq,	L10,	L90,	Leq,	L10,	L90,	Leq,	L10,	L90,	dB(A)	Level
	Tillic	dB(A)	dB(A)	dB(A)	dB(A)	dB(A)	dB(A)	dB(A)	dB(A)	dB(A)	dB(A)	dB(A)	dB(A)	dB(A)	dB(A)	dB(A)	dB(A)	dB(A)	dB(A)	UD(A)	dB(A)
7-Oct-21	11:45	60.5	61.2	59.4	60.7	60.7	59.7	63.5	63.5	58.4	59.4	60.6	57.5	59.2	60.9	58.9	61.5	62.8	59.1	61	70
16-Oct-21	10:59	64.6	65.1	58.6	65.5	65.6	59.8	63.6	64.6	59.5	63.2	65.8	60.5	60.3	61.9	59.6	60.1	60.9	59.3	63	70
20-Oct-21	10:11	62.2	65.0	59.5	63.0	65.0	60.5	65.0	66.5	62.5	64.1	65.0	62.5	63.8	65.0	60.0	67.5	68.5	64.0	65	70
26-Oct-21	16:59	70.5	72.6	67.0	69.5	71.0	66.0	69.2	69.4	65.4	68.5	69.4	67.1	68.5	69.0	66.5	69.0	71.8	67.1	69	70

Noise Meas	uremer	t Resu	lts (dB)	of CN2	2																
	C40-114	1st	Leq (5n	nin)	2nd	Leq (51	min)	3rd	Leq (5)	min)	4th	Leq (51	min)	5th	Leq (51	min)	6th	Leq (51	min)	I	Limit
Date	Start Time		L10,	L90,	Leq,	L10,	L90,	Leq,	L10,	L90,	Leq,	L10,	L90,	Leq,	L10,	L90,	Leq,	L10,	L90,	Leq30min, dB(A)	Level
	Time	dB(A)	dB(A)	dB(A)	dB(A)	dB(A)	dB(A)	dB(A)	dB(A)	dB(A)	dB(A)	dB(A)	dB(A)	dB(A)	dB(A)	dB(A)	dB(A)	dB(A)	dB(A)	ub(A)	dB(A)
7-Oct-21	11:09	61.6	62.9	57.2	59.5	61.8	56.5	63.2	64.7	57.7	62.2	64.2	56.6	65.7	65	58.9	63.2	63.2	57	63	70
16-Oct-21	10:22	64.8	66.5	63	64.8	65.5	62.8	62	64.8	61.7	65.3	65.9	62.9	63.1	64.8	62.9	64.5	66.7	63.8	64	70
20-Oct-21	10:58	65.5	67	63.5	66.4	68	63	68.2	70	64	68.4	71.5	65	68.9	72	65.5	69.5	71	67.0	68	70
26-Oct-21	16:24	56.1	57.4	53.4	57.7	58.4	53.9	57.5	59.7	55.1	58.4	60.7	55.4	57.2	59.7	53.6	58.6	60.7	55.7	58	70

Noise Measu	uremer	nt Resul	lts (dB)	of CN3	}																
	Stout	1st	Leq (5n	nin)	2nd	Leq (5	min)	3rd	Leq (5	min)	4th	Leq (51	nin)	5th	Leq (51	nin)	6th	Leq (51	min)	Lag20min	Limit
Date	Start Time	Leq,	L10,	L90,	Leq,	L10,	L90,	Leq,	L10,	L90,	Leq,	L10,	L90,	Leq,	L10,	L90,	Leq,	L10,	L90,	Leq30min, dB(A)	Level
	Time	dB(A)	dB(A)	dB(A)	dB(A)	dB(A)	dB(A)	dB(A)	dB(A)	dB(A)	dB(A)	dB(A)	dB(A)	dB(A)	dB(A)	dB(A)	dB(A)	dB(A)	dB(A)	ub(A)	dB(A)
7-Oct-21	15:06	62.7	63.3	59.9	59.5	62.2	57.4	60.7	62.3	55.8	60.3	62.6	55.6	57	59.9	54.2	59.5	61.9	55.3	60	75
16-Oct-21	14:31	62.6	65.2	57.6	64.5	67.4	58	62.8	64.6	57	63.7	65.9	59.5	63	66.8	58.6	64.5	66.9	58.9	64	75
20-Oct-21	14:36	59.6	61.4	56.3	60.2	62.3	56.7	59.2	61.6	55.8	61.8	62.3	56.7	60.1	62.9	56.1	59.7	61.9	55.0	60	75
26-Oct-21	14:24	60.7	62.3	56	59.2	61.1	55.3	60.7	62.4	56	61.5	62.7	55.5	61.6	62.4	56.6	57.2	59.5	55.6	60	75



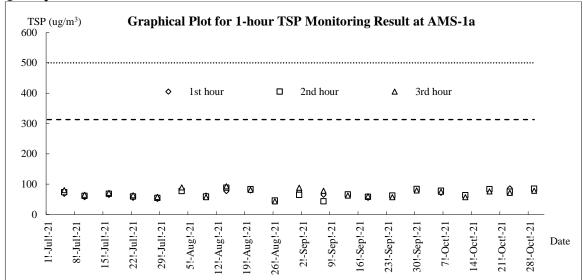



Appendix I

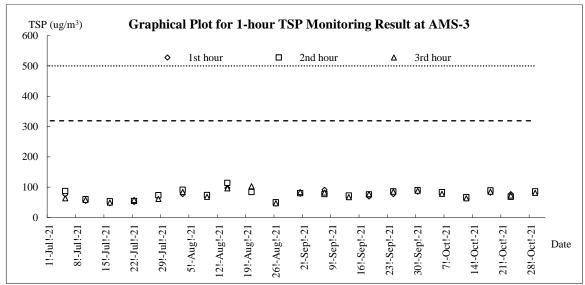
Graphical Plots for Monitoring Result

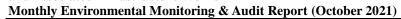


Air Quality - 1-hour TSP

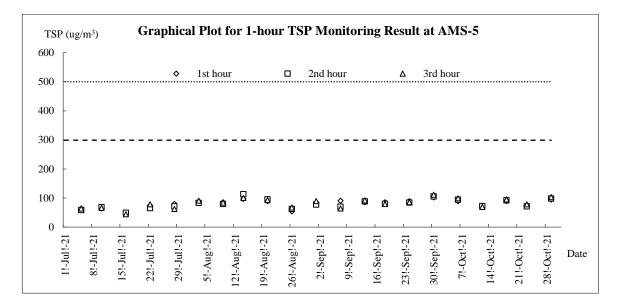


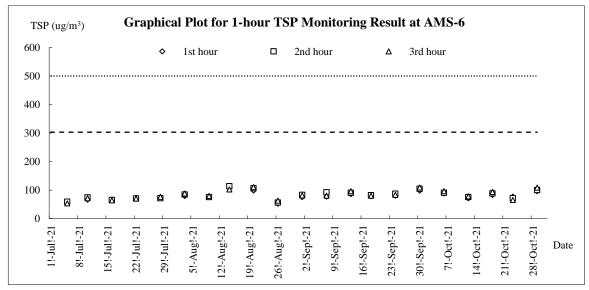









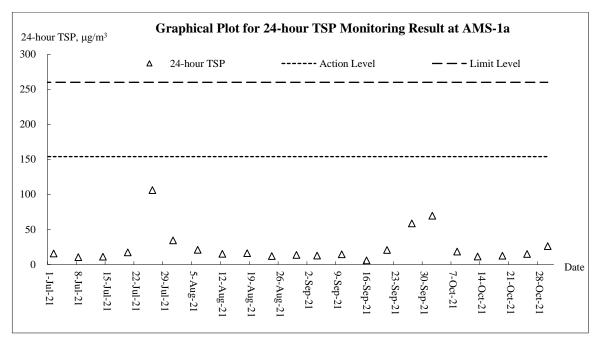


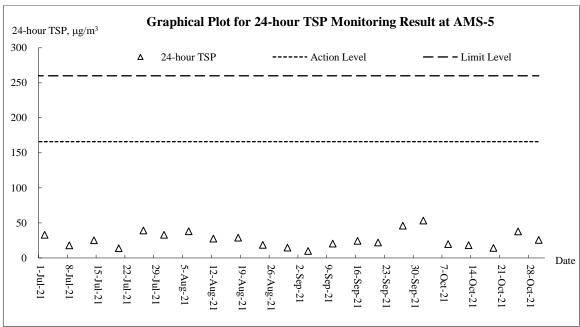




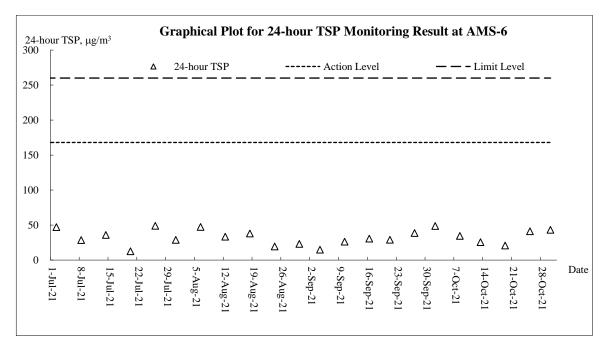


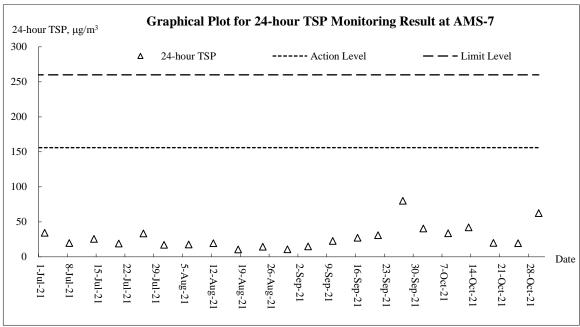
Air Quality - 24-hour TSP

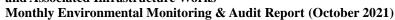






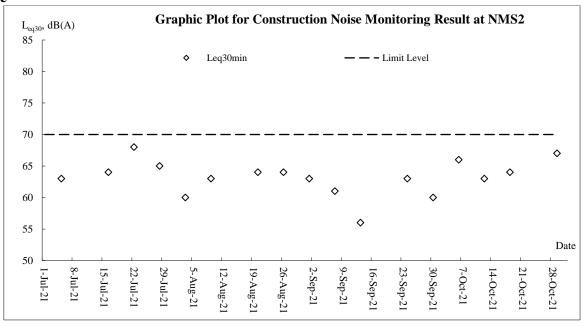


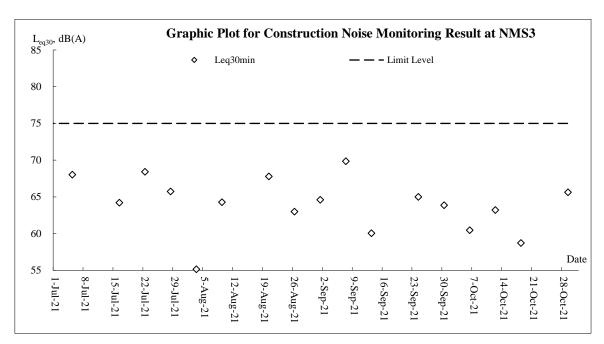






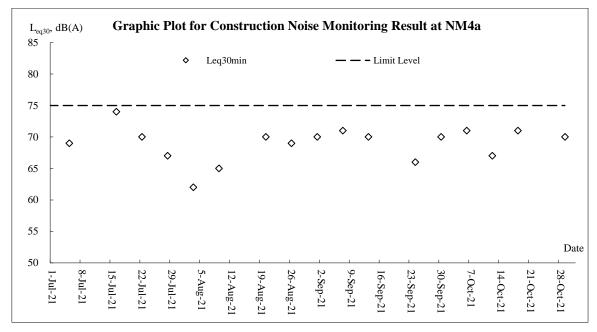
Noise

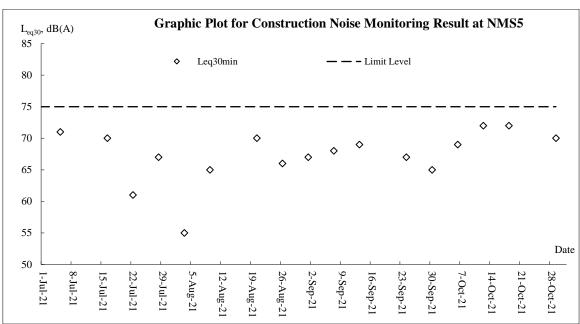


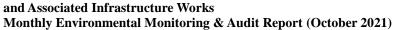




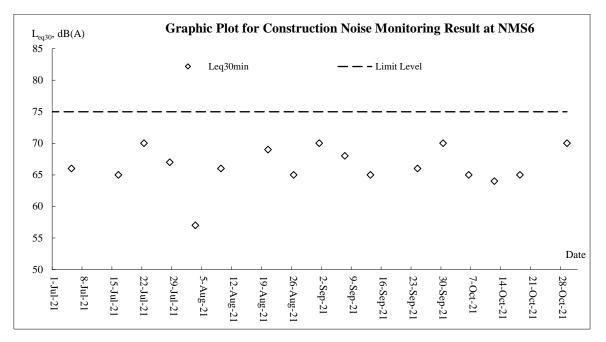
and Associated Infrastructure Works

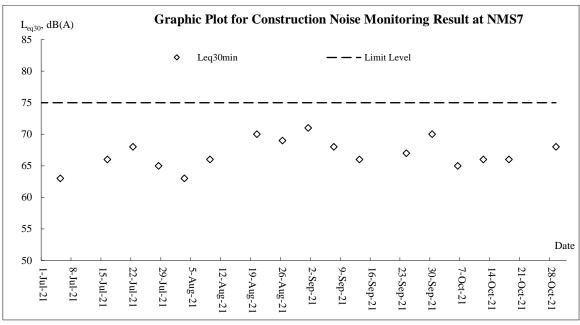




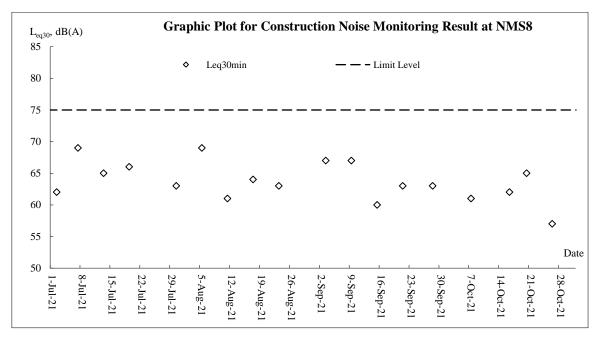


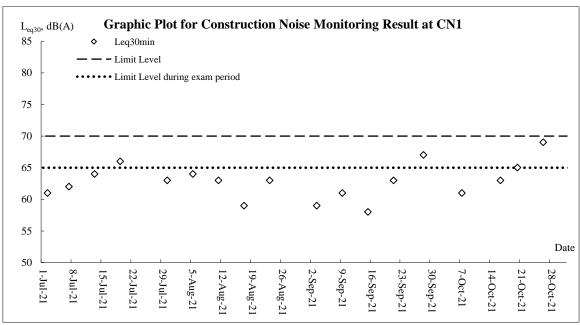




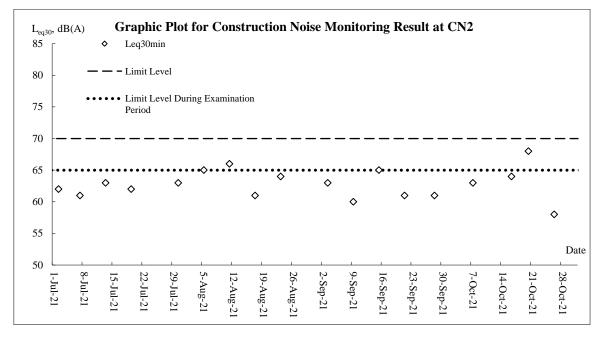


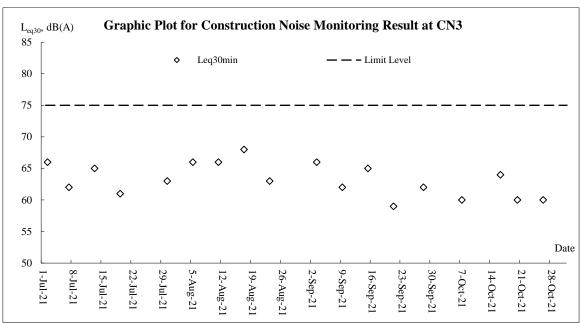














Appendix J

Meteorological Data

CEDD Contract No. NTE/07/2016 Environmental Team for Development of Anderson Road Quarry Site – Site Formation and Associated Infrastructure Works



Monthly Environmental Monitoring & Audit Report (October 2021)

			Total	Kwun Tong Station	Kai Tal	k Station	King's Park Station
Date		Weather	Rainfall (mm)	Mean Air Temp. (°C)	Wind Speed (km/h)	Wind Direction	Mean Relative Humidity (%)
1-Oct-21	Fri	Hot with sunny periods on Thursday.	Trace	30.3	10.5	Е	79
2-Oct-21	Sat	Moderate to fresh easterly winds	0	29.7	9.7	E/SE	81
3-Oct-21	Sun	Hot and dry during the day tomorrow.	1.9	27.6	12.5	Е	78
4-Oct-21	Mon	Mainly cloudy with a few showers.	0	28.9	15.5	E/SE	68
5-Oct-21	Tue	Sunny intervals during the day.	Trace	29.3	13.2	Е	71
6-Oct-21	Wed	Fresh east to northeasterly winds	Trace	28.5	15.5	Е	64.5
7-Oct-21	Thu	Moderate easterly winds	43.9	26.9	23	Е	73.7
8-Oct-21	Fri	Sunny periods in the afternoon.	329.7	25.2	23	Е	92
9-Oct-21	Sat	Moderate east to northeasterly winds.	130.3	26.1	19.7	E	81.7
10-Oct-21	Sun	Moderate northeasterly winds.	45.1	28.7	13.7	E	82.5
11-Oct-21	Mon	Cloudy periods tonight.	0	28.7	15.7	N/NW	69.2
12-Oct-21	Tue	Occasionally fresh offshore at first.	0.2	24.2	18.7	N/NW	61.5
13-Oct-21	Wed	Moderate easterly winds	57.7	Mainten ance	15	Е	79
14-Oct-21	Thu	Sunny periods in the afternoon.	13.3	Mainten ance	12.5	Е	80.7
15-Oct-21	Fri	Moderate east to northeasterly winds.	4.6	Mainten ance	8	E/SE	83.7
16-Oct-21	Sat	Moderate northeasterly winds.	Trace	Mainten ance	10.5	N/NE	75.2
17-Oct-21	Sun	Cloudy periods tonight.	0	Mainten ance	11.7	N/NE	64.5
18-Oct-21	Mon	Mainly fine in the afternoon.	0	Mainten ance	6.2	N	64.5
19-Oct-21	Tue	Mainly fine and dry.	0	Mainten ance	8.7	E/SE	72.2
20-Oct-21	Wed	Mainly cloudy tonight.	0.1	Mainten ance	12.2	Е	75
21-Oct-21	Thu	Moderate north to northeasterly winds	0.7	Mainten ance	7.5	E/SE	78.5
22-Oct-21	Fri	Occasionally fresh offshore at first.	Trace	20	16.2	NW	80
23-Oct-21	Sat	Becoming fine and dry.	0	20	10.7	NW	77.5
24-Oct-21	Sun	Sunny periods in the afternoon.	0	22.5	8.7	N	64
25-Oct-21	Mon	Moderate east to northeasterly winds.	0	22.6	7.5	N/NE	59.5
26-Oct-21	Tue	Moderate northeasterly winds.	0	24.4	9.5	E/SE	64
27-Oct-21	Wed	Cloudy periods tonight.	Trace	25	9.2	E/SE	75.5
28-Oct-21	Thu	Mainly fine in the afternoon.	0.1	25	15.8	E/SE	77.5
29-Oct-21	Fri	Moderate easterly winds, fresh offshore at first.	1.1	24.5	17	Е	76.2
30-Oct-21	Sat	Cloudy periods tonight.	2.4	23.6	15	Е	75
31-Oct-21	Sun	Mainly fine in the afternoon.	0	23.5	14.2	Е	71.2



Appendix K

Waste Flow Table

Site Formation and Infrastructure Works for Development of Anderson Road Quarry Site

Monthly Summary Waste Flow Table for <u>2021</u> (year)

		Actual Quan	tities of Inert C&I	O Materials Genera	ted Monthly			Actual Quantities	of C&D Wastes (Generated Monthly	
Month	Total Quantity Generated	Hard Rock and Large Broken Concrete	Reused in the Contract (see Note 6)	Reused in other Projects (see Note 8)	Disposed as Public Fill	Imported Fill	Metals (see Note 9)	Paper/ cardboard packaging	Plastics (see Note 3)	Chemical Waste (see Note 5)	Others, e.g. general refuse
	(in '000m ³)	(in '000m ³)	(in '000m ³)	(in '000m ³)	(in '000m ³)	(in '000m ³)	(in '000 kg)	(in '000kg)	(in '000kg)	(in '000kg)	(in '000m ³)
Jan	42.293	0.000	9.773	31.040	1.480	0.180	0.000	0.000	0.000	0.000	0.110
Feb	15.750	0.000	2.893	11.601	1.256	0.000	0.000	0.047	0.006	0.000	0.121
Mar	34.287	0.000	12.750	21.267	0.270	0.000	0.012	1.064	0.006	0.000	0.131
Apr	15.432	0.000	2.688	11.312	1.432	0.650	0.000	0.000	0.000	0.000	0.044
May	16.995	0.000	6.428	9.857	0.711	1.452	0.005	0.015	0.004	0.000	0.116
Jun	42.427	0.000	5.834	33.957	2.637	0.000	0.000	0.045	0.000	0.000	0.120
Sub-total	167.184	0.000	40.365	119.034	7.786	2.282	0.017	1.171	0.016	0.000	0.642
Jul	13.271	0.000	1.957	8.863	2.452	0.000	0.000	0.000	0.000	0.000	0.103
Aug	32.172	0.000	9.886	20.257	2.029	0.000	0.000	0.000	0.000	0.000	0.129
Sep	20.751	0.000	6.493	12.679	1.579	0.000	0.003	0.904	0.000	0.000	0.107
Oct	16.740	0.000	5.910	9.223	1.606	0.000	0.007	0.018	0.000	0.000	0.068
Total	250.118	0.000	64.611	170.055	15.452	2.282	0.027	2.093	0.016	0.000	1.049

Notes:

- (1) The performance targets are given in PS Clause 1.119 (14).
- (2) The waste flow table shall also include C&D materials that are specified in the Contract to be imported for use at the Site.
- (3) Plastics refer to plastic bottles/containers, plastic sheets/foam from packaging material and waste will be collected by recycler for recycling.
- (4) Use the conversion factor, density of general refuse (1 t/m³) and inert C&D materials (2 t/m³).
- (5) Use the conversion factor for chemical waste (0.88kg/L).
- (6) Assume a dump truck delivers 7.5 m³ material in 1 trip.
- (7) The cut-off date of this summary is 20th of each month.
- (8) The Inert C&D materials of reused in other Projects including glass materials.
- (9) The C&D waste generation of metal including rechargable battery recycling.

Name of Department : <u>CEDD</u>

Monthly Summary Waste Flow Table for 2021 (year)

IPS Clause 1 1291

					[PS C	lause 1.129]	****				
		Actual Quanti	ties of Inert C&	&D Materials G	enerated Mont	hly	Act	ual Quantities o	f C&D Wastes	Generated Mo	onthly
Month	Total Quantity Generated	Hard Rock & Large Broken Concrete	Reused in the Contract	Reused in other Projects	Disposed as Public Fill	Imported Fill	Metals	Paper/ cardboard packaging	Plastics (see Note 3)	Chemicals Waste	Others, e.g. general refuse
	(in '000 m ³)	(in '000 m ³)	(in '000 m ³)	(in '000 m ³)	(in '000 m ³)	(in '000 m ³)	(in '000 kg)	(in '000 kg)	(in '000 kg)	(in '000 kg)	(in '000 m ³)
Jan	0.04	0	0	0	0.04	0	0	0	0	0	0.08
Feb	0.01	0	0	0	0.01	0	0	0	0	0	0.05
Mar	0.02	0	0	0	0.02	0	0	0	0	0	0.15
Apr	0.05	0	0	0	0.05	0	0	0	0	0	0.29
May	0.12	0	0	0	0.12	0	0	0	0	0	0.09
June	0.15	0	0	0	0.15	0	0	0	0	0	0.05
Sub-total	0.39	0	0	0	0.39	0	0	0	0	0	0.71
July	0.27	0	0	0	0.27	0	0	0	0	0	0.11
Aug	0.06	0	0	0	0.06	0	0	0	0	0	0.06
Sept	0.01	0	0	0	0.01	0	0	0	0	0	0.06
Oct	0.03	0	0	0	0.03	0	0	0	0	0	0.09
Nov	_		-	-	-	-	-	-	-	-	-
Dec	-	_	-	-	-	-	-	-	_	_	_
Total	0.76	0	0	0	0.76	0	0	0	0	0	1.03

Notes:

The performance targets are given in PS Clause 6.14

The waste flow table shall also include C&D materials that are specified in the Contract to be imported for use at the Site.

Plastics refer to plastic bottles/containers, plastic sheets/foam from packaging material.

The Contractor shall also submit the latest forecast of the total amount of C&D materials expected to be generated from the Works. Together with a breakdown of the nature where the total amount of C&D materials expected to be generated from the Works is equal to or exceeding 50,000 m³. (1) (2) (3) (4)

Appendix 13 – Monthly Summary Waste Flow Table

Page 1 of 1

Contract No. : <u>NE/2016/05</u>

Development of Anderson Road Quarry Site - Road Improvement Works and Pedestrian Connectivity Facilities Works Phase 2A

Monthly Summary Waste Flow Table for <u>2021</u> (year)

		Actual Quan	tities of Inert C&I	O Materials Genera	ted Monthly			Actual Quantities	of C&D Wastes (Generated Monthly	
Month	Total Quantity Generated	Hard Rock and Large Broken Concrete	Reused in the Contract (see Note 6)	Reused in other Projects (see Note 6)	Disposed as Public Fill	Imported Fill	Metals	Paper/ cardboard packaging	Plastics (see Note 3)	Chemical Waste (see Note 5)	Others, e.g. general refuse
	(in '000m ³)	(in '000m ³)	(in '000m ³)	(in '000m ³)	(in '000m ³)	(in '000m ³)	(in '000 kg)	(in '000kg)	(in '000kg)	(in '000kg)	(in '000m ³)
Jan	1.858	0.000	0.000	0.349	1.509	0.000	0.000	0.057	0.006	0.000	0.159
Feb	2.713	0.000	0.023	0.253	2.438	0.000	0.000	0.000	3.472	0.000	0.057
Mar	3.793	0.000	0.143	0.746	2.905	0.000	0.000	0.000	0.210	0.000	0.102
Apr	0.869	0.000	0.000	0.000	0.869	0.000	0.000	0.000	0.238	0.000	0.032
May	1.173	0.000	0.000	0.126	1.047	0.000	0.000	0.055	0.776	0.000	0.027
Jun	1.134	0.000	0.000	0.000	1.134	0.000	0.000	0.000	0.980	0.000	0.034
Sub-total	11.542	0.000	0.165	1.474	9.903	0.000	0.000	0.112	5.682	0.000	0.411
Jul	1.068	0.000	0.000	0.000	1.068	0.000	0.001	0.596	0.239	0.000	0.033
Aug	5.846	0.000	0.000	0.000	5.846	0.000	0.000	0.000	0.308	0.000	0.066
Sep	3.286	0.000	0.000	0.000	3.286	0.000	0.001	0.000	0.008	0.000	0.026
Oct	1.244	0.000	0.159	0.000	1.085	0.000	0.007	0.452	0.574	0.000	0.026
Nov											
Dec											
Total	22.986	0.000	0.324	1.474	21.188	0.000	0.009	1.160	6.811	0.000	0.562

Notes:

- (1) The performance targets are given in PS Clause 1.129 (4).
- (2) The waste flow table shall also include C&D materials that are specified in the Contract to be imported for use at the Site.
- (3) Plastics refer to plastic bottles/containers, plastic sheets/foam from packaging material and waste will be collected by recycler for recycling.
- (4) Use the conversion factor, density of general refuse (1 t/m^3) and inert C&D materials (2 t/m^3).
- (5) Use the conversion factor for chemical waste (0.88kg/L).
- (6) Assume a dump truck delivers 7.5 m³ material in 1 trip.

Contract No.: ED/2020/02

Monthly Summary Waste Flow Table

	Ac	tual Quantitie	s of Inert C&I	O Materials Ge	nerated Mont	hly	Actua	al Quantities o	f C&D Wastes	Generated M	lonthly
Month	Total Quantity of Materials Generated	Hard Rock, Large Broken Concrete	Reused in the Contract	Reused in other Projects	Disposed as Public Fill	Imported Fill	Metals	Paper/ cardboard packaging	Plastics (see Note 3)	Chemical Waste	Others, e.g. general refuse
	(in '000 m ³)	(in '000 m ³)	(in '000 m ³)	(in '000 m ³)	(in '000 m ³)	(in '000 m ³)	(in '000 kg)	(in '000 kg)	(in '000 kg)	(in '000 kg)	(in '000 m ³)*
Year 2021											
Jan	0.000	0.000	0.000	0.000	0.000	0.000	0.000	0.000	0.000	0.000	0.000
Feb	0.000	0.000	0.000	0.000	0.000	0.000	0.000	0.000	0.000	0.000	0.000
Mar	0.000	0.000	0.000	0.000	0.000	0.000	0.000	0.000	0.000	0.000	0.000
Apr	0.000	0.000	0.000	0.000	0.000	0.000	0.000	0.000	0.000	0.000	0.000
May	0.000	0.000	0.000	0.000	0.000	0.000	0.000	0.000	0.000	0.000	0.000
June	0.000	0.000	0.000	0.000	0.000	0.000	0.000	0.000	0.000	0.000	0.000
July	0.000	0.000	0.000	0.000	0.000	0.000	0.000	0.000	0.000	0.000	0.000
Aug	0.000	0.000	0.000	0.000	0.000	0.000	0.000	0.000	0.000	0.000	0.000
Sep	0.000	0.000	0.000	0.000	0.000	0.000	0.000	0.000	0.000	0.000	0.020
Oct	0.000	0.000	0.000	0.000	0.000	0.000	0.000	0.000	0.000	0.000	0.012
Nov	0.000	0.000	0.000	0.000	0.000	0.000	0.000	0.000	0.000	0.000	0.000
Dec	0.000	0.000	0.000	0.000	0.000	0.000	0.000	0.000	0.000	0.000	0.000
2021 Total	0.000	0.000	0.000	0.000	0.000	0.000	0.000	0.000	0.000	0.000	0.000
Accumulated Total	0.000	0.000	0.000	0.000	0.000	0.000	0.000	0.000	0.000	0.000	0.032

^{*}Remarks: Conversion factor for general refuse, 1 tonne = 2m³

	Rev. No.	7
ED/2019/02 - Environmental Management Plan	Issue Date	31-Oct-2021
Appendices - Appendix 13	Issue Date	31-001-2021

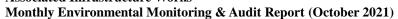
Name of Department : _CEDD ___ Contract No. : __ED/2019/02

Monthly Summary Waste Flow Table for 2021 (year)

,				&D Materials G	enerated Mont	thly	Annu	al Quantities of	C&D Material	s Generated N	Ionthly
Month	Total Quantity Generated	Hard Rock & Large Broken Concrete	Reused in the Contract	Reused in other Projects	Disposed as Public Fill	Imported Fill	Metals	Paper/ cardboard packaging	Plastics (see Note 2)	Chemicals Waste	Others, e.g. general refuse
	(in '000 m ³)	(in '000 m ³)	(in '000 m ³)	(in '000 m ³)	(in '000 m ³)	(in '000 m ³)	(in '000 kg)	(in '000 kg)	(in '000 kg)	(in '000 kg)	(in '000 m ³)
Jan											
Feb											
Mar	0	0	0	0	0	0	0	0	0	0	0
Apr	0	0	0	0	0	0	0	0	0	0	0
May	0	0	0	0	0	0	0	0	0	0	0.03
June	0	0	0	0	0	0	0	0	0	0	0.01
Sub-total	0	0	0	0	0	0	0	0	0	0	0.04
July	0.01	0	0	0	0.01	0	0	0	0	0	0.02
Aug	0.04	0	0	0	0.04	0	0	0	0	0	0.10
Sept	0	0	0	0	0	0	0	0	0	0	0.05
Oct	0	0	0	0	0	0	0	0	0	0	0.05
Nov											
Dec											
Total	0.05	0	0	0	0.05	0	0	0	0	0	0.26

Notes: (1) The waste flow table shall also include C&D materials that are specified in the Contract to be imported for use at the Site.

(2) Plastics refer to plastic bottles/containers, plastic sheets/foam from packaging material.





Appendix L

Implementation Schedule for Environmental Mitigation Measures



EM&A	Recommended Mitigation Measures	Objectives of the Recommended	Who to implement	Location of the	Implementation Status				
Ref.	9	Measures & Main Concern to Address	the measures?	measure	Contract 1	Contract 2	Contract 3	Contract 5	
	ct (Contraction Phase)								
S4.7.2 to S4.7.5	Mitigation measures in form of regular watering under a good site practice should be adopted. Watering once per hour on exposed worksites and haul road is proposed to achieve dust removal efficiency of 91.7%. While the above watering frequencies are to be followed, the extent of watering may vary depending on actual site conditions but should be sufficient to maintain an equivalent intensity of no less than 1.75 L/m ² to achieve the respective dust removal efficiencies.	Minimize dust impact at the nearby sensitive receivers	Contractor	All construction sites	V	V	V	V	
S4.7.6	The Contractor shall follow the procedures and requirements given in the Air Pollution Control (Construction ion Dust) Regulation.	Minimize dust impact at the nearby sensitive receivers	Contractor	All construction sites	V	V	V	V	
S4.7.6	Following dust suppression measures should also be incorporated by the Contractor to control the dust nuisance throughout the construction phase: Any excavated or stockpile of dusty material should be covered entirely by impervious sheeting or sprayed with water to maintain the entire surface wet and then removed or backfilled or reinstated where practicable within 24 hours of the excavation or unloading; Any dusty materials remaining after a stockpile is removed should be wet ted with water and cleared from the surface of roads; A stockpile of dusty materials should not be extend beyond the pedestrian barriers, fencing or traffic cones; The load of dusty materials on a vehicle leaving a construction ion site should be covered entirely by impervious sheeting to ensure that the dusty materials do not leak from the vehicle; Where practicable, vehicle washing facilities with high pressure water jet should be provided at every discernible or designated vehicle exit point. The area where vehicle washing takes place and the road sect ion between the washing facilities and the exit point should be paved with concrete, bituminous materials or hardcores; When there are open excavation and reinstatement works, hoarding of not less than 2.4m high should be provided as far as practicable along the site boundary with provision for public crossing. Good site practice shall also be adopted by the Contractor to ensure the conditions of the hoardings are properly maintained throughout the construction ion period. The port ion of any road leading only to construction ion site that is within 30m of a vehicle entrance or exit should be kept clear of dusty materials; Surfaces where any pneumatic or power-driven drilling, cutting, polishing or other mechanical breaking operation takes place should be sprayed with water or a dust suppression chemical continuously; Any area that involves demolition activities should be sprayed with water or a dust suppression chemical immediately prior to, during and immediately	Minimize dust impact at the nearby sensitive receivers	Contractor	All construction sites	@	@	@	@	



EM&A Ref.	Recommended Mitigation Measures	Objectives of the Recommended Measures & Main	Who to implement the	Location of the		-	tation Status	
		Concern to Address	measures?	measure	Contract 1	Contract 2	Contract 3	Contract 5
	 after the activities so as to maintain the entire surface wet; Where a scaffolding is erected around the perimeter of a building under construction, effective dust screens, sheeting or netting should be provided to enclose the scaffolding from the ground floor level of the building, or a canopy should be provided from the first floor level up to the highest level of the scaffolding; Any skip hoist for material transport should be totally enclosed by impervious sheeting; Every stock of more than 20 bags of cement or dry pulverised fuel ash (PFA) should be covered entirely by impervious sheeting or placed in an area sheltered on the top and the 3 sides; Cement or dry PFA delivered in bulk should be stored in a closed silo fit ted with an audible high level alarm which is interlocked with the material filling line and no overfilling is allowed; and Exposed earth should be properly treated by compact ion, turfing, hydroseeding, vegetation planting or sealing with latex, vinyl, bitumen, shortcrete or other suitable surface stabiliser within six months after the last construction activity on the construction site or part of the construction site where the exposed earth lies. 							
S4.7.7	Implement regular dust monitoring under EM&A programme during the Construction phase.	Control construction airborne noise	Selected Representati ve dust monitoring station	All construction sites where practicable	V	N/A	N/A	N/A
	act (Contraction Phase)							
\$5.6.9	 Implement the following good site management practices: only well-maintained plant should be operated on-site and plant should be serviced regularly during the construction ion programme; machines and plant (such as trucks, cranes) that may be in intermittent use should be shut down between work periods or should be throttled down to a minimum; plant known to emit noise strongly in one direct ion, where possible, be orientated so that the noise is directed away from nearby NSRs; silencers or mufflers on construction ion equipment should be properly fit ted and maintained during the construction ion works; mobile plant should be sited as far away from NSRs as possible and practicable; and material stockpiles, mobile container site office and other structures should be effectively utilised, where practicable, to screen noise from on-site construction activities. 	Control construction ion airborne noise	Contractor	All construction sites where practicable	@ V	V	V	(e)
S5.6.11 to	Use of "Quiet" Plant and Working Methods.	Reduce the noise	Contractor	All	V	N/A	N/A	N/A



EM&A	Recommended Mitigation Measures	Recommended im Measures & Main	Who to implement	Location of the		Implemen	tation Status	
Ref.		Concern to Address	the measures?	measure	Contract 1	Contract 2	Contract 3	Contract 5
S5.6.13		levels of plant items		construction sites where practicable				
S5.6.14	Install temporary site hoarding (approx 2.5m high) located on the site boundaries between noisy construction activities and NSRs. The conditions of the hoardings shall be properly maintained throughout the construction period.	Reduce the construction ion noise levels at low-level zone of NSRs through partial screening.	Contractor	All construction sites where practicable	V	V	V	V
\$5.6.15 to \$5.6.18	Install movable noise barriers, full enclosure and acoustic mat, screen the noisy plants including air compressor and generator.	Screen the noisy plant items to be used at all construction sites	Contractor	All construction ion sites where practicable	V	V	N/A	N/A
S5.6.19	Sequencing operation of construction plants equipment.	Operate sequentially within the same work site to reduce the construction airborne noise	Contractor	All construction ion sites where practicable	V	V	N/A	N/A
S5.6.34	Implement temporary noise barrier along Road L4.	Further reduce the construction ion airborne noise	Contractor	Road L4 of ARQ	N/A	N/A	N/A	N/A
S5.6.35	Implement a noise monitoring under EM&A programme.	Monitor the construction noise levels at the selected representative locations	Contractor	Selected Representati ve Noise monitoring stations	V	N/A	N/A	N/A
Water Qua	dity Impact (Contraction Phase)					•		
S6.6.3	Construction Runoff In accordance with the Practice Note for Professional Persons on Construction ion Site Drainage, Environmental Protect ion Department, 1994 (ProPECC PN 1/94), best management practices should be implemented as far as practicable as below: • At the start of site establishment, perimeter cut -off drains to direct off-site water around the site should be constructed with internal drainage works. Channels (both temporary and permanent drainage pipes and culverts), earth bunds or sand bag barriers should be provided on site to direct stormwater to silt removal facilities. • Diversion of natural stormwater should be provided as far as possible. The design of temporary on-site drainage should prevent runoff going through site surface, construction machinery and equipment in order to avoid or	Control construction runoff	Contractor	All construction sites	@	@	@	V



EM&A Ref.	Recommended Mitigation Measures	Objectives of the Recommended Measures & Main	Who to implement the	Location of the	Implementation Status				
Kei.		Concern to Address	measures?	measure	Contract 1	Contract 2	Contract 3	Contract 5	
	minimize polluted runoff. Sediment at ion tanks with sufficient capacity, constructed from preformed individual cells of approximately 6 to 8 m² capacities, are recommended as a general mitigation measure which can be used for set t ling surface runoff prior to disposal. The system capacity shall be flexible and able to handle multiple inputs from a variety of sources and suited to applications where the influent is pumped. • The dikes or embankments for flood protect ion should be implemented around the boundaries of earthwork areas. Temporary ditches should be provided to facilitate the runoff discharge into an appropriate watercourse, through a silt /sediment t rap. The silt /sediment t raps should be incorporated in the permanent drainage channels to enhance deposit ion rates. • The design of efficient silt removal facilities should be based on the guidelines in Appendix A1 of ProPECC PN 1/94. The detailed design of the sand/silt traps should be undertaken by the contractor prior to the commencement of construction ion. • Construction works should be programmed to minimize surface excavation works during the rainy seasons (April to September). All exposed earth areas should be completed and vegetated as soon as possible after earthworks have been completed. If excavation of soil cannot be avoided during the rainy season, or at any time of year when rainstorms are likely, exposed slope surfaces should be covered by tarpaulin or other means. • All drainage facilities and erosion and sediment control structures should be regularly inspected and maintained to ensure proper and efficient operation at all times and particularly following rainstorms. Deposited silt and grit should be removed regularly and disposed of by spreading evenly over stable, vegetated areas. • Measures should be taken to minimise the ingress of site drainage into excavations. If the excavation of trenches in wet periods is necessary, it should be dug and backfilled in short sect ions wherever practicable. Water pumped out from trenche								
	Precautions to be taken at any time of year when rainstorms are likely, act								



EM&A Ref.	Recommended Mitigation Measures	Objectives of the Recommended Measures & Main	implement n the	Location of the		Implemen	tation Status	
Kei.		Concern to Address		measure	Contract 1	Contract 2	Contract 3	Contract 5
	 ions to be taken when a rainstorm is imminent or forecasted, and act ions to be taken during or after rainstorms are summarized in Appendix A2 of <i>ProPECC PN 1/94</i>. Particular attention should be paid to the control of silty surface runoff during storm events. All vehicles and plant should be cleaned before leaving a construction ion site to ensure no earth, mud, debris and the like is deposited by them on roads. An adequately designed and sited wheel washing facilities should be provided at every construction ion site exit where practicable. Wash-water should have sand and silt settled out and removed at least on a weekly basis to ensure the continued efficiency of the process. The sect ion of access road leading to, and exiting from, the wheel-wash bay to the public road should be paved with sufficient back all toward the wheel-wash bay to prevent vehicle tracking of soil and silty water to public roads and rains. Oil interceptors should be provided in the drainage system downstream of any oil/fuel pollution sources. The oil interceptors should be emptied and cleaned regularly to prevent the release of oil and grease into the storm water drainage system after accidental spillage. A bypass should be provided for the oil interceptors to prevent flushing during heavy rain. Construction ion solid waste, debris and rubbish on site should be collected, handled and disposed of properly to avoid water quality impacts. All fuel tanks and storage areas should be provided with locks and sited on sealed areas, within bun ds of a capacity equal to 110% of the storage capacity of the largest tank to prevent spilled fuel oils from reaching water sensitive receivers nearby. Regular environmental audit on the construction site should be carried out in order to prevent any malpractices. Not ices should be posted at conspicuous locations to remind the workers not to discharge any sewage or wastewater into the rivers. 							
S6.6.6 and 6.6.7	 Sewage from Workforce Portable chemical toilets should be provided for handling the construction sewage generated by the workforce. Assume that the capacity of the chemical toilets would be 0.4m3 and suck up twice a day under normal practices, around 45 chemical toilets would be required for the whole site at peak hour. And it should be noted that under normal construction periods, less chemical toilets would be needed. In addition, the total number of the chemical toilets would be subject to later detailed design, the capacity of the chemical toilets, and contractor's site practices. Nevertheless, a licensed contractor should be employed to provide appropriate and adequate portable toilets to cater around 37.5 m3/day sewage and be responsible for appropriate disposal and maintenance. Since portable chemical toilets will be provided, no adverse water quality impact from the workforce sewage is 	Handling of site sewage	Contractor	All construction sites	V	V	V	V



EM&A Ref.	Recommended Mitigation Measures	Objectives of the Recommended Measures & Main	Who to implement the	Location of the	Implementation Status				
Kei.		Concern to Address	measures?	measure	Contract 1	Contract 2	Contract 3	Contract 5	
	anticipated.								
	Notices should be posted at conspicuous locations to remind the workers not to discharge any sewage or wastewater into the nearby environment during the construction ion phase of the Project . Regular environmental audit on the construction ion site should be conducted in order to provide an effective control of any malpractices and achieve continual improvement of environmental performance on site. It is anticipated that sewage generation during the construction phase of the Project would not cause water quality impact after undertaking all required measure								
S6.6.8 and 6.6.9	Accidental Spillage To prevent accidental spillage of chemicals, proper storage and handling facilities should be provided. All the tanks, containers and storage area should be bunded and the locations should be locked as far as possible from the sensitive watercourse and storm drains. The Contractor is required to register as a chemical waste producer if chemical wastes would be generated from the construction ion activities. Storage of chemical waste arising from the construction ion activities should be well managed with suitable labels and warnings while disposal of those chemical wastes should be comply with the requirement states in Waste Disposal Ordinance (Cap 354) as well as Waste Disposal (Chemical Waste) (General) Regulations.	Prevention of accidental spillage	Contractor	All construction sites	@	V	V	V	
\$6.6.11- \$6.6.14	Groundwater from Contaminated Area The Contractor should apply for a discharge licence under the WPCO through the Regional Office of EPD for groundwater discharge. Prior to the excavation works within these potentially contaminated areas, the groundwater quality should be reviewed during the process of discharge license application. The compliancy to the TM-DSS and the existence of prohibited substance should be confirmed after further SI. If the review results indicated that the groundwater to be generated from the excavation works would be contaminated, the contaminated groundwater should be either properly treated in compliance with TMDSS or properly recharged into the ground. If wastewater treatment is deployed, the wastewater treatment unit shall deploy suitable treatment process (e.g. oil interceptor / activated carbon) to reduce the pollution level to an acceptable standard and remove any prohibited substances (e.g. Petroleum Carbon Ranges (PCRs)). All treated effluent from wastewater treatment plant shall meet the requirements as stated in TM-DSS and should be discharged into the foul sewers.	Minimize contaminated groundwater impacts	Contractor	All construction sites	NA	NA	NA	N/A	
	If groundwater recharging wells are deployed, recharging wells should be installed as appropriate for recharging the contaminated groundwater back into the ground.								



EM&A Ref.	Recommended Mitigation Measures	Objectives of the Recommended Measures & Main	im	Who to mplement the	Location of the		Implement	tation Status	
IXCI.		Concern to Addre	l l	neasures?	measure	Contract 1	Contract 2	Contract 3	Contract 5
	The recharging wells should be selected at places where the groundwater quality will not be affected by the recharge operation as indicated in the Sect ion 2.3 of TM-DSS. The baseline groundwater quality shall be determined prior to the select ion of the recharge wells, and submit a working plan (including the laboratory analytical results showing the quality of groundwater at the proposed recharge location(s) as well as the pollutant levels of groundwater to be recharged) to EPD for agreement . Pollution levels of groundwater to be recharged shall not be higher than pollutant levels of ambient groundwater at the recharge well. Prior to recharge, any prohibited substances such as PCRs should be removed as necessary by installing the petrol interceptor.								
	nagement (Contraction Phase)	T							
S8.5.2	 Good Site Practice The following good site practices are recommended throughout the construction ion activities: nomination of an approved personnel, such as a site manager, to be responsible for the implementation of good site practices, arrangements for collect ion and effective disposal to an appropriate facility, of all wastes generated at the site; training of site personnel in site cleanliness, appropriate waste management procedures and concepts of waste reduction, reuse and recycling; provision of sufficient waste disposal points and regular collect ion for disposal; appropriate measures to minimize windblown litter and dust during transportation of waste by either covering trucks or by transporting wastes in enclosed containers; regular cleaning and maintenance programme for drainage systems, sumps and oil interceptors; 	Minimize was generation duri construction	l l	ontractor	All construction sites	V	@	V	V
S8.5.2 (6)	The contractor should submit a Waste Management Plan (WMP) as part of the Environmental Management Plan (EMP) in accordance with the <i>ETWB TC(W) No. 19/2005</i> for construction ion phase. The EMP should be submit ted to the Engineer for approval. Mitigation measures proposed in the EIA Report and the EM&A Manual should be adopted.	Minimize war generation duri construction	l l	ontractor	All construction sites	V	V	V	V
S8.5.3	 Waste Reduction Measures Waste reduction is best achieved at the planning and design phase, as well as by ensuring the implementation of good site practices. The following recommendations are proposed to achieve reduction: segregate and store different types of waste in different containers, skip or stockpiles to enhance reuse or recycling o materials and their proper disposal; proper storage and site practices to minimize the potential for damage and contamination of construction ion materials; 	Reduce was generation	ste Co	ontractor	All construction sites where practicable	V	V	V	V



EM&A Ref.	Recommended Mitigation Measures	Objectives of the Recommended Measures & Main	Who to implement the	Location of the		Implemen	tation Status	
Act.		Concern to Address	measures?	measure	Contract 1	Contract 2	Contract 3	Contract 5
	 plan and stock construction ion materials carefully to minimize amount of waste generated and avoid unnecessary generation of waste; sort out demolition debris and excavated materials from demolition works to recover reusable/recyclable port ions (i.e. soil, broken concrete, metal etc.); provide training to workers on the importance of appropriate waste management procedures, including waste reduction, reuse and recycling. 							
\$8.5.5	 Storage of Waste The following recommendation should be implemented to minimize the impacts: waste such as soil should be handled and stored well to ensure secure containment; stockpiling area should be provided with covers and water spraying system to prevent materials from wind-blown or being washed away; different locations should be designated to stockpile each material to enhance reuse; 	Minimize waste impacts from storage	Contractor Contractor	All construction sites	V	V	V	V
S8.5.6	Collection and Transportation of Waste The following recommendation should be implemented to minimize the impacts: remove waste in timely manner; employ the trucks with cover or enclosed containers for waste transportation; obtain relevant waste disposal permits from the appropriate authorities; and disposal of waste should be done at licensed waste disposal facilities.	Minimize waste impacts from storage	Contractor	All construction sites	V	@	V	@
\$8.5.8	Excavated and C&D Material Wherever practicable, C&D materials should be segregated from other wastes to avoid contamination and ensure acceptability at public filling areas or reclamation sites. The following mitigation measures should be implemented in handling the excavated and C&D materials: • maintain temporary stockpiles and reuse excavated fill material for backfilling; • carry out on-site sorting; • make provisions in the Contract documents to allow and promote the use of recycled aggregates where appropriate; • implement a recording system for the amount of waste generated, recycled and disposed of for checking; The recommended C&D materials handling should include: • On-site sorting of C&D materials	Minimize waste impacts from excavated and C&D materials	Contractor	All construction sites	V	V	V	V
S8.5.15	 Reuse of C&D materials Use of Standard Formwork and Planning of Construction Materials purchasing Provision of wheel wash facilities Contaminated Soil	Remediate	Contractor	All	V	V	N/A	N/A



EM&A	Recommended Mitigation Measures	Objectives of the Recommended	Who to implement	Location of the		Implemen	tation Status	
Ref.		Measures & Main Concern to Address	the measures?	measure	Contract 1	Contract 2	Contract 3	Contract 5
	As a precaution, it is recommended that standard good site practice should be implemented during the construction phase to minimize any potential exposure to contaminated soils or groundwater. The details of mitigation measures to minimize the potential environmental implications arising from the handling of contaminated materials refer to Land Contamination Section.	contaminated soil		construction sites where applicable				
S8.5.17	● If chemical wastes are produced at the construction ion site, the Contractors should register with EPD as chemical waste producer. Chemical wastes should be stored in appropriate containers and collected by a licensed chemical waste Contractor. Chemical wastes (e.g. spent lubricant oil) should be recycled at an appropriate facility as far as possible, while the chemical waste that cannot be recycled should be disposed of at either the Chemical Waste Treatment Cent re, or another licensed facility, in accordance with the Waste Disposal (Chemical Waste) (General) Regulation.	Control the chemical waste and ensure proper storage, handling and disposal.	Contractor	All construction sites	V	V	V	V
S8.5.18	General Waste General refuse should be stored in enclosed bins separately from construction and chemical wastes. Recycling bins should also be placed to encourage recycling. Preferably enclosed and covered areas should be provided for general refuse collect ion and routine cleaning for these areas should also be implemented to keep areas clean. A reputable waste collector should be employed to remove general refuse on a daily basis.	Minimize production of the general refuse and avoid odour, pest and litter impacts	Contractor	All construction sites	@	V	V	@
S8.5.19	Sewage ■ The WMP should document the locations and number of portable chemical toilets depending on the number of workers, land availability, site condition and activities. ■ Regularly collect ion by licensed collectors should be arranged to minimize potential environmental impacts.	Minimize production of sewage impacts	Contractor	All construction sites	V	V	V	V
Ecology (C S. 10.7.2 to 10.7.6	Re-provision of Wooded Area for ecological function at the future Quarry Park.	Compensate for the loss of three woodland patches of a total area of about 1.13ha.	Contractor/ Detailed Design Consultant (qualified botanist / horticulturis t / Certified Arborist to supervise	Northern part of the proposed Quarry Park.	N/A	N/A	N/A	N/A



EM&A	Recommended Mitigation Measures	Objectives of the Recommended	Who to implement	Location of the	Implementation Status				
Ref.		Measures & Main Concern to Address	the measures?	measure	Contract 1	Contract 2	Contract 3	Contract 5	
			the planting).						
.10.7.10	Construction phase in situ mitigation measures to minimize impacts on hydrological condition and water quality of hillside watercourses include: Temporary sewerage and drainage will be designed and installed to collect wastewater and prevent it from entering nearby watercourses; Proper locations well away from nearby watercourses will be used for temporary storage of materials (i.e. equipment, fill materials, chemicals and fuel) and temporary stockpile of construction debris and spoil, and these will be identified before commencement of works; To prevent muddy water entering nearby watercourses, work sites close to nearby watercourses will be isolated, using such items as sandbags or silt curtains with lead edge at bot tom and properly supported props. Other protective measures will also be taken to ensure that no pollution or siltation occurs to the water gathering grounds of the works site; Stockpiling of construction materials, if necessary, will be properly covered and located away from nearby watercourses; Erection of temporary geotextile silt fences will be carried out around earth-moving works to trap any sediments and prevent them from entering watercourses; Construction debris and spoil will be covered and/or properly disposed as soon as possible to avoid being washed into nearby watercourses; Exposed soil will be covered as quickly as possible following format ion works, followed, where appropriate, by covering with biodegradable geotextile blanket for erosion control purposes; Where appropriate, earth-bunding will be carried out of areas where soils have been disturbed or where vegetation has been cleared, to ensure that surface runoff will not move soils off-site; Construction ion effluent, site run-off and sewage will be probably collected and/or treated. Wastewater from any construction ion site will be minimised via the following in descending order: reuse, recycling and treatment; Proper locations for discharge out lets of wastewater treatment facilities well away from sensitive receiv	Minimize impacts on Hydrological condition and water quality of hillside watercourses.	Contractor	All construction sites	V	N/A	V	N/A	

Environmental Team for Development of Anderson Road Quarry Site – Site Formation and Associated Infrastructure Works Monthly Environmental Monitoring & Audit Report (October 2021)



EM&A Ref.	Recommended Mitigation Measures	Objectives of the Recommended Measures & Main	Who to implement	Location of the	Implementation Status				
Kei.	G C C C C C C C C C C C C C C C C C C C	Concern to Address	the measures?	measure	Contract 1	Contract 2	Contract 3	Contract 5	
S.10.7.11	Implement an emergency contingency plan during the construction phase and the plan will include, but not be limited to, the following: Potential emergency situations; Chemicals or hazardous materials used on-site (and their location); Emergency response team; Emergency response procedures; List of emergency telephone hot lines; Locations and types of emergency response equipment, and Training plan and testing for effectiveness.	Minimize impacts on Hydrological condition and water quality of hillside watercourses.	Contractor	All construction sites	N/A	N/A	N/A	N/A	
Landscape	and visual (Contraction Phase)								
S11.14.23 , Table 11.9, CM1 [4]	All existing trees to be retained shall be carefully protected during construction.	Avoid disturbance and protection of the existing trees	Detailed Design Consultant /	The whole project area where applicable	V	V	V	@	
S11.14.23 , Table 11.9, CM2 [3]	Tree Transplantation - Should removal of trees be unavoidable due to construction impacts, trees will be transplanted or felled. Detailed transplanting proposal will be submit ted to relevant government departments for approval in accordance with LAO GN No. 7/2007 , <i>ETWB TCW No. 29/2004</i> and <i>10/2013</i> . Final locations of transplanted trees shall be agreed prior to commencement of the work.	Minimize landscape impact and retention of landscape resources	Detailed Design Consultant /	Onsite where possible. Otherwise consider offsite locations	*	N/A	V	V	
S11.14.23 , Table 11.9, CM3 [4]	Control of operation night -time glare with well-planned lighting operation system to minimize potential glare impact to adjacent VSRs	Minimize glare impact to adjacent VSRs	Contractor/ CEDD	The whole project area where applicable	V	V	V	N/A	
S11.14.23 , Table 11.9, CM [4]	Erection of decorative screen hoarding.	Minimize visual impact	Contractor/ CEDD	The whole project area where applicable	N/A	N/A	N/A	N/A	
S11.14.23 , Table 11.9, CM5 [2]	Minimise disturbance and limitation of run-off – temporary structures and construction works should be planned with care to minimize disturbance to adjacent landscape, vegetation, natural stream habitats.	Minimize visual impact	Contractor/ CEDD	The whole project area where applicable	V	V	V	N/A	

Legend: V = implemented; x = not implemented; @ = partially implemented; * = pending to be implemented; N/A = not applicable

Environmental Team for Development of Anderson Road Quarry Site – Site Formation and **Associated Infrastructure Works**



Monthly Environmental Monitoring & Audit Report (October 2021)

Appendix M

Complaint Log

Environmental Team for Development of Anderson Road Quarry Site – Site Formation and **Associated Infrastructure Works**



Monthly Environmental Monitoring & Audit Report (October 2021)

Cumulative Complaint and Summons/ prosecution Appendix M1

Reporting Month	Number of Complaints in Reporting Month	Number of Summons/ Prosecution in Reporting Month
March 2017	1	0
April 2017	0	0
May 2017	0	0
June 2017	2	0
July 2017	3	0
August 2017	3	0
September 2017	4	0
October 2017	2	0
November 2017	3	0
December 2017	3	0
January 2018	1	0
February 2018	4	0
March 2018	0	0
April 2018	2	0
May 2018	1	0
June 2018	1	0
July 2018	0	0
August 2018	1	0
September 2018	1	0
October 2018	1	0
November 2018	3	0
December 2018	2	0
January 2019	2	0
February 2019	3	0
March 2019	1	0
April 2019	0	0
May 2019	0	0
June 2019	1	0
July 2019	1	0
August 2019	1	0
September 2019	0	0
October 2019	1	0
November 2019	4	0
December 2019	0	0
January 2020	0	0
February 2020	0	0
March 2020	4	0
April 2020	1	0
May 2020	1	0
June 2020	1	0
July 2020	0	0
August 2020	0	0
September 2020	0	0
October 2020	0	0
November 2020	1	0
December 2020	2	0
January 2021	1	0
February 2021	0	0
March 2021	2	0

Environmental Team for Development of Anderson Road Quarry Site – Site Formation and Associated Infrastructure Works **Associated Infrastructure Works**



Monthly Environmental Monitoring & Audit Report (October 2021)

April 2021	1	0
May 2021	0	0
June 2021	1	0
July 2021	1	0
August 2021	0	0
September 2021	2	0
October 2021	0	0
Overall Total	70	0

CEDD Contract No. NTE/07/2016 Environmental Team for Development of Anderson Road Quarry Site – Site Formation and Associated Infrastructure Works Monthly Environmental Monitoring & Audit Report October 2021)



Appendix M2 Complaint Log

1	23-Mar- 17	8-Jun- 17	On Tat Estate	On Tat	tructi	SPRO hotline	NA	A resident living in On Tat House reported that some night works with noise and flashing caused nuisance to nearby resident after 11:00 pm on 23 March 2017.	According the incident report conducted by the CWSTVJV, demobilization of crawler crane was undertaken on 23 March 2017 11pm and it is TD requirement to carry out demobilization of heavy machine at nighttime. It is considered this complaint was a single incident and would not be happened again in future.	-	TCS00864/ 16/300/F00 87
2	28-Jul-1 7	28-Jul- 17	38/F of Yin Tat House (賢達 樓), On Tat Estate	Reside nt of On Tat Estate	tructi on	SPRO hotline	NA	Mr. Hsu received a complaint from a resident living in the flat on 38/F of Yin Tat House (賢達樓), On Tat Estate. The resident complained about the noise level of our works during daytime.	Noise monitoring by Contractor was conducted in Yin Tat House, On Tat Estate, at around 2 pm on 28-Jul-2017. Another noise monitoring was carried out by ET (AUES) and representatives of AECOM and JV in the presence of the complainant in her flat at 10 am on 1-Aug-2017 and was witnessed by Mr. Hsu. No exceedance of noise was recorded. The complainant was satisfied about the monitoring results.	IEC on 9 Aug 2017	TCS00864/ 16/300/F00 60
3	29-Aug- 17		Shing Tat House 24/F	Reside nt of On Tat Estate	tructi on	SPRO hotline	NA	Mr. Hsu Yau Wai (Tel no.9519 5663) reported that he received complaint from a resident (Ms Cheng) living at Shing Tat House 24/F Room 22 about the noise generated from our site this week. The noise heard was mainly rock breaking noise from our site.	Noise monitoring was carried out by ET (AUES) and representatives of AECOM and JV in the presence of the complainant in her flat at 3pm on 30-Aug-2017. No exceedance of noise was recorded. The complainant was satisfied about the monitoring results.		TCS00864/ 16/300/F00 81
4	21-Jun- 17		Tat Yan House, Po Tat Estate	nt of Po Tat	tructi	EPD	EPD (ref.N0 8/RE/0 00193 73-17)	day time construciton noise of breakers (8am to 6pm)	Since these two complaints were forwarded by CEDD to ET on 31 August 2017 which way after the complaint dates. Investigation would be conducted based on the site	no comment by IEC on 3 Nov 2017	TCS00864/ 16/300/F00 93



5	22-Jun- 17	29-Au g-17	Tat Yan House, Po Tat Estate		Cons	EPD	(ref. N08/R	Day time construction noise of breakers (8AM to 6PM). Requested to delay the operating hour of breakers to 10AM or 11AM	information by the Contractor of Contract 1 - NE/2016/01 (CWSTVJV) as well as the observation during weekly site inspection carried out ET during June 2017. In our investigation, CWSTVJV has implemented noise mitigation measures to reduce the noise impact to the nearby resident and the working hour 08:00 to 18:00 did not breach any legal requirement. To eliminate the inconvenience caused to the nearby resident CWSTVJV was advised to further enhance the noise mitigation measures as appropriately.		TCS00864/ 16/300/F00 93
6	15-Jul-1 7	29-Au g-17	Tat Yi House, Po Tat Estate	Reside nt of Po Tat Estate	tructi	EPD	EPD (ref.N0 8/RE/0 00224 79-17)	Construction noise	CWSTVJV has implemented noise mitigation measures to reduce the noise impact to the nearby resident and the working hour 08:00 to 18:00 did not breach any legal requirement. To eliminate the inconvenience caused to the nearby resident, CWSTVJV was advised to further enhance the noise mitigation measures as appropriately.	IEC on 3 Nov	TCS00864/ 16/300/F00 94
7	28-Jul-1 7	29-Au g-17	Anderso n Road	unkno wn	Dust	EPD	EPD (ref.N0 8/RE/0 00239 86-17)	Poor control on dust emission at Anderson Road Construction Site	CWSTVJV has implemented dust mitigation measures to eliminate the inconvenience caused to the nearby resident and status of the implementation of dust mitigation measures was considered effective based on the site observation.	no comment by IEC on 15 Nov 2017	



8	2-Aug-1 7	29-Au g-17	House,	Reside nt of On Tat Estate	tructi		EPD (ref.N0 8/RE/0 00245 57-17)	Day time construction noise of breakers (8AM to 6PM)		no comment by IEC on 15 Nov 2017	
9	19-Sep- 17	19-Sep	Sau Mau Ping Estate Sau Nga	Reside nt of Sau Mau Ping Estate		notline	INA	The complainant is living at Sau Mau Ping Estate Sau Nga House (秀雅樓) 38/F. He complained about the noise nuisance recently from August to September especially during night time after 12:00 am, even in Saturdays and Sundays. The noise nuisance caused a great disturbance to him. He made a request to conduct investigation about the source of the noise during night time.	activities such as excavation and	no comment by IEC on 18 Oct 2017	



10	21-Sep- 17	13-Oct -17	Estate Sau Nga House and Sau	Reside	Cons tructi on noise	EPD	8/RE/0 00310	On 21 September 2017, the same complaint further reported that the noise can be heard at both Sau Yee House and Sau Nga House even in daytime and he strongly requested the Contractor to follow up the case immediately.	results taken at both 秀雅樓 and 秀 義樓 were 63dB(A) which below the Limit Level under the EM&A Programme.		TCS00864/ 16/300/F00 88
11	27-Sep- 17	13-Oct -17	House,	Reside nt of On Tat Estate	tructi	EPD	EPD (ref.N0 8/RE/0 00294 89-17)	there were 6 to 7 breakers operating in the monring but only 1 operating in the afternoon. He requested to shift the operation of the breakers to afternoon.	According to the impact noise monitoring result obtained in September and October 2017, there		TCS00864/ 16/300/F01 06
12	3-Oct-1 7	13-Oct -17	House,	_ Tut	tructi	EPD	EPD (ref. N08/R E/0003 2407-1 7)	Day time construction noise, the complainant requested using less breaker at one time, erecting taller noise barrier to cover the equipment. In addition, the complainant would like to know the construction schedule whether there will be more breaking activities in near future	the inconvenience caused to the nearby resident, CWSTVJV should properly maintain the noise mitigation measures as appropriate.		TCS00864/ 16/300/F01 06
13	25-Oct- 17	26-Oct -17	House,	Reside nt of Po Tat Estate	Dust	EPD	NA	投訴安達臣道地盤的泥車落 泥,令他達貴樓的住所受到大塵 影響,要求跟進及回覆	Investigation revealed that CWSTVJV has implemented dust mitigation measures to eliminate the inconvenience caused to the nearby	no comment by IEC on 15 Nov 2017	



									miti	vised to enhance the dust tigation measures particularly ring dry season.		
1	4 6	5-Nov-1 7	7-Nov- 17	House,	On Tot	Nois e	EPD	NA	安達邨俊達樓居民投訴石礦場 地盤又再於早上 07:45 開始傳出 機器不停揼石的噪音(幾乎每日 在 08:00-19:00 進行工程),已持 續一年,他全家人受到滋擾。 Sind with com- proj	I-hoc noise measurement was inducted by ET at rooftop of Chun at House in the morning of 20 ovember 2017 and measurement sult was below the Limit Level der the EM&A Programme. WSTVJV has implemented noise tigation measures to reduce the ise impact to the nearby resident. Indee the works were carried out thin the non-restricted hours, it is insidered that the works under the oject did not breach the Noise ontrol Ordinance.	no comment by IEC on 30 Nov 2017	
1	ЭΙ.	13-Nov- 17	14-No v-17	House,	Mr.	light pollu tion and noise	SPRO hotline	NA	1. 智泰樓面向安達臣地盤方向,有照射燈深夜時分仍然常開,影響居民正常睡眠質素,照成一定的精神壓力。 2. 隔音布未固定,大風吹過發出極大的聲浪	r the maintenance of noise barrier, VSTVJV has immediately fixed	no comment by IEC on 24 Nov 2017	



16	1-Nov-1 7		Tat		Nois e	EPD	NA	居住於安達邨誠達樓高層的投 訴人投訴由早上八時半至下午 六時聽到揼鐵噪音。	To enhance the noise mitigation measures, CWSTVJV deployed an acoustic mat as noise barrier for the breaking work in order to reduce construction noise affecting the upper floor of On Tat Estate Since the works were carried out within the non-restricted hours, it is considered that the works under the project did not breach the Noise Control Ordinance.	no comment by IEC on 13 Dec 2017	
17	25-Aug- 17	17	Sau Yee House, Sau Mau Ping	Sau Mon	Cons tructi on Nois e	EPD	EPD (ref.N0 8/RE/0 00277 38-17)	Night time construction noise of hammering (around 12AM)		no comment by IEC on 14 Dec 2017	TCS00864/ 16/300/F01 14



18	12-Sep- 17	-17	nouse,	On Tat Estate	Cons tructi on Nois e	EPD		requirement. Since the works were carried out within the non-restricted hours, it is considered that the works under the project did not breach the Noise Control Ordinance.	no comment by IEC on 10 Jan 2018	TCS00864/ 16/300/F01 17
19	15-Dec- 17		Sau Yee House	Sau	Cons tructi on Nois e	EPD	NA	construction noise from Anderson out after 19:00 at the subject site.	no comment by IEC on 10 Jan 2018	TCS00864/ 16/300/F01 18
20	20-Dec- 17	21-Dec -17	On Tat Estate	Reside nt of On Tat Estate	Dust	EPD	NA	Resident of On Tat Estate CWSTVJV has implemented dust complained that the traffic of mitigation measures to eliminate the construction vehicles generated dust problem and arouse air resident. It is considered that the pollution to On Tat Estate. 投訴 complaint was an isolated case due to 安達臣道信和地盤水車已經壞 malfunction of water tanker and 了十多天,一直無灑水,四周 CWSTVJV has promptly rectified the	no comment by IEC on 25 Jan 2018	TCS00864/ 16/300/F01 21



2	1 2 1 1 1 1 1		Sau Yee House	Reside nt of Sau Mau Ping Estate	Cons tructi on Nois e	CE's office	NA	Thomas 先生吵醒,懷疑有人刻 Level under the EM&A Programme.	no comment by IEC on 8 Feb 2018	TCS00864/ 16/300/F01 29
2	2 11	15-Jan -18	Chun Tat House	Reside nt of Chun Tat House of On Tat Estate, 40/F	Cons tructi on Nois e	SPRO mobile	NA	rock part of works apposite to eliminate the inconvenience caused	no comment by IEC on 8 Feb 2018	TCS00864/ 16/300/F01 30



										project did not breach the Noise Control Ordinance.		
2	3 8 8	-Feb-1	2-Feb- 18	Chi Tai House of On Tai Estate	(referr	tructi	SPRO hotline	NA	"智泰對出,白天噪音過大,可否 加裝隔音板?高層受影響"	the Environmental Team has conducted an ad-hoc noise measurement for Leq(30min) at the corridor of 22/F of Chi Tai House on 2 February 2018 facing the construction site. The measurement noise result was 65dB(A) which below the Limit Level under the EM&A Programme. In our investigation, CWSTVJV has implemented noise mitigation measures to reduce the noise impact to the nearby resident. According to the impact noise monitoring result obtained in January 2018, there were no breaches of EM&A requirement.	IEC on 22 Feb	TCS00864/ 16/300/F01 37
2-	1-8	-Feb-1	2-Feb- 18	Shing Tat House of On Tat	House (referr	Cons tructi on Nois e	SPRO hotline	NΙΛ	Mr. Hsu reported that some disturbing noise was heard after 6:00 pm from the site near Shing Tat House of On Tat Estate.	AECOM has liaised with Mr. Hsu on 2 February 2018 for the complaint matter and he reported to AECOM that the noise was generated until 7:00 pm on 1 February 2018. 3. As advised by Contractor of Contract 1, breaking works at USRT area which	IEC on 28 Feb	TCS00864/ 16/300/F01 40



									such as using drilling machine to reduce noise level and speed up the rock breaking process, so that to reduce the noise intensity level and the duration of exposure.		
2	5 28-Feb- 18	28-Feb -18	Shing Tat House of On Tat Estate	Reside nt of Shing Tat House	tructi	EPD	NA	安達邨誠達樓居民,投訴人是返夜班,一年半以來長期受對出地盤日間揼石仔噪音滋擾,由於單位與地盤太近,堅持環保署跟進及回覆如何處理及減低噪音,他亦要求知道何日完工.	Breaking works at Underground Stormwater Retention Tank area which opposite to Shing Tat House was carried out from 8:00 to 18:00. The Contractor has implemented noise mitigation measures to reduce the noise impact to the nearby resident. It was advised that the rock breaking works shall tentatively be completed by end of April and it is believe that the noise impact should be minimized. Since the works were carried out within the non-restricted hours and noise monitoring noise were within acceptable level, it is considered that the works under the project did not breach the Noise Control Ordinance.	no comment by IEC on 19 Mar 2018	TCS00864/ 16/300/F01 43



26	11-Apr- 18	12-Apr -18	of On Tat	Reside nt of Him Tat House	Cons tructi on Nois e	SPRO mobile	NA	labout the completion date of the	on 7 May	ГСS00864/ 16/300/F01 60b
27	25-Apr- 18	7-May -18	Street and Hiu Ming Street	but name of	Cons tructi on Nois e	EPD	NA	This case is considered as an enquiry and no investigation is required under the I	e EM&A Progra	amme.
28	-	24-Ma y-18	Anderso n Road Quarry Site	Undisc losed	Cons tructi on Nois e	EPD	NA		on 30 July	ГСS00864/ 16/300/F01 74b



									is not a general construction work using Powered Mechanical Equipment and complaint was an isolated case due to misunderstanding of the site operation. To prevent similar incidents in future, CWSTVJV has recommended several mitigation measures.		
2	9 25-J 18			an Connectively E8 under Contract	membe r Ms.	Wast e Mana geme nt	CEDD	NA	A public complaint was referred from CEDD on 4 July 2018 regarding accumulation of dead leaves and branches found at slope (GLA-TNK 2458) near Hiu Yuk Path on 25 June 2018. The complainant requested the relevant department to clear the leaves and branch asap CW-CMGC-JV has immediately clear the dead leaves and maintain the site cleanliness. Since the construction work has not yet commenced and the dead leaves and overgrown branches were not related project works, it is considered that the complaint is not valid the project.	IEC on 24 Sep	TCS00864/ 16/300/F01 89b
3	0 22-218	Aug- 2	29-Au g-18	Hong Wah Court	Hong	tructi	Hotlin	NA	大生於 2018 年 8 月 22 日致電 1823 熱線投訴,指馬游塘區堆填 properly maintain the noise mitigation measures as appropriate, such as maintain good site practice including intermittent use of machine and plant and Sequencing operation of construction plant equipment. Since the works were carried out within the non-restricted hours, it is considered that the works under the project did not breach the Noise Control Ordinance.	no comment by IEC on 7 Sep	TCS00864/ 16/300/F01 96a



3		28-Aug- 18	31-Jul- 18	Anderso n Road Quarry Site	Undisc losed	Cons tructi on Nois e	EPD	NA	安達邨誠達樓後面地盤,2月26日晚,晚上7時後,還在落石屎,相片拍攝時間大概晚上9時半,一直至晚上十一時五十分還有工程車在地盤行駛。影響居民休息。	with valid CNP were completed at 23:00. It is considered that the complaint was not valid to the Project. Nevertheless, CWSTVJV was reminded that in case of any work activities need to be carried out during restricted hours, CWSTVJV should strictly follow the requirements specified in the valid CNP.	IEC on 10 Oct	TCS00864/ 16/300/F01 97a
3	2	6-Sep-1 8	7-Sep- 18	Tsui Yeung House	Reside nt of Tsui Yeung House	tructi on	Verbal	NA	Mr. CHENG Keung-fung complained that the contractor has conducted the noisy works such as rock excavation beyond the normal hours.	slope construction work and the slope	IEC on 22 Oct	TCS00864/ 16/300/F02 01
3	3	24-Oct- 18	25-Oct -18	E3	Kwun Tong DC membe r Ms. So Lai-ch	Cons tructi on Nois e	Whats app Messa ge	NA	KTDC member, Ms. Ann So, complaining the noise of the breaker at E3	As advised by the Contractor, the acoustic material wrapped on the breaker was worn-out on 24 October 2018 and replacement of new	IEC on 23 Nov	TCS00864/ 16/300/F02 09a



				un				works shall tentatively be completed to the road level in the middle of November 2018 and the mitigation measures will implemented continuously during slope construction work and the slope construction will be carried out within the working hours at Portion 2. It is considered the complaint was an isolate case.		
34	12-Nov- 18	13-No	Anderso n Road Quarry Site	House(referre	on	NA	Mr. Hui reported that he received complaint from a resident living in Ching Tat House about noise nuisance recently. Mr. Hui asked if project team can arrange some noise monitoring to check the noise level at the concerned flat or the same level at Ching Tat House.	be closely updated to nearby stakeholders to enhance	no comment by IEC on 12 Dec 2018	TCS00864/ 16/300/F02 22a



35	14-Nov- 18	v-18	Anderso n Road Quarry Site	Undisc	Light and Nois e		NA	凌晨 1 時,地盤仍有大光燈正射 民居和機器移動聲音,影響附近 居民睡眠及違反環保條例。	CWSTVJV immediately adjusted the angle and brightness of the lighting to minimize the nuisance to the resident nearby. In response to the complaint, CWSTVJV immediate carried out remedial action to minimize the nuisance to the public. It was considered that complaint for noise generated by machine moving was an isolated case. CWSTVJV was reminded to closely monitor the plant use and sequence of night work and do not to violate CNP conditions.	no comment by IEC on 3 Jan 2019	TCS00864/ 16/300/F02 23a
36	13-Nov- 18	14-No	Anderso n Road Quarry Site	Undisc	Nois e and dust	1823	NA	Complainant requested to postpone the starting time of construction work at project site and also to solve the problem of construction noise and dust.	and there were no whilation of the	no comment by IEC on 18 Feb 2019	TCS00864/ 16/300/F02 24



377	9-Dec-1 8	12-Dec	Anderso n Road Quarry Site	Undisc losed	Cons tructi on noise	1823	2-4927 90730 5	Tat House, On Tat Estate. The complainant requested follow up action from related department as soon as possible. Sunday was fully compliance with the CNP requirement. In response to the complaint, CWSTVJV was reminded to closely monitor the plant use and sequence of night work and do not to violate CNP conditions.	IEC on 10 Jan	TCS00864/ 16/300/F02 30a
38	19-Dec- 18	27-Dec	Anderso n Road Quarry Site	Undisc losed	Cons tructi on noise	1823	2-4948 07412 7	Joint site inspection was carried out on 3 January 2019 the status of implemented mitigation measures provided by CWSTVJV was inspected. It was observed that noise barriers near the round-about at On Sau Road were not enough, and construction noise generated from the project site was affecting the resident at Ming Tai House, On Tai Estate. The complainant requested follow up actions from related department as soon as possible. Joint site inspection was carried out on 3 January 2019 the status of implemented mitigation measures provided by CWSTVJV was inspected. It was observed that noise mitigation measures including temporary noise barrier, acoustic materials are implemented on site. However, CWSTVJV was advised to extend the coverage of noise barrier as far as practicable and fully enclose the concerned works area which has been completed on 15 January 2019. Since the works were carried out within the non-restricted hours, it is considered that the works under the project did not breach the Noise Control Ordinance.	IEC on 31 Jan	TCS00864/ 16/300/F02 37a
39	24-Jan- 19	29-Jan -19	Anderso n Road Quarry Site	Undisc losed	waste water		NA	DSD has referred a case to CEDD In our investigation, the concerned on 24 January 2019 regarding catchpit and U-channel mainly suspended illegal discharge of received the runoff from Po Lam cementitious slurry from Road as well as the discharge from	IEC on 29 Mar	TCS00864/ 16/300/F02 48a



										by rainstorm as well as routine discharge from construction site. As remedial action, CWSTVJV immediately clean the affected area where accessible. Nevertheless, in order to protection the watercourse at downstream of the construction site, CWSTVJV has some enhancement measures.		
2	1() [30-Jan- 19	30-Jan	Anderso n Road Quarry Site	Undisc losed		SPRO hotline	NA	A public complaint was received by SPRO hotline on 30 January 2019 regarding the construction noise near Ma Yau Tong Village and requested to add noise barrier as soon as possible.	In our investigation, CWSTVJV had provided the noise mitigation measures to minimize the noise impact to the resident nearby. The impact monitoring result obtained at Ma Yau Tong Village revealed that the construction noise were within	IEC on 15 Mar	TCS00864/ 16/300/F02 49a
2		15-Feb- 19	-19	Anderso n Road Quarry Site	Undisc losed	noise		2-4948 07412 7	complainant requested for the details of works and the completion date, the complainant also requested CEDD to use other construction methods in order to	CWSTVJV has proposed alterative quiet work method to alleviate the noise impact to the public. They will schedule the noisy activities to be carried out after 10am as far as practicable to minimize the impact to resident nearby, given that not affecting the site progress. Moreover, the coverage of acoustic	IEC on 29 Mar	TCS00864/ 16/300/F02 51a



42	21-Feb- 19	25-Feb	Anderso n Road Quarry Site	Undisc losed	noise	EPD	NA	The resident from Sau Hong House complained that the noise from the Anderson Road Quarry construction site has gotten worse. In addition, sometimes even after midnight there are noise coming from the site. With the echo produces from the environment, this is not helping at all. Really a big disturbance to the residence in the area. The complainant suspecting the sound proof measure has lessen as time goes. Follow action is requested.	to the nearby resident. However, to eliminate the inconvenience caused to the nearby resident, CWSTVJV should properly maintain the noise mitigation measures as appropriate, such as maintain good site practices such as intermittent use of machine and plant and Sequencing operation of construction plant equipment	no comment by IEC on 28 Mar 2019	TCS00864/ 16/300/F02 50
43	21-Feb- 19	26-Feb	Anderso n Road Quarry Site	Undisc losed	noise	receive d by DEVB and referre d to CEDD	NA	A public complaint was received by DEVB and referred to CEDD on 25 February 2019 regarding on the noise generated from the construction works of the Anderson Road Quarry Site affecting a local resident residing at the Anderson Road Squatter Area		no comment by IEC on 29 Mar 2019	TCS00864/ 16/300/F02 52a



44	1-Mar-1 9	26-Feb -19	u ontract	Undisc losed	noise	CEDD	NA	Cili Yeling Holice(学科科) abouttranid rechange from (HIII) and the	no comment by IEC on 6 May 2019	TCS00864/ 16/300/F02 64
45	16-Jun- 19	18-Jun -19	Anderso n Road Quarry Site	Undisc losed	noise	EPD	NA	II / Ilina /IIIU ragarding thal	no comment by IEC on 21 August 2019	TCS00864/ 16/300/F03 01a



46	12-Jul-1 9	15-Jul- n 19 Q		Undisc losed	dust	EPD	NA	Tat Estate and On Tat Estate due to the dust emission at Anderson Road Quarry site. Hong Kong and the dust impact was considered not significant in addition to the dust mitigation measures implemented provided by the Contractor. Nevertheless, the ET will closely monitor the environmental performance and dust mitigation measures in subsequent site inspection. The IR is under reviewed by IEC.	IEC on 12 August	TCS00864/ 16/300/F02 92b
47	6-Aug-1 9	An Po 2 (S 14-Au of g-19 M St op of Yo	Slope f Hiu ling treet	翠屏 (北)邨 物業 服務 處	Nois e	1823	NA	1	IEC on 16 Sep	TCS00864/ 16/300/F03 10a



48	15-Oct- 19	18-Oct -19	Portion 6 (Tseung Kwan O Tunnel Bus-Bus Intercha nge Pedestri an Connecti vity Facilitie s E12)	Mr. Ng	Nois e	1823	NA	Connectivity Facilities E12. The complainant expressed that the construction noise was generated from breaking work at 8:20 am without noise mitigation measure, which causing nuisance to the nearby residents. In our investigation, Kwan On has implemented noise mitigation measures to reduce the noise impact	no comment by IEC on 13 Nov 2019	TCS00864/ 16/300/F03 26a
49	5-Nov-1 9	11-No v-19	construc	NA	Nois e	EPD	NA	generated from breaking work of nuisance to the public. As the	no comment by IEC on 27 Dec 2019	TCS00864/ 16/300/F03 32a



50	7-Nov-1 9	11-No v-19		Mr. Cheng	Nois e	EPD	NA	寶達邨居民鄭先生,表示將軍澳 隧道出口工程,日間噪音嚴重, 8:30-17:00,幾部幾同時開動,而 且無防音欄,之前是有,現要求 環保署向對方反映改善	nuisance to the public. As the	no comment by IEC on 27 Dec 2019	TCS00864/ 16/300/F03 33a
51	10-Nov- 19	12-No v-19	Underpa ss	Undisc losed	Nois e	EPD	NA	遮擋,聲音直向 4 至 22 號村屋,將來通車,相信噪音不只 8-6,現懇請環保署為本村居民正式評估,並向政府提出村民困擾,考慮盡快設置隔音屏。 On 11 November 2019 寶琳路近馬游塘村開掘隧道的工程地盤每日 8am-6pm 發出噪音,欠缺遮擋,聲音影響馬游塘村,22 號村屋。系效政府部門	mitigation measures, there were no	no comment by IEC on 30 Dec 2019	TCS00864/ 16/300/F03 37



52	11-Nov- 19	20-No v-19	Ancillar y Facilitie s Building	Wong (reside nt of Yung Tai House	Nois e	1823	ref. 2-5976 30318 3	noise nuisance near On Sau Road and On Yan Street. He suggested to speed up the noise making works by intensely concentrate the excavation works during day time. No intermittence is suggested in order to speed up the works and to avoid waste of manpower.	no comment by IEC on 27 Dec 2019	TCS00864/ 16/300/F03 38a
53	5-Mar-2 0	6-Mar- 20	Tunnel work of Anderso n Road Quarry Site (the Underpa ss)	nt of On Tat		EPD	NA	Immadiataly installed a layer of	no comment by IEC on 1 Apr 2020	TCS00864/ 16/300/F03 57a



54	4-Mar-2 0	r-20			Nois e	1823	ref. 3-6283 23717 1	public complaint was received by 1823 on 4 March 2020 regarding the construction noise. The complainant mentioned that there were two construction sites near Hiu Ming Street Playground generated construction noise continuously during 9AM to 5PM on weekdays. that the complaint is likely related to another construction site located near Hiu Ming Street Playground and not caused by the works under the Project. Since the works were conducted within approved normal hours with implementation of noise mitigation measures, there were no violation of legislative requirement.	no comment by IEC on 15 Apr 2020	TCS00864/ 16/300/F03 59a
55	23-Mar- 20		Near Lin Tak Road (E11)	Undisc		Decises	NA	OVATION OF WASTAWATAT OUT OF THA	no comment by IEC on 15 Apr 2020	TCS00864/ 16/300/F03 60a



566	17-Mar- 20	19-Ma r-20	Anderso n Road Quarry	Reside nt of Yan Tat House	Nois e	Project hotline	NA	was received by hotline on 17 residents. 5. Since the works were	no comment by IEC on 11 May 2020	TCS00864/ 16/300/F03 61a
57	1-Apr-2 0	20-Apr		Undisc losed	Nois e	1823	NA	雷郵回覆工程長的原因及有沒 nuisance to the public. It is concluded	2020	TCS00864/ 16/300/F03 66a



							construction site in Hui Ming Street. The complainant concerned about the slow progress and implementation of noise mitigation measures to alleviate the noise impact arising from the construction work.		
58	11-May -20	12-Ma Aı	ork rea ortion	Undisc losed	Nois e	Project hotline	from rock breaking work from a noise mitigation measures in place.	no comment by IEC on 28 May	TCS00864/ 16/300/F03 70a



59	18-Jun- 20	23-Jun -20	lliarry	Undisc losed	Nois e	EPD	NA	A public complaint was received by EPD on 18 June 2020 regarding the noise generated from rock breaking by machinery before 7pm from construction site near Hau Tat House. The complainant understood that the Contractor could carry out construction works, other than percussive piling, before 7pm under the CNP and hoped that the Contractor could arrange the noisy construction works to be carried out within the Contractor could arrange the noisy construction site is close to the construction works to be carried out within the Contractor could arrange the noisy construction site is close to the construction works to be carried out within the Contractor could arrange the noisy construction site is close to the residential area, the Contractor was reminded to implement the mitigation measures as far as practicable as recommended in the EM&A Programme Anderson Road Quarry Site, System B.	no comment by IEC on 17 July 2020	TCS00864/ 16/300/F03 91a
59 #	23-Jul-2 0		Anderso n Road Quarry Site near On Tat Estate		Nois e	EPD	NA	In our investigation, CWSTVJV had restricted the use of PME before 7am. There was no construction work and use of PME during the restricted hours. Since the works were conducted within approved normal hours with implementation of noise mitigation measures, there were no violation of legislative requirement. Nevertheless, as the construction site is close to the residential area, CWSTVJV was reminded to implement the mitigation measures as far as practicable as recommended in the EM&A Programme	no comment by IEC on 25 August 2020	TCS00864/ 16/300/F04 01



60	14-Nov- 20		_	Undisc losed	Nois e	1823	NA	by 1823 on 14 November 2020 regarding the construction noise. The complainant mentioned that there was piling works at Hiu Ming Street Playground, generating huge noise during 9AM to 10AM on 14 November 2020. He/she requested relevant	were conducted within approved normal hours with implementation of noise mitigation measures, there were no violation of legislative requirement	no comment by IEC on 4 January 2021	TCS00864/ 16/300/F04 24
61	4-Dec-2 0	7-Dec-		Undisc losed	Dust	EPD	NA	regarding the dust impact. The complainant mentioned that the construction site opposite to On Tai Estate had dust emission problem due to lack of water spraying. He/she requested	resident. In view of the potential	no comment by IEC on 4 January 2021	TCS00864/ 16/300/F04 34
62	3-Dec-2 0	7-Dec- 20	l V illage	Undisc		1823 & EPD	3-6574 14101 7	November 2020 regarding the construction dust and noise impact arising from the project. There were acoustic mats erected on the slope of East Portal, however, the complainant enquired about effectiveness of the noise barriers with dozens of 15 cm "X"-shaped cuts. Moreover, there was lack of water sprinkling on the site and fugitive dust was blowing to the		no comment by IEC on 4 January 2021	TCS00864/ 16/300/F04 35



63	7-Jan-2 1	7-Jan- 21	System B	Reside nt of Yan Tat House		Project hotline	NA	A public complaint was referred by district Councillor Mr. HSU Yau-wai and received by project hotline on 7 January 2021 regarding the construction noise. The complainant mentioned that the construction site next to SKH St. John's Tsang Shiu Tim Primary School generated noise problem and she requested relevant department to follow up.	not breach the Noise Control	IEC on 19 July	TCS00864/ 16/300/F04 41
64	18-Mar- 21		Anderso n Road Quarry Site (betwee n On Tat Estate and On Tai Estate)		Nois e	1823 & EPD	NA	18 March 2021 regarding the construction noise generated from construction works at Anderson Road Quarry Site between On Tat Estate and On Tai Estate. The complainant expressed that construction works of the site started from 6:45am everyday which causing noise disturbance to the nearby resident and he/ she	Ordinance. Nevertheless, as the	IEC on 1 April	TCS00864/ 16/300/F04 54
65	1-Apr-2 1	1-Apr- 21	Construction site near SKH St. John's Tsang Shiu Tim Primary	Undisc	Nois e	EPD	NA	A complaint was received by EPD and referred to CEDD on 1 April 2021 regarding the construction noise. The complainant mentioned that piling work was conducted at construction site near SKH St. John's Tsang Shiu Tim Primary School in recent week	works were carried out within the	IEC on 19 July	TCS00864/ 16/300/F04 58a



				School (System B under Contract 3)				Moreover, there were no noise mitigation measures provided in the construction site	Contractor has adopted noise mitigation measures to minimise noise impact to the public. Since the construction site is close to the residential area, the Contractor was reminded to implement the mitigation measures as far as practicable as recommended in the EM&A Programme		
6	6	28-Mar- 21	30-Ma r-21	Quarry Site (betwee n On Tat Estate and On	House of On	Nois e	K13/R E/0000 7086-2	A public complaint was received by EPD on 28 March 2021 regarding the construction noise generated from construction works at Anderson Road Quarry Site until 9pm on Monday to Saturday. Moreover, the complaint concerned about the construction noise heard on 28 March 2021 which was a Sunday.		no comment by IEC on 22 April 2021	TCS00864/ 16/300/F04 59
6	7	11-Jun- 21	11-Jun -21	Anderso n Road Quarry Site	Reside nt of Chi Tat House, On Tai Estate	Nois e	EPD Ref.: 13208- 21	A public complaint was received by EPD on 11 June 2021 and complained about noise nuisance from multiple construction sites on Anderson Road Quarry Site. The complainant stated that there were noise nuisances from different construction sites from 0800 am to 1800 pm from Monday to Saturday without adequate noise mitigation measures. On 17 June 2021, the complainant added that the noise was generated from rock breaking works in front of Chi Tai House (not from the housing sites near	6. In our investigation, CWSTVJV had implemented the noise mitigation measures to reduce to noise impact to the public. In response to the complaint, CWSTVJV had immediately installed a layer of acoustic barrier at boundary of	no comment by IEC on 19 July 2021	TCS00864/ 16/300/F04 78a



								the Tai Sheung Tok slope) and no mitigation measure was implemented for the rock breaking works.			
68	20&21/J une/21	23-Jul- 21	Anderso n Road Quarry Site	DSD	Wate r Quali ty	EDD	EPD Ref.: 13208- 21	EPD received complaints from DSD on 20 and 21 July 2021 concerning about discharge of muddy water as found on Po Lam Road and at the drainage facility near Tin Hau temple.	In our investigation, CWSTVJV had implemented the water quality mitigation measures to minimise the impact arising from the construction site. In view of the site condition and inclement weather condition on the complaint days, it is considered that the complaints raised by DSD were unlikely due to the C1 Project. Nevertheless, CWSTVJV was advised to closely monitor the discharge quality to avoid non-compliance of water quality happened in the construction site. Moreover, to cope with the adverse weather condition in wet season, CWSTVJV should regularly review the drainage plan as needed.	IEC on 6 August	TCS00864/ 16/300/F04 85b
69	14&16/ Sep/21	15-Sep - 21	Anderso n Road Quarry Site	DSD	Wate r Quali ty	EPD	NA	EPD received complaints from DSD on 14 Sep 2021 and 16 Sep 2021 concerning about discharge of muddy water as found at the catchpit SCH4003250 near Po Lam Road and catchpit SSH4001400 near Po Tat Tin Hau Temple.	In our investigation, CWSTVJV had implemented the water quality mitigation measures to minimise the impact arising from the construction site. However, there were incidents of seepage of silty water at Q2 and Q3 and rectified actions were undertaken immediately. Having investigated, the incidents were considered very short term and would not generate large amount of muddy water. In view of the inclement weather condition and there were other major sources, it is considered that the complaints raised by DSD were not fully contributed byC1 Project.		



							Nevertheless, CWSTVJV was advised to closely monitor the discharge quality to avoid non-compliance of water quality happened in the construction site. Moreover, to cope with the adverse weather condition in wet season, CWSTVJV should regularly review the drainage plan as needed.		
70	23/Sep/ 21	29-Sep -21	Anderso n Road Quarry Site	CEDD & EPD	CEDD &EPD	A public complaint was referred by 1823 to both CEDD and EPD on 23 September2021. The complainant stated that the construction works at Anderson Road Quarry Site started before 7am, which generated construction noise and affecting the upper floor resident of On Tat Estate. EPD have contacted the complainant and clarify that the concerned about construction dust and daytime construction noise after 7am.	the noise complaint was unlikely to be related to the works under the Project. Nevertheless, CWSTVJV was reminded to	No comment by IEC on 15 November 2021	



Appendix N

Implementation Status for Water Quality Mitigation Measures

Water Quality Mitigation Measure



Paving for exposed slope to reduce dust dispersion & mitigate the silty runoff generation at Q1.



Impermeable cover for slope at System A.



Q1. Wastewater treatment facility 30 cu.m Sedimentation Tank + AquaSed of 15 cu.m per hour + WETSEP



Q4. Wastewater treatment facility Temporary Water Reservoir 150 cu.m + AquaSed of 60 cu.m per hour



Q6: Wastewater treatment facility 24 cu. m.



Q7. Wastewater treatment facility 30 cu.m Sedimentation Tank + AquaSed of 60 cu.m per hour



Q9. Two nos. of 30 cu.m Sedimentation Tank + AquaSed of 60 cu.m per hour